## AUDIT RULES ERROR & WARNING CODES

# TAB G

## **DEALERSHIP FINANCIAL STATEMENT**

## AUDIT RULES ERROR & WARNING CODES

**FOR** 

FORD DIVISION
LINCOLN DIVISION
FORD OF CANADA
FORD OF MEXICO

**PRCCA** 

2025
EDITION

THE INFORMATION CONTAINED WITHIN THIS GUIDE IS FOR USE BY DEALERSHIPS UTILIZING ELECTRONIC SUBMISSION SOFTWARE FOR FINANCIAL STATEMENT REPORTING

(EFFECTIVE WITH JANUARY, 2025 DATA)

**BUSINESS MANAGEMENT DEPARTMENT** 

#### **Changes Page 1**

#### New:

\*These Audit Rules are for Ford of Canada dealerships only. Ford of Canada would like these to be warnings and not statement stoppers

B56 W 1 Used Car FBA GOLD/FBA EV/LINCOLN CPO (Franchise Only) Buckets 110 & 301 has an invaild value.

Buckets 110 & 301 not equal to Zero. FORD OF CANADA DEALERS CANNOT USE

B57 W 1 Used SUV/TRUCK FBA GOLD/FBA EV/LINCOLN CPO (Franchise Only) Buckets 111 & 302 has an invalid value.

Buckets 110 & 302 not equal to Zero. FORD OF CANADA DEALERS CANNOT USE

B51 W 1 FBA GOLD/FBA EV/LINCOLN CPO VEHICLES (FRANCISE ONLY) NOTES PAYABLE BUCKET 401 HAS AN INVAILD VALUE.
BUCKET 401 IS NOT EQUAL TO ZERO. FORD OF CANADA DEALERS CANNOT USE

	2025			FO	RD MO	TOR C	COMPAN	NY DE	ALE	R FIN	IANCIAL ST	ATEMENT			2025					
P&A	CODE 0129		G14				DE	ALER						REC'D 013	31					
<u> </u>	IOD OF		G10					ADDRESS								SALES CODE				
-	ITH ENDED							TY STATI	F ZIP CO	DDE				0132		_				
W.G.		ASSETS					0.			SHEE	Т		LIABILITIES							
1	CASH ON H	AND IN BANK					Х		_	<u> </u>	Ī	NEW VEHICLES & I		Х	0201	J51				
2	· -	EY MARKET/DEPO	SIT				X	000			P	USED VEHICLES - I			0202	J52	B42			
3	FINANCE CONT		NEW				X	0000			N A	FBA GOLD/FBA		O VEHICLES	0401	J57	B44			
4	I INANCE CON	INACIO	USED				X	0004		_	O Y T A	FBA BLUE VEHICLE		O VEITIOLEO	0203	J53	B43			
-	MADIZETADLE	SECUDITIES.	USED				X	000		_	EВ				0204	J54	543			
5	MARKETABLE S				0050	B75	B01	0000		_	S L E	RECREATION VEHI			0205	J55				
6	NOTES RECEIV		NON HOV	<del></del>	0051			<b>₹</b> > 0007	300	_	-	OTHER - SHORT TE			0206					
7	Discounted No	otes Receivable (	<del></del>	A	D 0052	G21			0	,		LONG TERM - CURI			0000	J56				
- 8			VEHICLE	S	U 0052	B76	B02 X	0009	JUO	_		CREDIT (LINE OF CREDIT	LIMIT)	0208 <b>X</b>	0210	J59				
9	ACCOUNT	S RECEIVABLE	PARTS SERVICE BO	DY	0054	B77	B03	0010	709	_	ACCOUNTS PAYAE				0403	J60				
10			OTHER				B04	001	310	_		BLE - CUSTOMER SA	LES TAX		0211	J97				
11	FI		INCOME TAX	REFUND				001	J16		INCOME TAXES	T			0040	J61				
12	O W&P CLAIM	S							J11		CUSTOMER	DEPOSITS		Х		J62				
13	R VEHICLE HO	DLDBACK					Х	0012	J12		ļ	ACCOMMODATIONS-SV	C CONTRACTS/REP F	REFUND X		J63				
14	INCENTIVES	3						0013	J 13		1	TAXES			0214	J64				
15	R Lincoln Support	0063 <b>B27</b>	Ford Support 00	64 <b>B28</b>	CSR (FoC)	0065	329	0014	4			PAYROLL & BONUS	SES		0215	J65				
16	C JOBBER INC	CENTIVES/ESP/FLO	OR PLAN ASSIS	TANCE/OTI	HER			001	<sup>7</sup> J17		ACCRUED	PROFIT SHARING (	NON US)		0216	J66	G23			
17	FINANCE RECE	IVABLE CURRENT						0019	<sup>9</sup> J19		1	OTHER			0217	J67				
18	ALLOWANCE -	DOUBTFUL RECEI	/ABLE					( 0020	<sup>0</sup> J20	)	1	DEFERRED INTEREST I	NCOME (CURR PORT	ION - NON US)	0218	J68	G24			
19	CARS	0080 FORD	0081 LINC	B05	0082	OTHER	Х	002	<sup>1</sup> J21	B20	TOTAL CURRENT	LIABILITIES	,	,	0219	B35				
20	N SUV	0310 FORD	0311 LINC		0312	OTHER	Х	031		_	NEW 0220		HICLE EQUIT	YUSED	0221		_			
-	E	0083	0084 LINC		0085		X	002			NET CASH		X	OOLD						
21	W TRUCKS	0086 FORD	0087		0088	OTHER	X	002	2	_			<del>^ </del>			NET				
22	DEMO	FORD 0089	LINC		0090	OTHER	^	0024	J23	_	AVERAGE MONTH				· '	CASH				
23	NON CERTIFIED	CARS	DU0	60	0092	B09		002	J24		NET CASH OVER (	<del></del>			0225					
24	u .	SUV/TRUCKS	10		0002	B11		030	JZS	_		MORTGAGES PAYA	ABLE		0226	J75				
25	S FBA GOLD/FBA EV/LINCOLN	CARS	DIO				B56		J14	B58			OFFICERS & OW	/NERS		J76				
26	D CPO	SUV/TRUCKS 01	פום				B57	030	J15	B59	LONG TERM	NOTES	FORD		0227	J77				
27	FBA BLUE	CARS 009	BIZ	60	0095	B13		0026	J26	B25	LIABILITIES	NOTES PAYABLE	OTHER		0228	J78				
28	VEHICLES	SUV/TRUCKS 009	B14	DAYS	0096	B15		002	<sup>7</sup> J27	B26			LEASED VEHICL	.ES	0229	J79				
29	PARTS INV	0097 FOMOCO		0098 NON	FOMOCO			0028	<sup>8</sup> J28	B49			RENTAL VEHICL	.ES	0230	J80				
30	ALLOWANCE -	PARTS INVENTOR	Y ADJUSTMENT					( 0029	<sup>9</sup> J29	)	ESTIMATED LIABIL	ITY-REPOSSESSION	PURCHASE LOS	S	0231	J81				
31	OTHER INVENT	ORIES 00:	99 MEMO: WORK IN PR	OCESS				0030	<sup>0</sup> J30		OTHER LIABILITIES	0232	J82							
32	LIFO INVENTOR	RY NEW	'0100	USE	D '0101			( 003	<sup>1</sup> J31	)	TOTAL LIABILITIES	0233	B37	7						
33	RESER	VE PARTS	i					( 003	<sup>2</sup> J32	)							ГН			
34	PREPAID EXPE	NSES						003	<sup>3</sup> J33			CAPITAL STOCK								
35	TOTAL CURRE	NT ASSETS						0034	<sup>4</sup> B3	1	1	VALUE	0236	J86						
36	LEASED VEHICLES NET		R '0102		SUV/TRUCK	'0103		003	<sup>5</sup> J35		CORPORATION	0235								
<u> </u>	RENTAL VEHIC							0036				0237								
		ROVEMENTS NET						003			TREASURY STOCK  FIXED ASSET REVALUATION (NON US)					J88	G27			
39		BUILDINGS	COST					003		_	SUB S	DIVIDENDS DECLA		,	( 0239	J89	)			
40	1		DEPRECIA	ATION				( 0039			PARTNERS' OR	<del>'                                    </del>			0240	J90				
41	_	QUIPMENT	COST					0040			PROPRIETOR'S				( 0241	J91	1			
42			DEPRECIA	MOITA				( 004		١	NET INVESTMENT	- NOW!	_		0242	B39				
43		ASEHOLDS	COST	ON				0042				ER INCOME TAX - YT	n		0243					
44	"	AULITULUU		=D				( 004:				LINGUIVE TAX - YT			0244		-			
_	EINIANCE DECE	IIVARI ES DECEDO	AMORTIZE ED NET	_U				0044			NET WORTH	S & NET WORTH			0245	B40	B41			
-		OFFICER & FMRI						004	J44	_	TOTAL LIABILITIES					D40	D# I			
-		- OFFICER & EMPL	UTEE5					0046	J45	_	RETURN ON INVES									
-		LIFE INSURANCE						004	J40		WORKING CA	FITAL								
48	OTHER ASSETS							004	347		ACTUAL									
$\vdash$	TOTAL ASSETS							L	В34	B41	RECOMMENDED M				-					
50	FROZE	N CAPITAL			DRY						ACTUAL OVER(UN									
51	(negative amou	int = no frozen capita		NTORY								ACCOL	JNTS RECEIVABL	E AGING						
52	for c	lealership)	PSB RECEIVA	ABLES								CURRENT	31-60	61-90		91+	٠			
53	OPERATIN	IG ANALYSIS	MONTH		YTD		MONTH		YTD	)	VEH ACCTS	<sup>0500</sup> B71	<sup>0507</sup> <b>B71</b>	0514 <b>B71</b>			71			
54		SALES					% TC	TAL SAI	LES		PARTS ACCTS	<sup>0501</sup> B72	<sup>0508</sup> B72	<sup>0515</sup> B72			72			
55	TOTAL	GROSS									SERVICE ACCT	<sup>0502</sup> B72	<sup>0509</sup> B72	<sup>0516</sup> B72	05	523 B7	72			
56		EXPENSE									BODY ACCTS	<sup>0503</sup> B72	<sup>0510</sup> B72	0517 <b>B72</b>	05	524 B7	72			
57	OPERATING PE	ROFIT									WARR RECV	0504 B73	<sup>0511</sup> B73	<sup>0518</sup> B73	0.5	525 <b>B</b> 7	73			
58											FORD INCENT	<sup>0505</sup> B74	<sup>0512</sup> B74	<sup>0519</sup> B74	05	526 B7	74			
59	PROFIT BEFORE INCOM	IE TAX									NOTES REC	<sup>0506</sup> B70	<sup>0513</sup> B70	<sup>0520</sup> B70	0.5	527 B7	70			
•											•									

#### PAGE 1 AUDIT RULES

G02	W	1	DEALER IS REPORTING FOR THE FIRST TIME THIS YEAR  VERIFY "PERIOD OF" (BUCKET 130) IS CORRECT AND SUBMIT AN OVERRIDE.
G03	W	1	PERIOD OF (BUCKET 130) CALCULATED FROM LAST REPORTED MONTH SHOULD BE XXX
G05	W	1	RECORD CODE UNACCEPTABLE BUCKET 132 FIRST FOUR POSITIONS OF RECORD INVALID
G06	W	1	MONTH CODE INVALID  A - JANUARY G - JULY B - FEBRUARY H - AUGUST C - MARCH J - SEPTEMBER D - APRIL K - OCTOBER E - MAY L - NOVEMBER F - JUNE M - DECEMBER
G07	W	1	STATEMENT RECEIVED FOR INACTIVE CODE BUCKET 132 OR BUCKET 129 STATEMENT DROPPED
G10	W	1	INVALID "PERIOD OF"- BUCKET 130. Period of doesn't match month ended posted on statement
G14	W	1	P & A CODE (BUCKET 129) FOR THE DEALER IS DIFFERENT THAN THE P & A CODE ON THE FINANCIAL STATEMENT. CHECK DCS DOWNLOAD FILE TO VERIFY P & A CODE IS POSTED CORRECTLY (5 DIGIT NUMBER EXAMPLE 582=00582)
G20	SS	1	DISCOUNTED NOTES RECEIVABLE (NON US) BUCKET 0007 HAS AN INVALID VALUE. BUCKET 0007 NOT EQUAL 0 USA DEALERS CANNOT USE
G21	SS	1	DISCOUNT NOTES RECEIVABLE (NON US) PAST DUE BUCKET 0051 HAS AN INVALID VALUE. BUCKET 0051 NOT EQUAL 0 USA DEALERS CANNOT USE
G23	SS	1	PROFIT SHARING (NON US) BUCKET 0216 HAS INVALID VALUE. BUCKET 0216 NOT EQUAL 0 USA DEALERS CANNOT USE
G24	SS	1	DEFERRED INTEREST INCOME (NON US) BUCKET 0218 HAS INVALID VALUE. BUCKET 0218 NOT EQUAL 0 USA DEALERS CANNOT USE
G27	SS	1	FIXED ASSET REVALUATION (NON US) BUCKET 0238 HAS INVALID VALUE. BUCKET 0238 NOT EQUAL 0 USA DEALERS CANNOT USE
B-01	W	1	Past due Notes Receivable Bucket 50 exceeds total Bucket 6. Notes receivable totals need to be more than Past due amount. Check to see that Notes Receivable amount includes past due memo amount.
B-02	W	1	Past due Accounts Receivable Vehicle Bucket 52 exceeds total Bucket 8. Accounts receivable totals need to be more than past due amount. Check to see that Accounts Receivable amount includes past due memo amount
B-03	W	1	Past due Accounts Receivable P, S & B Bucket 53 exceeds total Bucket 9. Past due accounts receivable totals need to be more than past due amount. Check to see that Receivable amount includes past due memo amount.
B-04	W	1	Past due Accounts Receivable Other Bucket 54 exceeds total Bucket 10. Past due accounts receivable totals need to be more than past due amount. Check to see that Receivable amount includes past due memo amount.
B-05	SS	1	New car inventory dollars Bucket 21 and zero unit inventory Sum of Buckets 80, 81 and 82 or Vice Versa. Show unit count if dollar inventory amount shows or show dollar amount if units are shown. MUST Enter New car unit count or dollars.
B-90	SS	1	New SUV inventory dollars Bucket 313 and zero unit inventory Sum of Buckets 310, 311 and 312 or Vice Versa. Show unit count if dollar inventory amount shows or show dollar amount if units are shown. MUST Enter New SUV unit count or dollars.
B-06	SS	1	New truck inventory dollars Bucket 22 and zero unit inventory Sum of Buckets 83, 84 and 85 or Vice Versa Show unit count if dollar inventory amount shows or show dollar amount if units are shown. MUST Enter New truck unit counts. or dollars.
B-07	SS	1	Demo inventory dollars Bucket 23 and zero unit inventory Sum of Buckets 86, 87 and 88 or Vice Versa. Show unit count if dollar inventory amount shows or show dollar amount if units are shown. MUST Enter Demo unit count or dollars.
B-08	SS	1	Used car - Non certified inventory dollars Bucket 24 and zero unit inventory Bucket 89 or Vice Versa. Show unit count if dollar inventory amount shows or show dollar amount if units are shown. MUST Enter Used car unit count. or show dollars amount if units are shown.
B-09	SS	1	60 day used car unit inventory Bucket 90 exceeds total unit inventory Bucket 89. Used car unit total MUST be

**PAGE 1** AUDIT RULES more than 60 day stock. Check to see that total unit inventory includes 60 day units (memo only). B-10 SS 1 Used SUV/Truck - Non certified inventory dollars Bucket 25 and zero unit inventory Bucket 91 or Vice Versa. MUST show unit count if dollar inventory amount shows or show dollar amount if units are shown. MUST Enter Used SUV/Truck unit count or dollars. SS 60 day used SUV/Truck unit inventory Bucket 92 exceeds total unit inventory Bucket 91. Used SUV/Truck unit total MUST B-11 1 be more than 60 day stock. Check to see that total unit inventory includes 60 day units (memo only). 1 Used car FBA GOLD/FBA EV/LINCOLN CPO VEHICLES inventory dollars Bucket 301 and zero unit inventory Bucket 110 or Vice Versa. B-16 SS Show unit count if dollar inventory amount shows or show dollar amount if units are shown. MUST Enter Used car unit count or show dollars amount if units are shown. 1 Used SUV/Truck FBA GOLD/FBA EV/LINCOLN CPO VEHICLES Vehicles (Franchise Only) inventory dollars Bucket 302 and zero unit inventory B-19 SS Bucket 111 or Vice Versa. Show unit count if dollar inventory amount shows or show dollar amount if units are shown. MUST Enter Used SUV/Truck unit count or show dollars amount if units are shown. B-12 SS 1 Used FBA BLUE car inventory dollars Bucket 26 and zero unit inventory Bucket 93 or Vice Versa. MUST show unit count if dollar inventory amount shows or show dollar amount if units are shown. MUST Enter Used FBA BLUE car unit count 60 day used FBA BLUE car unit inventory Bucket 95 exceeds total unit inventory Bucket 93. Used B-13 SS 1 FBA BLUE car unit total MUST be more than 60 day stock. Check to see that total unit inventory includes 60 day units (memo only). B-14 SS 1 Used FBA BLUE SUV/Truck inventory dollars Bucket 27 and zero unit inventory Bucket 94 or Vice Versa. MUST show unit count if dollar inventory amount shows or show dollar amount if units are shown. . MUST Enter Used FBA BLUE SUV/Truck unit count or dollars. B-15 SS 60 day used FBA BLUE SUV/Truck unit inventory Bucket 96 exceeds total unit inventory Bucket 94. Used 1 FBA BLUE SUV/Truck unit total MUST be more than 60 day stock. Check to see that total unit inventory includes 60 day units (memo only). W 1 New car inventory dollars Bucket 21 divided by total units Sum of Buckets 80, 81 and 82 is less than \$5,000 B-20 or more than \$80,000. Verify unit count and inventory dollar amount. B-91 W New SUV inventory dollars Bucket 313 divided by total units Sum of Buckets 310, 311 and 312 is less than \$8,000 or more than \$80,000. Verify unit count and inventory dollar amount. W New truck inventory dollars Bucket 22 divided by total units Sum of Buckets 83, 84 and 85 is less than \$8,000 B-21 or more than \$80,000. Verify unit count and inventory dollar amount. B-22 W 1 Demo inventory dollars Bucket 23 divided by units Sum of Buckets 86, 87 and 88 is less than \$5,000 or more than \$80,000. Verify unit count and inventory dollar amount. B-23 W Used Car - Non Certified inventory dollars Bucket 24 divided by units Bucket 89 is less than \$50 or more than \$50,000. Verify unit count and inventory dollar amount. B-24 W Used SUV/Truck - Non Certified inventory dollars Bucket 25 divided by units Bucket 91 is less than \$50 or more than \$50,000. Verify unit count and inventory dollar amount. Used Car FBA GOLD/FBA EV/LINCOLN CPO (Franchise Only) Buckets 110 & 301 has an invaild value. Buckets 110 & 301 not equal to Zero. FORD OF CANADA DEALERS CANNOT USE Used SUV/TRUCK FBA GOLD/FBA EV/LINCOLN CPO (Franchise Only) Buckets 111 & 302 has an invaild value. W Buckets 110 & 302 not equal to Zero. FORD OF CANADA DEALERS CANNOT USE B-58 W Used Car FBA GOLD/FBA EV/LINCOLN CPO (Franchise Only) inventory dollars Bucket 301 divided by units Bucket 110 is less than \$50 or more than \$50,000. Verify unit count and inventory dollar amount. Used SUV/Truck FBA GOLD/FBA EV/LINCOLN CPO (Franchise Only) inventory dollars Bucket 302 divided by units Bucket 111 is less than W B-59 \$50 or more than \$50,000. Verify unit count and inventory dollar amount. B-25 W 1 FBA BLUE used car inventory dollars Bucket 26 divided by units Bucket 93 is less than \$5,000 or more than \$35,000. Verify unit count and inventory dollar amount. B-26 W FBA BLUE Used SUV/Truck inventory dollars Bucket 27 divided by units Bucket 94 is less than \$10,000 or more 1

invalid dollar amount posted, Lincoln Support has balance less than zero. Cannot enter negative numbers.

than \$40,000. Verify unit count and inventory dollar amount.

Receivable for Lincoln Support bucket 0063 has an

Cannot submit without corrections

B-27

SS

#### PAGE 1 AUDIT RULES

B-28	SS	1	Receivable for Ford Support bucket 0064 has an invalid dollar amount posted.  Ford Support has a balance less than zero. Cannot enter negative numbers.  Dollars received Must be posted to Ford Support account 9440.  Cannot submit without corrections
B-29	SS	1	US dealers cannot use. Receivable for CSR (FoC) bucket 0065 has an invalid dollar amount posted. CSR (FoC) has a balance less than zero. Cannot enter negative numbers.  Dollars received Must be posted to Customer Service Recognition (FoC) account 9620.  Cannot submit without corrections
B-31	SS	1	TOTAL CURRENT ASSETS OUT OF BALANCE (WITHIN +/- \$10)
		-	+1 +8 +14 +23 +28
			+2 +9 +17 +24 -29
			+ 3 + 10 + 19 + 25 + 30
			+4 +15 -20 +301 -31
			+5 +11 +21 +302 -32 +6 +12 +313 +26 +33
			-7 +13 +22 +27
			COMPARED TO BUCKET 34
B-34	SS	1	TOTAL ASSETS OUT OF BALANCE (WITHIN +/- \$10)
			+ 34 - 39 + 44 + 35 + 40 + 45
			+ 36 - 41 + 46
			+ 37 + 42 + 47
			+ 38 - 43
			COMPARED TO BUCKET 48
B-35	SS	1	TOTAL CURRENT LIABILITIES OUT OF BALANCE (WITHIN +/- \$10) + 201 + 205 + 211 + 216
			+ 202 + 206 + 212 + 217
			+ 401 + 209 + 213 + 218
			+ 203 + 210 + 214
			+ 204 + 403 + 215 COMPARED TO BUCKET 219
B-37	SS	1	TOTAL LIABILITIES OUT OF BALANCE (WITHIN +/- \$10) + 219 + 229 + 225 + 230 + 226 + 231 + 227 + 232
			+ 228 COMPARED TO BUCKET 233
B39	SS	1	NET INVESTMENT OUT OF BALANCE (WITHIN +/- \$10)
D09	00	•	+ 234 + 237 + 240
			+ 236 + 238 - 241
			+ 235 - 239
			COMPARED TO BUCKET 242
B40	SS	1	TOTAL LIABILITIES AND NET WORTH OUT OF BALANCE (WITHIN +/- \$10)
			+ 233 + 242 + 243 COMPARED TO BUCKET 245
			COMIFAILD TO BOOKET 243
B41	SS	1	TOTAL ASSETS VERSUS TOTAL LIABILITIES AND NET WORTH OUT OF BALANCE MORE THAN \$100 BUCKET 48 COMPARED TO BUCKET 245 (+/- \$100)
J01	SS	1	CANNOT SEND A CREDIT BALANCE FOR CASH ON HAND. BUCKET 1 SHOWING LESS THAN ZERO. MUST SHOW A DEBIT BALANCE.
J02	SS	1	CANNOT SEND A CREDIT BALANCE FOR MONEY MARKET DEPOSITS. BUCKET 2 SHOWING LESS THAN ZERO. MUST SHOW A DEBIT BALANCE.
J03	SS	1	CANNOT SEND A CREDIT BALANCE FOR FINANCE CONTRACTS NEW. BUCKET 3 SHOWING LESS THAN ZERO. MUST SHOW A DEBIT BALANCE.
J04	SS	1	CANNOT SEND A CREDIT BALANCE FOR FINANCE CONTRACTS USED. BUCKET 4 SHOWING LESS THAN ZERO. MUST SHOW A DEBIT BALANCE.
J05	SS	1	CANNOT SEND A CREDIT BALANCE FOR MARKETABLE SECURITIES. BUCKET 5 SHOWING LESS THAN ZERO. MUST SHOW A DEBIT BALANCE.
J06	ss	1	CANNOT SEND A CREDIT BALANCE FOR NOTES RECEIVALBE. BUCKET 6 SHOWING LESS THAN ZERO. MUST SHOW A DEBIT BALANCE.
J07	SS	1	CANNOT SEND A DEBIT BALANCE FOR DISCOUNTED NOTES RECEIVALBE (NON US). BUCKET 7 SHOWING LESS THAN ZERO.

MUST SHOW A CREDIT BALANCE.

J08	SS	1	CANNOT SEND A CREDIT BALANCE FOR ACCOUNTS RECEIVABLE VEHICLE. BUCKET 8 SHOWING LESS THAN ZERO. MUST SHOW A DEBIT BALANCE.
J09	SS	1	CANNOT SEND A CREDIT BALANCE FOR ACCOUNTS RECEIVABLE P, S, B. BUCKET 9 SHOWING LESS THAN ZERO. MUST SHOW A DEBIT BALANCE.
J10	SS	1	CANNOT SEND A CREDIT BALANCE FOR ACCOUNTS RECEIVABLE OTHER. BUCKET 10 SHOWING LESS THAN ZERO. MUST SHOW A DEBIT BALANCE.
J16	SS	1	CANNOT SEND A CREDIT BALANCE FOR ACCOUNTS RECEIVABLE INCOME TAX REFUND. BUCKET 15 SHOWING LESS THAN ZERO. MUST SHOW A DEBIT BALANCE.
J11	SS	1	CANNOT SEND A CREDIT BALANCE FOR FORD RECEIVABLE W&P. BUCKET 11 SHOWING LESS THAN ZERO. MUST SHOW A DEBIT BALANCE.
J12	SS	1	CANNOT SEND A CREDIT BALANCE FOR FORD RECEIVABLE VEHICLE HOLDBACK. BUCKET 12 SHOWING LESS THAN ZERO. MUST SHOW A DEBIT BALANCE.
J13	SS	1	CANNOT SEND A CREDIT BALANCE FOR FORD RECEIVABLE INCENTIVES. BUCKET 13 SHOWING LESS THAN ZERO. MUST SHOW A DEBIT BALANCE.
J17	SS	1	CANNOT SEND A CREDIT BALANCE FOR FORD RECEIVABLE JOBBER INCENTIVES/ESP/FLOOR PLAN ASSIST/OTHER. BUCKET 17 SHOWING LESS THAN ZERO. MUST SHOW A DEBIT BALANCE.
J19	SS	1	CANNOT SEND A CREDIT BALANCE FOR FINANCE RECEIVALBE CURRENT. BUCKET 19 SHOWING LESS THAN ZERO. MUST SHOW A DEBIT BALANCE.
J20	SS	1	CANNOT SEND A DEBIT BALANCE FOR ALLOWANCE DOUBTFUL RECEIVABLE. BUCKET 20 SHOWING LESS THAN ZERO. MUST SHOW A CREDIT BALANCE.
J21	SS	1	CANNOT SEND A CREDIT BALANCE FOR INVENTORY - NEW CARS. BUCKET 21 SHOWING LESS THAN ZERO. MUST SHOW A DEBIT BALANCE.
J18	SS	1	CANNOT SEND A CREDIT BALANCE FOR INVENTORY - NEW SUV. BUCKET 313 SHOWING LESS THAN ZERO. MUST SHOW A DEBIT BALANCE.
J22	SS	1	CANNOT SEND A CREDIT BALANCE FOR INVENTORY - NEW TRUCKS. BUCKET 22 SHOWING LESS THAN ZERO. MUST SHOW A DEBIT BALANCE.
J23	SS	1	CANNOT SEND A CREDIT BALANCE FOR INVENTORY - NEW DEMOS. BUCKET 23 SHOWING LESS THAN ZERO. MUST SHOW A DEBIT BALANCE.
J24	SS	1	CANNOT SEND A CREDIT BALANCE FOR INVENTORY - USED CARS NON CERTIFIED. BUCKET 24 SHOWING LESS THAN ZERO. MUST SHOW A DEBIT BALANCE.
J25	SS	1	CANNOT SEND A CREDIT BALANCE FOR INVENTORY - USED SUV/TRUCKS NON CERTIFIED. BUCKET 25 SHOWING LESS THAN ZERO. MUST SHOW A DEBIT BALANCE.
J14	SS	1	CANNOT SEND A CREDIT BALANCE FOR INVENTORY - USED CARS FBA GOLD/FBA EV/LINCOLN CPO. BUCKET 301 SHOWING MUST SHOW A DEBIT BALANCE.
J15	SS	1	CANNOT SEND A CREDIT BALANCE FOR INVENTORY - USED SUV/TRUCKS FBA GOLD/FBA EV/LINCOLN CPO SHOWING LESS THAN ZERO. BUCKET 302 SHOWING LESS THAN ZERO. MUST SHOW A DEBIT BALANCE.
J26	SS	1	CANNOT SEND A CREDIT BALANCE FOR INVENTORY - FBA BLUE CARS. BUCKET 26 SHOWING LESS THAN ZERO. MUST SHOW A DEBIT BALANCE.
J27	SS	1	CANNOT SEND A CREDIT BALANCE FOR INVENTORY - FBA BLUE SUV/TRUCKS. BUCKET 27 SHOWING LESS THAN ZERO. MUST SHOW A DEBIT BALANCE.
J28	SS	1	CANNOT SEND A CREDIT BALANCE FOR PARTS INVENTORY. BUCKET 28 SHOWING LESS THAN ZERO. MUST SHOW A DEBIT BALANCE.
J29	SS	1	CANNOT SEND A DEBIT BALANCE FOR ALLOWANCE - PARTS INVENTORY ADJ. BUCKET 29 SHOWING LESS THAN ZERO. MUST SHOW A CREDIT BALANCE.
J30	SS	1	CANNOT SEND A CREDIT BALANCE FOR OTHER INVENTORIES. BUCKET 30 SHOWING LESS THAN ZERO. MUST SHOW A DEBIT BALANCE.
J31	SS	1	CANNOT SEND A DEBIT BALANCE FOR LIFO INVENTORY RESERVE NEW & USED. BUCKET 31 SHOWING LESS THAN ZERO. MUST SHOW A CREDIT BALANCE.
J32	SS	1	CANNOT SEND A DEBIT BALANCE FOR LIFO INVENTORY RESERVE PARTS BUCKET 32 SHOWING LESS THAN ZERO.

MUST SHOW A CREDIT BALANCE.

J33	SS	1	CANNOT SEND A CREDIT BALANCE FOR PREPAID EXPENSES. BUCKET 33 SHOWING LESS THAN ZERO. MUST SHOW A DEBIT BALANCE.
J35	SS	1	CANNOT SEND A CREDIT BALANCE FOR LEASED VEHICLES NET. BUCKET 35 SHOWING LESS THAN ZERO. MUST SHOW A DEBIT BALANCE.
J36	SS	1	CANNOT SEND A CREDIT BALANCE FOR RENTAL VEHICLES NET. BUCKET 36 SHOWING LESS THAN ZERO. MUST SHOW A DEBIT BALANCE.
J37	SS	1	CANNOT SEND A CREDIT BALANCE FOR LAND AND IMPROVEMENTS NET. BUCKET 37 SHOWING LESS THAN ZERO. MUST SHOW A DEBIT BALANCE.
J38	SS	1	CANNOT SEND A CREDIT BALANCE FOR BUILDING COST. BUCKET 38 SHOWING LESS THAN ZERO. MUST SHOW A DEBIT BALANCE.
J39	SS	1	CANNOT SEND A DEBIT BALANCE FOR BUILDING DEPRECIATION. BUCKET 39 SHOWING LESS THAN ZERO. MUST SHOW A CREDIT BALANCE.
J40	SS	1	CANNOT SEND A CREDIT BALANCE FOR EQUIPMENT COST. BUCKET 40 SHOWING LESS THAN ZERO. MUST SHOW A DEBIT BALANCE.
J41	SS	1	CANNOT SEND A DEBIT BALANCE FOR EQUIPMENT DEPRECIATION. BUCKET 41 SHOWING LESS THAN ZERO. MUST SHOW A CREDIT BALANCE.
J42	SS	1	CANNOT SEND A CREDIT BALANCE FOR LEASEHOLDS COST. BUCKET 42 SHOWING LESS THAN ZERO. MUST SHOW A DEBIT BALANCE.
J43	SS	1	CANNOT SEND A DEBIT BALANCE FOR LEASEHOLDS AMORTIZED. BUCKET 43 SHOWING LESS THAN ZERO. MUST SHOW A CREDIT BALANCE.
J44	SS	1	CANNOT SEND A CREDIT BALANCE FOR FINANCE RECEIVABLES DEFERRED NET. BUCKET 44 SHOWING LESS THAN ZERO. MUST SHOW A DEBIT BALANCE.
J45	SS	1	CANNOT SEND A CREDIT BALANCE FOR RECEIVABLES - OFFICERS AND EMPLOYEES. BUCKET 45 SHOWING LESS THAN ZERO. MUST SHOW A DEBIT BALANCE.
J46	SS	1	CANNOT SEND A CREDIT BALANCE FOR CASH VALUE - LIFE INSURANCE. BUCKET 46 SHOWING LESS THAN ZERO. MUST SHOW A DEBIT BALANCE.
J47	SS	1	CANNOT SEND A CREDIT BALANCE FOR OTHER ASSETS - NET. BUCKET 47 SHOWING LESS THAN ZERO. MUST SHOW A DEBIT BALANCE.
J51	SS	1	CANNOT SEND A DEBIT BALANCE FOR NOTES PAYABLE NEW VEHICLES & DEMOS. BUCKET 201 SHOWING LESS THAN ZERO. MUST SHOW A CREDIT BALANCE.
J52	SS	1	CANNOT SEND A DEBIT BALANCE FOR NOTES PAYABLE USED VEHICLES NON CERTIFIED. BUCKET 202 SHOWING LESS THAN ZERO. MUST SHOW A CREDIT BALANCE.
J57	SS	1	CANNOT SEND A DEBIT BALANCE FOR NOTES PAYABLE FBA GOLD/FBA EV/LINCOLN CPO VEHICLES FRAN ONLY. BUCKET 401 SHOWING LESS THAN ZERO. MUST SHOW A CREDIT BALANCE.
J53	SS	1	CANNOT SEND A DEBIT BALANCE FOR NOTES PAYABLE FBA BLUE VEHICLES. BUCKET 203 SHOWING LESS THAN ZERO. MUST SHOW A CREDIT BALANCE.
J54	SS	1	CANNOT SEND A DEBIT BALANCE FOR NOTES PAYABLE RECREATION VEHICLES. BUCKET 204 SHOWING LESS THAN ZERO. MUST SHOW A CREDIT BALANCE.
J55	SS	1	CANNOT SEND A DEBIT BALANCE FOR NOTES PAYABLE OTHER - SHORT TERM. BUCKET 205 SHOWING LESS THAN ZERO. MUST SHOW A CREDIT BALANCE.
J56	SS	1	CANNOT SEND A DEBIT BALANCE FOR NOTES PAYABLE LONG TERM - CURRENT PORTION. BUCKET 206 SHOWING LESS THAN ZERO. MUST SHOW A CREDIT BALANCE.
J59	SS	1	CANNOT SEND A DEBIT BALANCE FOR OVERDRAFT/LINES OF CREDIT (LINE OF CREDIT LIMIT). BUCKET 209 SHOWING LESS THAN ZER MUST SHOW A CREDIT BALANCE.
J60	SS	1	CANNOT SEND A DEBIT BALANCE FOR ACCOUNTS PAYABLE. BUCKET 210 SHOWING LESS THAN ZERO. MUST SHOW A CREDIT BALANCE.
J97	SS	1	CANNOT SEND A DEBIT BALANCE FOR ACCOUNTS PAYABLE - CUSTOMER SALES TAX. BUCKET 403 SHOWING LESS THAN ZERO. MUST SHOW A CREDIT BALANCE.
J61	SS	1	CANNOT SEND A DEBIT BALANCE FOR INCOME TAXES. BUCKET 211 SHOWING LESS THAN ZERO.

MUST SHOW A CREDIT BALANCE.

J62	SS	1	CANNOT SEND A DEBIT BALANCE FOR CUSTOMER DEPOSITS. BUCKET 212 SHOWING LESS THAN ZERO. MUST SHOW A CREDIT BALANCE.
J63	SS	1	CANNOT SEND A DEBIT BALANCE FOR CUSTOMER ACCOM./CONTRACTS/REP REFUNDS. BUCKET 213 SHOWING LESS THAN ZERO. MUST SHOW A CREDIT BALANCE.
J64	SS	1	CANNOT SEND A DEBIT BALANCE FOR ACCRUED TAXES. BUCKET 214 SHOWING LESS THAN ZERO. MUST SHOW A CREDIT BALANCE.
J65	SS	1	CANNOT SEND A DEBIT BALANCE FOR ACCRUED PAYROLL & BONUSES. BUCKET 215 SHOWING LESS THAN ZERO. MUST SHOW A CREDIT BALANCE.
J66	SS	1	CANNOT SEND A DEBIT BALANCE FOR ACCRUED PROFIT SHARING (NON US). BUCKET 216 SHOWING LESS THAN ZERO. MUST SHOW A CREDIT BALANCE.
J67	SS	2	CANNOT SEND A DEBIT BALANCE FOR ACCRUED OTHER. BUCKET 217 SHOWING LESS THAN ZERO. MUST SHOW A CREDIT BALANCE.
J68	SS	2	CANNOT SEND A DEBIT BALANCE FOR ACCRUED DEFERRED INTEREST INCOME (NON US). BUCKET 218 SHOWING LESS THAN ZERO. MUST SHOW A CREDIT BALANCE.
J75	SS	2	CANNOT SEND A DEBIT BALANCE FOR MORTGAGES PAYABLE. BUCKET 225 SHOWING LESS THAN ZERO. MUST SHOW A CREDIT BALANCE.
J76	SS	2	CANNOT SEND A DEBIT BALANCE FOR NOTES PAYABLE - OFFICERS & OWNERS. BUCKET 226 SHOWING LESS THAN ZERO. MUST SHOW A CREDIT BALANCE.
J77	SS	2	CANNOT SEND A DEBIT BALANCE FOR NOTES PAYABLE - FORD. BUCKET 227 SHOWING LESS THAN ZERO. MUST SHOW A CREDIT BALANCE.
J78	SS	2	CANNOT SEND A DEBIT BALANCE FOR NOTES PAYABLE - OTHER. BUCKET 228 SHOWING LESS THAN ZERO. MUST SHOW A CREDIT BALANCE.
J79	SS	3	CANNOT SEND A DEBIT BALANCE FOR NOTES PAYABLE - LEASED VEHICLES. BUCKET 229 SHOWING LESS THAN ZERO. MUST SHOW A CREDIT BALANCE.
J80	SS	4	CANNOT SEND A DEBIT BALANCE FOR NOTES PAYABLE - RENTAL VEHICLES. BUCKET 230 SHOWING LESS THAN ZERO. MUST SHOW A CREDIT BALANCE.
J81	SS	4	CANNOT SEND A DEBIT BALANCE FOR ESTIMATED LIABILITY - REPO PURCHASE LOSS. BUCKET 231 SHOWING LESS THAN ZERO. MUST SHOW A CREDIT BALANCE.
J82	SS	4	CANNOT SEND A DEBIT BALANCE FOR OTHER LIABILITIES. BUCKET 232 SHOWING LESS THAN ZERO. MUST SHOW A CREDIT BALANCE.
J84	SS	4	CANNOT SEND A DEBIT BALANCE FOR CAPITAL STOCK. BUCKET 234 SHOWING LESS THAN ZERO. MUST SHOW A CREDIT BALANCE.
J86	SS	4	CANNOT SEND A DEBIT BALANCE FOR CAPITAL IN EXCESS OF STOCK PAR VALUE. BUCKET 236 SHOWING LESS THAN ZERO. MUST SHOW A CREDIT BALANCE.
J88	SS	4	CANNOT SEND A DEBIT BALANCE FOR FIXED ASSET REVALUATION (NON US). BUCKET 238 SHOWING LESS THAN ZERO. MUST SHOW A CREDIT BALANCE.
J89	SS	4	CANNOT SEND A CREDIT BALANCE FOR DIVIDENDS DECLARED. BUCKET 239 SHOWING LESS THAN ZERO. MUST SHOW A DEBIT BALANCE.
J90	SS	4	CANNOT SEND A DEBIT BALANCE FOR PARTNERS OR PROPRIETORS INVESTMENT. BUCKET 240 SHOWING LESS THAN ZERO. MUST SHOW A CREDIT BALANCE.
J91	SS	4	CANNOT SEND A CREDIT BALANCE.  CANNOT SEND A CREDIT BALANCE FOR PARTNERS & PROPRIETORS DRAWING. BUCKET 241 SHOWING LESS THAN ZERO.  MUST SHOW A DEBIT BALANCE.
B42	W	1	USED VEHICLE- NON CERTIFIED NOTES PAYABLE UNREASONABLE IN RELATION TO USED VEHICLE INVENTORY  BUCKET 202 EXCEEDS 150% OF THE SUM OF BUCKETS 24 PLUS 25
B44	W	1	FBA GOLD/FBA EV/LINCOLN CPO VEHICLES (FRANCISE ONLY) NOTES PAYABLE UNREASONABLE IN RELATION TO USED VEHICLE INVENTORY. BUCKET 401 EXCEEDS 150% OF THE SUM OF BUCKETS 301 PLUS 302
B51	W	1	FBA GOLD/FBA EV/LINCOLN CPO VEHICLES (FRANCISE ONLY) NOTES PAYABLE BUCKET 401 HAS AN INVAILD VALUE.
			BUCKET 401 IS NOT EQUAL TO ZERO. FORD OF CANADA DEALERS CANNOT USE

#### PAGE 1 AUDIT RULES

				I AGE I AGE	DIT ROLLS		
B43	W	1	USED FBA BLUE NOTES PAYABLI	E UNREASONABLE IN RELA	TION TO USED VEHICLE		
			FBA BLUE INVENTORY.	BUCKET 203 EXCEEDS 15	50% OF THE SUM OF BUCK	ETS 26 PLUS 27	
B49	SS	1	Total Ford Parts Inventory bucket 00	97 Plus Non Ford Parts Inve	ntory bucket 0098 not equal to	bucket 0028.	
B70	SS	1	Notes Receivable Out of Balance Co	ompared to Accounts Receiva	ble Aging (Within +/- \$10)		
			+ 506	+ 520	3 3 (		
			+ 513	+ 527			
			0.0	02.	COMPARED T	TO BUCKET 6	
B71	SS	1	Accounts Receivable Vehicle Out of	f Balance Compared to Accou	ints Receivable Aging (Within	+/- \$10)	
			+ 500	+ 514			
			+ 507	+ 521			
					COMPARED <sup>-</sup>	TO BUCKET 8	
B72	SS	1	Accounts Receivable Parts, Service	& Body Out of Balance Com	nared to Accounts Receivable	Aging (Within +/- \$10)	
DIZ	33	'	+ 501	+ 522	+ 516	+ 510	
			+ 508	+ 502	+ 523	+ 517	
			+ 515	+ 509	+ 503	+ 524	
					COMPARED T	TO BUCKET 9	
B73	SS	1	Ford Receivable W&P Claims Out of	of Balance Compared to Acco	unts Receivable Aging (Withir	ı +/- \$10)	
			+ 504	+ 518			
			+ 511	+ 525			
					COMPARED T	TO BUCKET 11	
B74	SS	1	Ford Incentives Out of Balance Con	anarod to Accounts Possivable	o Aging (Within ±/ \$10)		
D/4	33	'	+ 505	+ 519	e Aging (Within +/- \$10)		
			+ 512	+ 526			
					COMPARED T	TO BUCKET 13	
B75	SS	1	Notes Receivable Past Due Out of B	salance Compared to Account	s Receivable Aging (Within +/	- \$10)	
			+ 513	+ 527			
			+ 520				
					COMPARED	TO PLICKET FO	
					COMPARED	TO BUCKET 50	
B76	SS	1	Accounts Receivable Vehicle Past [		d to Accounts Receivable Agir	ng (Within +/- \$10)	
			+ 507	+ 521			
			+ 514				
					COMPARED T	TO BUCKET 52	
B77	SS	1	Accounts Receivable Parts	s, Service, & Body Past Due 0	Out of Balance Compared to A	ccounts Receivable Aging (Withir	ı +/- \$10)
			+ 508	+ 509	+ 510		
			+ 515	+ 516	+ 517		
			+ 522	+ 523	+ 524		
					221515	TO BUOKET TO	
					COMPARED	TO BUCKET 53	

COMPARED TO BUCKET 53

## Page 2 Changes

NO CHANGES

L	DEALE	R	_					P&A COD	DE	_				SALES CO	ODE		_	MC	NTH	PG2
OPERATING SUMM.											MARY									
N	OPERATING DOLLARS								ITS YTD					DEPAR	TMENT OPER	RATING SU	IMMAR)	Y		
0	SUMN	MARY		MONTI	1	YT	D	CAR	SUV TI	RUCK	J	NE'	w	USED	PA	RTS	s	SERVICE	В	BODY
1	TOTAL SALES							N N	N N		М									
2				_				U	Ú		Υ									
3	TOTAL GROSS				T			% тот	AL GROS	ss	М									
4								MONTH	Y		Υ									
	TOTAL SELLING									Ţ	М									
6 E	EXPENSE										Υ									
_	TOTAL SELLING/	NO OBCCC								]	М									
8	ADJUSTED SELLI	NG GROSS									Υ									
—,	TOTAL FIXED EXPENSE									,	М		-+		_		_			
10			_						+		Υ		-+							
-	DEALER SALARY									ŀ	М				-		-			
12	ODED 4 TO 1 C					1046			+		Y				-					
-	OPERATING PRO	FIF					45			ŀ	M				-					
14	EACED VE		_			1047	<del>1</del> J		+		Υ	ALADDI	TIONS					IONTU		VTD
-	LEASED VEHICLE		_			1048			+	-			TIONS I DISC. E	ADNED			IV	IONTH	1309	YTD
$\overline{}$	RENTAL VEHICLE		-+		+	1049			+	-		U	REST IN				1		1310	
	NEUREATIONAL \	ZERICLE										T	END INC						1311	
18 19	OTHER INVENTOR	RY INCOME			I	1051						_		ASSETS			<del>                                     </del>		1312	
-	ADJ. TO INCOME	. II TOONE	+			<sup>1052</sup> <b>B</b>	17				∢	OTHE		. 100210					1313	
	FORD MOTOR COM	PANY				_	81					S		TION FEES					1314	
Ť	PROGRAMS INDEMNITIES N	ION US	1		) (	1054 <b>G</b>				$\neg \neg$		T	IC CHAR						1319	
23	Ī,	EALER				1055 B4						, DEDUCTIONS								
24	BONUS -	MPLOYEE	$\neg$			1056							I DISCOL						1315	B30
	PROFIT BEFORE					1057 B4	47					OTHE							1316	B30
	NCOME TAX						PNVS					M	L (Line 2	20)				B18	1317	B17
27 E	EST. INCOME TAX	(			1	059		%ТОТ	AL SALE	S	ľ			FORD MO	OTOR CO	MPANY	PROG	GRAMS		
28 F	PROFIT SHARING	NON US			1060 <b>G32</b>						ľ	Lincoln S	Support						1414	
29	COMBINED CAPITAL F	RESERVE			1	061						Ford Sup	pport						1415	
30 1	NET PROFIT AFTE	R TAX			1	062					-	Ad Stand							1419	
31								Р	PNVS		_			ction Recog	nition (FoC	C)				B38
32	TOTAL OVERHEA	D EXP											(Line 21)					G81	1423	B48
-	TOTAL P, S, BS G								_					The Sum of						
-	NET OPERATING											Gross Profits Divided By the Sum of Total Fixed Expen								
35		ICLE GROSS							_			Service & Body Shop Sales Expense MONT								
36	<del></del>	. SALES EXF						(BENCHMARK IS 85% 100%) %  NON-US DEALER ADJUSTMENTS (MEMC								%	%			
37		IABLE GROS			+						ŀ	EVOLIA				JUSTMI	ENTS	(MEMO)	1443	<sup>3</sup> <mark>Z85</mark>
38 E	BREAK-EVEN UNI + DOC FEES + FO				⊢	MON	IIH	<u> </u>	YTD					E ADJUSTN	VI⊏IN I		(	١		<sup>4</sup> Z95 )
40	. DOU   EE3 + FC	, MOGO FRO	OI VAIVIO I	IVOVI							MONETARY ADJUSTMENT ( )(									
41											TOTAL PAYROLL 1445							YTD		
42											L	. J.ALIA								
43																				
44																				
45	OPERATING	N	EW UNI	TS	USED L	JNITS RTL	TOTAL	SE	LLING/	ADJUST	ΓEC	*SELLIN	G GROSS	(000)	FIXED	OPT F	PFT	PFT BIT	N	NET PFT
	TREND ANALYS		SUV	_	1	SUV/TRUCK	CAR/TRK INCL	NEW		SED				BODY SHOP	EXP (000)	(000		(000)	- 1	PNVS
47	JANUARY																			
48 F	FEBRUARY																			
_	MARCH		_	_						[									$\perp$	
_	APRIL		1	+	<u> </u>	1			+										+	
_	MAY JUNE	+	1	+	-				-					+					+	
_	JULY	+	<del>                                     </del>	+	1				+					+					+	
-	AUGUST	1				<b>†</b>													$\top$	
55	SEPTEMBER																			
_	OCTOBER																			
F	NOVEMBER																			
_							ı	ı							•	1				
58	DECEMBER	_		-	<u> </u>				+							<u> </u>			-	
58 E																				

#### Page 2 Audit Rules

			rage 2 Audit Rules
G28	SS	2	INDEMNITIES (NON US) BUCKET 1054 HAS INVALID VALUE. BUCKET 1054 NOT EQUAL 0 USA DEALERS CANNOT U
G32	SS	2	PROFIT SHARING ( NON US) Bucket 1060 HAS INVALID VALUE BUCKET 1060 NOT EQUAL TO 0. USA DEALERS CANNOT USE
G81	SS	2	FORD MOTOR COMPANY SUPPORT SUM OF BUCKETS 1414, 1415, 1419, 1416 ARE NOT EQUAL TO BUCKET 1053
Z85	SS	2	EXCHANGE RATE ADJUSTMENT (NON US) BUCKET 1443 HAS INVALID VALUE. BUCKET 1443 NOT EQUAL 0 USA DEALERS CANNOT USE
Z95	SS	2	MONETARY ADJUSTMENT (NON US) BUCKET 1444 HAS INVALID VALUE. BUCKET 1444 NOT EQUAL 0 USA DEALERS CANNOT USE
B17	SS	2	ADDITIONS TO INCOME OUT OF BALANCE BUCKET 1052 NOT EQUAL TO BUCKET 1317
B18	SS	2	ADDITIONS AND DEDUCTIONS TO INCOME OUT OF BALANCE BUCKETS 1309, 1310, 1311, 1312, 1313, 1314, 1319 MINUS 1315, 1316  COMPARED TO BUCKET 1317
B30	SS	2	ADJUSTMENTS TO INCOME DEDUCTIONS BUCKETS 1315 OR 1316 ARE LESS THAN <b>ZERO</b> . CAN'T POST DEDUCTIC TO INCOME AS AN ADDITION TO INCOME. REVIEW THE AMOUNT POSTED AND MOVE TO THE PROPER ACCOUN: (THIS ACCOUNT IS A REDUCTION TO INCOME NOT AN ADDITION TO INCOME.)
B45	W	2	OPERATING PROFIT CARRY-FORWARD INACCURATE WITHIN \$10 BUCKET 1046 NOT EQUAL TO BUCKET 6055
B46	W	2	VALUE OF BONUSES QUESTIONABLE IN RELATION TO PROFITS BUCKET 1057 BLANK AND BUCKETS 1055 PLUS 1056 NOT EQUAL TO ZERO
B47	SS	2	NET PROFIT BEFORE INCOME TAX OUT OF BALANCE (WITHIN +/- \$10) + 1046 + 1051 - 1054 + 1047 + 1052 - 1055 + 1048 + 1053 - 1056 + 1049 COMPARED TO BUCKET 1057
B38	SS	2	CUSTOMER SERVICE RECOGNITION (FoC) BUCKET 1416 HAS INVALID VALUE. BUCKET 1416 NOT EQUAL 0 USA DEALERS CANNOT USE
B48	SS	2	TOTAL FORD MOTOR COMPANY SUPPORT OUT OF BALANCE + 1414 + 1419 + 1415 + 1416

COMPARED TO BUCKET 1423

### **Changes Page 3SUV**

Deleted:			
C69	W	F3SUV	Ecosport YTD units less than last month's YTD units. Verify unit counts Bucket 3104.
D60	W	F3SUV	Ecosport unit count questionable.  Bucket 3104 has an unreasonable figure, units are greater than 3000  Verify unit count.
A81	W	F3SUV	Ecosport gross questionable.  Bucket 3107 divided by bucket 3104 per unit is less than (\$1500) or greater than \$15,000  Verify unit counts and gross dollars.
V82	SS	F3SUV	Ecosport sales Bucket 3106 without units Bucket 3104 or vice versa. Sales dollars and/or units are missing. Cannot show sales money without units or vice versa. MUST ENTER unit counts and sales dollars (Dealer trades gross only - are reflected in account 4640).
New:			
C11	W	F3SUV	Everest (PRCCA Only) YTD units less than last month's YTD units. Verify unit counts Bucket 13004.
D77	W	F3SUV	Everest (PRCCA Only) unit count questionable.  Bucket 13004 has an unreasonable figure, units are greater than 3000  Verify unit count.
A33	W	F3SUV	Everest (PRCCA Only) gross questionable.  Bucket 13007 divided by bucket 13004 per unit is less than (\$1500) or greater than \$15,000  Verify unit counts and gross dollars.
V23	SS	F3SUV	Everest (PRCCA Only) sales Bucket 13006 without units Bucket 13004 or vice versa. Sales dollars and/or units are missing. Cannot show sales money without units or vice versa. MUST ENTER unit counts and sales dollars (Dealer trades gross only - are reflected in account 4640).
Revised:			
E31	W	F3SUV	Lincoln Nautilus Hybrid units less than last month's YTD units. Verify unit counts Bucket 3464.
E56	W	F3SUV	Lincoln Nautilus Hybrid unit count questionable.  Bucket 3464 has an unreasonable figure, units are greater than 3,000.  Verify unit count.
E77	W	F3SUV	Lincoln Nautilus Hybrid gross questionable.  Bucket 3467 divided by bucket 3464 per unit is less than (\$1500) or greater than \$15,000.  Verify unit count and gross dollars.
G09	SS	F3SUV	Lincoln Nautilus Hybrid sales Bucket 3466 without units Bucket 3464 or vice versa. Sales dollars and/ or units are missing. Cannot show sales money without units or vice versa. MUST ENTER unit counts and sales dollars (Dealer trades gross only - are reflected in account 4640).
A57	SS	F3SUV	TOTAL FORD LIGHT RETAIL SUV UNITS OUT OF BALANCE + 3044 + 3394 + 2184
Deleted:			+ 3004 + 3154 + 2194
+ 3104			+ 3014 + 2174 + 3024 + 13004
			COMPARED TO BUCKET 8004
A58  Deleted: +3106	SS	F3SUV	TOTAL FORD RETAIL SUV SALES OUT OF BALANCE (WITHIN +/-\$10) +3046 +3396 +2186 +3006 +3156 +2196 +3016 + 2176
			+3026
A59	SS	F3SUV	TOTAL FORD RETAIL SUV GROSS OUT OF BALANCE (WITHIN +/- \$10) +3047 + 3157
Deleted: + 3107			+3007 + 2177 + 3017 + 13007
			+ 3027 + 2187 + 3397 + 2197
			COMPARED TO BLICKET 8007

COMPARED TO BUCKET 8007

	DEALER				P&A CODE	SALES CODE MONTH					
		MONTH			NEW SUV			3352			
$\square$	SALES	GROSS	UNITS	GR PVS	NEW GAS & DIESEL SUV	_	NITS	GR PVS		SALES	GROSS
1			H17		EDGE	3044	E35	A11	3046	A38	3047
2			C23		ESCAPE	3004	D50	N68	3006	V36	3007
3			C36		EXPLORER	3014	D51	N74	3016	V47	3017
4			C35		EXPEDITION	3024 3394	D52	N73	3026 3396	V46	3027
5			C34		BRONCO SPORT	3154	D53	N65	3156	X52	3397 3157
6 7			C02 C05		BRONCO	2174	D56 D01	N66 A08	2176	X58 A62	2177
8			C11		TBD FORD SUV #1  EVEREST (PRCCA ONLY)	13004	D01	A33	13006	V23	13007
9			C07		TERRITORY (MEXICO ONLY)	2184	D02	A61	2186	V14	2187
10			C26		FORD DISCONTINUED SUV	2194	D02	A84	2196	V17	2197
11			020		TOTAL FORD RETAIL SUV	8004	A57	710-1	8006	A58	8007 A59
12			C61		LINCOLN NAVIGATOR	3234	D65	N95	3236	V67	3237
13			H24		LINCOLN NAUTILUS	3444	E42	A18	3446	A02	3447
14			C79		LINCOLN AVIATOR	3254	D97	N63	3256	V87	3257
15			C85		LINCOLN CORSAIR	3304	D91	N49	3306	V90	3307
16			C88		TBD LINCOLN SUV #1	3324	D92	N82	3326	V96	3327
17			C73		LINCOLN DISCONTINUED SUV	3264	D68	A85	3266	V86	3267
18					TOTAL LINCOLN RETAIL SUV	3274	V71		3276	N36	3277 N33
19			C41		NON FOMOCO SUV	2224	D05	A96	2226	V25	2227
20					TOTAL RETAIL SUV	8484	A67		8486	A68	8487 A69
21			C46	igsquare	FOMOCO COMMERCIAL/FLEET SUV	2314	D07	D19	2316	V27	2317
22			C50		NON FOMOCO COMMERCIAL/FLEET SUV	2324	D09	D20	2326	V28	2327
23					TOTAL COMMERCIAL/FLEET SUV	8664	A74		8666	A75	8667 A76
24					SUV INCENTIVES (GAS & DIESEL)						2337
25					TOTAL NEW SUV (GAS & DIESEL)	8114	A78		8116	A79	8117 A80
26			L 547		NEW ALTERNATIVE ENERGY SUV	3484	E 45		12406	Eod	3487
27			E17		ESCAPE (PHEV)	3314	E45	E67	3486 3316	E91	3317
28			E21		ESCAPE HYBRID	3434	E46	E68	3436	E92	3437
29			E22 E24		EXPLORER HYBRID	3194	E47 E50	E69 E71	3196	E93 G25	3197
30 31			C55	$\vdash$	MUSTANG MACH-E TBD FORD ALTERNATIVE ENERGY SUV #1	2374	D10	D21	2376	V30	2377
32			C57		TBD FORD ALTERNATIVE ENERGY SUV #2	2384	D10	D21	2386	V35	2387
33			C60		FORD DISCONTINUED ALTERNATIVE ENERGY SUV	2394	D12	D25	2396	V39	2397
34			000		TOTAL FORD ALTERNATIVE ENERGY RETAIL SUV	8034	A90	D20	8036	A91	8037 A92
35			E28		LINCOLN CORSAIR (PHEV)	3964	E54	E75	3966	G37	3967
36			E29		LINCOLN AVIATOR (PHEV)	3544	E55	E76	3546	G39	3547
37			E31		LINCOLN NAUTILUS HYBRID	3464	E56	E77	3466	G09	3467
38			E32		TBD LINCOLN ALTERNATIVE ENERGY SUV #2	3454	E57	E78	3456	G11	3457
39			E33		LINCOLN DISCONTINUED ALTERNATIVE ENERGY SUV	3734	E58	E79	3736	G13	3737
40					TOTAL LINCOLN ALTERNATIVE ENERGY RETAIL SUV	3384	G63		3386	G64	3387 <b>G65</b>
41			C74		NON FOMOCO ALTERNATIVE ENERGY SUV	2444	D13	D27	2446	V66	2447
42					TOTAL ALTERNATIVE ENERGY RETAIL SUV	8494	A93		8496	A94	8497 <b>A95</b>
43			C86		FOMOCO ALTERNATIVE ENERGY COMMERCIAL/FLEET SUV	2454	D15	D29	2456	V74	2457
44			C18		NON FOMOCO ALTERNATIVE ENERGY COMMERCIAL/FLEET S	2464	D16	D30	2466	V75	2467
45					TOTAL ALTERNATIVE ENERGY COMMERCIAL/FLEET SUV	8674	G87		8676	G88	8677 <b>G89</b>
46					SUV INCENTIVES (ALTERNATIVE ENERGY)						2667
47					TOTAL NEW ALTERNATIVE ENERGY SUV	8964	G90		8966	G91	8967 <b>G92</b>
48					SUV SUBSCRIPTION SERVICE						2507
49			C13		TOTAL NEW SUV VEHICLES	8384	G93		8386	G94	8387 <b>G95</b>
50											
51											
52											
53											
54											
55											
56											
57											
58											
59											
60											
61											
62											

H17	W	F3SUV	Edge YTD units less than last month's YTD units. Verify unit counts Bucket 3044.
C23	W	F3SUV	ESCAPE YTD units less than last month's YTD units. Verify unit counts Bucket 3004.
C36	W	F3SUV	Explorer YTD units less than last month's YTD units. Verify unit counts Bucket 3014.
C35	W	F3SUV	Expedition YTD units less than last month's YTD units. Verify unit counts Bucket 3024.
C34	W	F3SUV	Bronco Sport YTD units less than last month's YTD units. Verify unit counts Bucket 3394.
C02	W	F3SUV	Bronco YTD units less than last month's YTD units. Verify unit counts Bucket 3154.
C05	W	F3SUV	TBD Ford SUV #1 YTD units less than last month's YTD units. Verify unit counts Bucket 2174.
C11	W	F3SUV	Everest (PRCCA Only) YTD units less than last month's YTD units. Verify unit counts Bucket 13004.
C07	W	F3SUV	Territory (Mexico Only) YTD units less than last month's YTD units. Verify unit counts Bucket 2184.
C26	W	F3SUV	Ford Discontinued SUV YTD units less than last month's YTD units. Verify unit counts Bucket 2194.
C61	W	F3SUV	Navigator YTD units less than last month's YTD units. Verify unit counts Bucket 3234.
H24	W	F3SUV	Lincoln Nautilus YTD units less than last month's YTD units. Verify unit counts Bucket 3444.
C79	W	F3SUV	Lincoln Aviator YTD units less than last month's YTD units. Verify unit counts Bucket 3254.
C85	W	F3SUV	Lincoln Corsair YTD units less than last month's YTD units. Verify unit counts Bucket 3304.
C88	W	F3SUV	TBD LINCOLN SUV #1 YTD units less than last month's YTD units. Verify unit counts Bucket 3324.
C73	W	F3SUV	LINCOLN DISCONTINUED SUV YTD units less than last month's YTD units. Verify unit counts Bucket 3264
C41	W	F3SUV	Non FoMoCo SUV YTD units less than last month's YTD units. Verify unit counts Bucket 2224.
C46	W	F3SUV	FoMoCo Commercial/Fleet SUV YTD units less than last month's YTD units. Verify unit counts Bucket 2314.
C50	W	F3SUV	Non FoMoCo Commercial/Fleet SUV YTD units less than last month's YTD units. Verify unit counts Bucket 2324.
E17	W	F3SUV	Escape (PHEV) units less than last month's YTD units. Verify unit counts Bucket 3484.
E21	W	F3SUV	Escape Hybrid units less than last month's YTD units. Verify unit counts Bucket 3314.
E22	W	F3SUV	Explorer Hybrid units less than last month's YTD units. Verify unit counts Bucket 3434.
E24	W	F3SUV	Mustang Mach-E units less than last month's YTD units. Verify unit counts Bucket 3194.
C55	W	F3SUV	TBD Ford Alternative Energy SUV #1 YTD units less than last month's YTD units. Verify unit counts Bucket 2374.
C57	W	F3SUV	TBD Ford Alternative Energy SUV #2 YTD units less than last month's YTD units. Verify unit counts Bucket 2384.
C60	W	F3SUV	Ford Discontinued Alternative Energy SUV YTD units less than last month's YTD units. Verify unit counts Bucket 2394.
E28	W	F3SUV	Lincoln Corsair (PHEV) units less than last month's YTD units. Verify unit counts Bucket 3964.
E29	W	F3SUV	Lincoln Aviator (PHEV) units less than last month's YTD units. Verify unit counts Bucket 3544.
E31	W	F3SUV	Lincoln Nautilus Hybrid units less than last month's YTD units. Verify unit counts Bucket 3464.
E32	W	F3SUV	TBD Lincoln Alternative Energy SUV #2 units less than last month's YTD units. Verify unit counts Bucket 3454.
E33	W	F3SUV	Lincoln Discontinued Alternative Energy SUV units less than last month's YTD units. Verify unit counts Bucket 3734.
C74	W	F3SUV	Non FoMoCo Alternative Energy SUV units less than last month's YTD units. Verify unit counts Bucket 2444.
C86	W	F3SUV	Ford Motor Company Alternative Energy Commercial/Fleet SUV units less than last month's YTD units. Verify unit counts Bucket 2454.
C18	W	F3SUV	Non FoMoCo Alternative Energy Commercial/Fleet SUV units less than last month's YTD units. Verify unit counts Bucket 2464.
C13	W	F3SUV	TOTAL NEW SUV UNITS (BUCKET 8382) FOR THE MONTH LESS THAN (10) OR GREATER THAN 900.

			_
E35	W	F3SUV	Edge units count questionable.  Bucket 3044 has an unreasonable figure, units are greater than 3000  Verify unit count.
D50	W	F3SUV	ESCAPE unit count questionable.  Bucket 3004 has an unreasonable figure, units are greater than 3000  Verify unit count.
D51	W	F3SUV	Explorer unit count questionable.  Bucket 3014 has an unreasonable figure, units are greater than 3000  Verify unit count.
D52	W	F3SUV	Expedition unit count questionable.  Bucket 3024 has an unreasonable figure, units are greater than 3000  Verify unit count.
D53	W	F3SUV	Bronco Sport unit count questionable.  Bucket 3394 has an unreasonable figure, units are greater than 3000  Verify unit count.
D56	W	F3SUV	Bronco unit count questionable.  Bucket 3154 has an unreasonable figure, units are greater than 3000  Verify unit count.
D01	W	F3SUV	TBD Ford SUV #1 unit count questionable. Bucket 2174 has an unreasonable figure, units are greater than 3000 Verify unit count.
D77	W	F3SUV	Everest (PRCCA Only) unit count questionable.  Bucket 13004 has an unreasonable figure, units are greater than 3000  Verify unit count.
D02	W	F3SUV	Territory (Mexico Only) unit count questionable.  Bucket 2184 has an unreasonable figure, units are greater than 3000  Verify unit count.
D03	W	F3SUV	Ford Discontinued SUV unit count questionable.  Bucket 2194 has an unreasonable figure, units are greater than 3000  Verify unit count.
D65	W	F3SUV	Navigator unit count questionable.  Bucket 3234 has an unreasonable figure, units are greater than 3000  Verify unit count.
E42	W	F3SUV	Lincoln Nautilus unit count questionable.  Bucket 3444 has an unreasonable figure, units are greater than 3000  Verify unit count.
D97	W	F3SUV	Lincoln Aviator unit count questionable.  Bucket 3254 has an unreasonable figure, units are greater than 3000  Verify unit count.
D91	W	F3SUV	Lincoln Corsair unit count questionable.  Bucket 3304 has an unreasonable figure, units are greater than 3000  Verify unit count.
D92	W	F3SUV	TBD LINCOLN SUV #1 unit count questionable. Bucket 3324 has an unreasonable figure, units are greater than 3000 Verify unit count.
D68	W	F3SUV	LINCOLN DISCONTINUED SUV unit count questionable.  Bucket 3264 has an unreasonable figure, units are greater than 3000  Verify unit count.
D05	W	F3SUV	Non FoMoCo SUV unit count questionable.  Bucket 2224 has an unreasonable figure, units are greater than 3000  Verify unit count.
D07	W	F3SUV	FoMoCo Commercial/Fleet SUV units (Bucket 2314) Has unreasonable figure, units are greater than 3,000 Verify unit count.

D09	W	F3SUV	Non FoMoCo Commercial/Fleet SUV units (Bucket 2324) Has unreasonable figure, units are greater than 3,000 Verify unit count.
E45	W	F3SUV	Escape (PHEV) unit count questionable. Bucket 3484 has an unreasonable figure, units are greater than 3,000. Verify unit count.
E46	W	F3SUV	Escape Hybrid unit count questionable.  Bucket 3314 has an unreasonable figure, units are greater than 3,000.  Verify unit count.
E47	W	F3SUV	Explorer Hybrid unit count questionable.  Bucket 3434 has an unreasonable figure, units are greater than 3,000.  Verify unit count.
E50	W	F3SUV	Mustang Mach-E unit count questionable.  Bucket 3194 has an unreasonable figure, units are greater than 3,000.  Verify unit count.
D10	W	F3SUV	TBD Ford Alternative Energy SUV #1 unit count questionable.  Bucket 2374 has an unreasonable figure, units are greater than 3,000.  Verify unit count.
D11	W	F3SUV	TBD Ford Alternative Energy SUV #2 unit count questionable. Bucket 2384 has an unreasonable figure, units are greater than 3,000. Verify unit count.
D12	W	F3SUV	Ford Discontinued Alternative Energy SUV unit count questionable.  Bucket 2394 has an unreasonable figure, units are greater than 3,000.  Verify unit count.
E54	W	F3SUV	Lincoln Corsair (PHEV) unit count questionable. Bucket 3964 has an unreasonable figure, units are greater than 3,000. Verify unit count.
E55	W	F3SUV	Lincoln Aviator (PHEV) unit count questionable. Bucket 3544 has an unreasonable figure, units are greater than 3,000. Verify unit count.
E56	W	F3SUV	Lincoln Nautilus Hybrid unit count questionable.  Bucket 3464 has an unreasonable figure, units are greater than 3,000.  Verify unit count.
E57	W	F3SUV	TBD Lincoln Alternative Energy SUV #2 unit count questionable.  Bucket 3454 has an unreasonable figure, units are greater than 3,000.  Verify unit count.
E58	W	F3SUV	Lincoln Discontinued Alternative Energy SUV unit count questionable.  Bucket 3734 has an unreasonable figure, units are greater than 3,000.  Verify unit count.
D13	W	F3SUV	Non FoMoCo Alternative Energy SUV unit count questionable.  Bucket 2444 has an unreasonable figure, units are greater than 3,000.  Verify unit count.
D15	W	F3SUV	Ford Motor Company Alternative Energy Commercial/Fleet SUV unit count questionable. Bucket 2454 has an unreasonable figure, units are greater than 3,000. Verify unit count.
D16	W	F3SUV	Non FoMoCo Alternative Energy Commercial/Fleet SUV unit count questionable. Bucket 2464 has an unreasonable figure, units are greater than 3,000. Verify unit count.
A57	SS	F3SUV	TOTAL FORD LIGHT RETAIL SUV UNITS OUT OF BALANCE + 3044 + 3394 + 2184
Deleted:			+ 3004 + 3154 + 2194
+ 3104			+ 3014 + 2174 + 3024 + 13004
			COMPARED TO BUCKET 8004

V71	SS	F3SUV	TOTAL LINCOLN RETAIL SUV UNITS OUT OF BALANCE + 3234 + 3254 + 3324	
			+ 3444 + 3304 + 3264	COMPARED TO BUCKET 3274
A67	SS	F3SUV	TOTAL RETAIL SUV UNITS OUT OF BALANCE + 8004 + 3274 + 2224	
				COMPARED TO BUCKET 8484
A74	SS	F3SUV	TOTAL COMMERCIAL/FLEET SUV RETAIL UNITS OUT OF BALAN + 2314 + 2324	ICE
			<del>-v-</del> ·	COMPARED TO BUCKET 8664
A78	SS	F3SUV	TOTAL NEW SUV (GAS & DIESEL) UNITS OUT OF BALANCE + 8484 + 8664	COMPARED TO BUCKET 8114
A90	SS	F3SUV	TOTAL FORD ALTERNATIVE ENERGY RETAIL SUV UNITS OUT O	
			+3484 +3194 +2394 +3314 +2374	
			+3434 +2384	COMPARED TO BUCKET 8034
G63	SS	F3SUV	TOTAL LINCOLN ALTERNATIVE ENERGY RETAIL SUV UNITS OL +3964 +3464 +3734 +3544 +3454	IT OF BALANCE (WITHIN +/-\$10)
				COMPARED TO BUCKET 3384
A93	SS	F3SUV	TOTAL ALTERNATIVE ENERGY RETAIL SUV UNITS OUT OF BAL +8034 +3384 +2444	ANCE (WITHIN +/-\$10)
				COMPARED TO BUCKET 8494
G87	SS	F3SUV	TOTAL ALTERNATIVE ENERGY COMMERCIAL/FLEET SUV UNITS +2454 +2464	S OUT OF BALANCE (WITHIN +/-\$10)
				COMPARED TO BUCKET 8674
G90	SS	F3SUV	TOTAL NEW ALTERNATIVE ENERGY SUV UNITS OUT OF BALAN +8494 +8674	NCE (WITHIN +/-\$10)
				COMPARED TO BUCKET 8964
G93	SS	F3SUV	TOTAL NEW SUV VEHICLE UNITS OUT OF BALANCE (WITHIN +/ +8114 +8964	-\$10)
				COMPARED TO BUCKET 8384
A11	W	F3SUV	Edge gross questionable.  Bucket 3047 divided by bucket 3044 per unit is less than (\$1500) or verify unit counts and gross dollars.	greater than \$15,000
N68	W	F3SUV	ESCAPE gross questionable.  Bucket 3007 divided by bucket 3004 per unit is less than (\$1500) or giverify unit counts and gross dollars.	reater than \$15,000
N74	W	F3SUV	Explorer gross questionable.  Bucket 3017 divided by bucket 3014 per unit is less than (\$1500) or giverify unit counts and gross dollars.	reater than \$15,000
N73	W	F3SUV	Expedition gross questionable.  Bucket 3027 divided by bucket 3024 per unit is less than (\$1500) or giverify unit counts and gross dollars.	reater than \$15,000
N65	W	F3SUV	Bronco Sport gross questionable.  Bucket 3397 divided by bucket 3394 per unit is less than (\$1500) or giverify unit counts and gross dollars.	reater than \$15,000

N66	W	F3SUV	Bronco gross questionable.  Bucket 3157 divided by bucket 3154 per unit is less than (\$1500) or greater than \$15,000 Verify unit counts and gross dollars.
A08	W	F3SUV	TBD Ford SUV #1 gross questionable.  Bucket 2177 divided by bucket 2174 per unit is less than (\$1500) or greater than \$15,000 Verify unit counts and gross dollars.
A33	W	F3SUV	Everest (PRCCA Only) gross questionable.  Bucket 13007 divided by bucket 13004 per unit is less than (\$1500) or greater than \$15,000 Verify unit counts and gross dollars.
A61	W	F3SUV	Territory (Mexico Only) gross questionable.  Bucket 2187 divided by bucket 2184 per unit is less than (\$1500) or greater than \$15,000  Verify unit counts and gross dollars.
A84	W	F3SUV	Ford Discontinued SUV gross questionable.  Bucket 2197 divided by bucket 2194 per unit is less than (\$1500) or greater than \$15,000  Verify unit counts and gross dollars.
N95	W	F3SUV	Navigator gross questionable.  Bucket 3237 divided by bucket 3234 per unit is less than (\$1500) or greater than \$15,000 Verify unit counts and gross dollars.
A18	W	F3SUV	Lincoln Nautilus gross questionable.  Bucket 3447 divided by bucket 3444 per unit is less than (\$1500) or greater than \$15,000 Verify unit counts and gross dollars.
N63	W	F3SUV	Lincoln Aviator gross questionable.  Bucket 3257 divided by bucket 3254 per unit is less than (\$1500) or greater than \$15,000 Verify unit counts and gross dollars.
N49	W	F3SUV	Lincoln Corsair gross questionable.  Bucket 3307 divided by bucket 3304 per unit is less than (\$1500) or greater than \$15,000 Verify unit counts and gross dollars.
N82	W	F3SUV	TBD LINCOLN SUV #1 gross questionable. Bucket 3327 divided by bucket 3324 per unit is less than (\$1500) or greater than \$15,000 Verify unit counts and gross dollars.
A85	W	F3SUV	LINCOLN DISCONTINUED SUV gross questionable.  Bucket 3267 divided by bucket 3264 per unit is less than (\$1500) or greater than \$15,000 Verify unit counts and gross dollars.
A96	W	F3SUV	Non FoMoCo SUV gross questionable. Bucket 2227 divided by bucket 2224 per unit is less than (\$1500) or greater than \$15,000 Verify unit counts and gross dollars.
D19	W	F3SUV	FoMoCo Commercial/Fleet SUV gross questionable.  Bucket 2317 divided by bucket 2314 per unit is less than (\$1500) or greater than \$15,000 Verify unit counts and gross dollars.
D20	W	F3SUV	Non FoMoCo Commercial/Fleet SUV gross questionable. Bucket 2327 divided by bucket 2324 per unit is less than (\$1500) or greater than \$15,000 Verify unit counts and gross dollars.
E67	W	F3SUV	Escape (PHEV) gross questionable.  Bucket 3487 divided by bucket 3484 per unit is less than (\$1500) or greater than \$15,000.  Verify unit count and gross dollars.
E68	W	F3SUV	Escape Hybrid gross questionable.  Bucket 3317 divided by bucket 3314 per unit is less than (\$1500) or greater than \$15,000.  Verify unit count and gross dollars.
E69	W	F3SUV	Explorer Hybrid gross questionable.  Bucket 3437 divided by bucket 3434 per unit is less than (\$1500) or greater than \$15,000.  Verify unit count and gross dollars.

E71	W	F3SUV	Mustang Mach-E gross questionable. Bucket 3197 divided by bucket 3194 per unit is less than (\$1500) or greater than \$15,000. Verify unit count and gross dollars.
D21	W	F3SUV	TBD Ford Alternative Energy SUV #1 gross questionable. Bucket 2377 divided by bucket 2374 per unit is less than (\$1500) or greater than \$15,000. Verify unit count and gross dollars.
D25	W	F3SUV	TBD Ford Alternative Energy SUV #2 gross questionable.  Bucket 2387 divided by bucket 2384 per unit is less than (\$1500) or greater than \$15,000.  Verify unit count and gross dollars.
D26	W	F3SUV	Ford Discontinued Alternative Energy SUV gross questionable. Bucket 2397 divided by bucket 2394 per unit is less than (\$1500) or greater than \$15,000. Verify unit count and gross dollars.
E75	W	F3SUV	Lincoln Corsair (PHEV) gross questionable. Bucket 3967 divided by bucket 3964 per unit is less than (\$1500) or greater than \$15,000. Verify unit count and gross dollars.
E76	W	F3SUV	Lincoln Aviator (PHEV) gross questionable.  Bucket 3547 divided by bucket 3544 per unit is less than (\$1500) or greater than \$15,000.  Verify unit count and gross dollars.
E77	W	F3SUV	Lincoln Nautilus Hybrid gross questionable.  Bucket 3467 divided by bucket 3464 per unit is less than (\$1500) or greater than \$15,000. Verify unit count and gross dollars.
E78	W	F3SUV	TBD Lincoln Alternative Energy SUV #2 gross questionable. Bucket 3457 divided by bucket 3454 per unit is less than (\$1500) or greater than \$15,000. Verify unit count and gross dollars.
E79	W	F3SUV	Lincoln Discontinued Alternative Energy SUV gross questionable.  Bucket 3737 divided by bucket 3734 per unit is less than (\$1500) or greater than \$15,000. Verify unit count and gross dollars.
D27	W	F3SUV	Non FoMoCo Alternative Energy SUV gross questionable.  Bucket 2447 divided by bucket 2444 per unit is less than (\$1500) or greater than \$15,000.  Verify unit count and gross dollars.
D29	W	F3SUV	Ford Motor Company Alternative Energy Commercial/Fleet SUV gross questionable. Bucket 2457 divided by bucket 2454 per unit is less than (\$1500) or greater than \$15,000. Verify unit count and gross dollars.
D30	W	F3SUV	Non FoMoCo Alternative Energy Commercial/Fleet SUV gross questionable. Bucket 2467 divided by bucket 2464 per unit is less than (\$1500) or greater than \$15,000. Verify unit count and gross dollars.
A59 Deleted: + 3107	SS	F3SUV	TOTAL FORD RETAIL SUV GROSS OUT OF BALANCE (WITHIN +/- \$10) +3047 + 3157 +3007 + 2177 + 3017 + 13007 + 3027 + 2187 + 3397 + 2197
			COMPARED TO BUCKET 8007
N33	SS	F3SUV	TOTAL LINCOLN RETAIL SUV GROSS OUT OF BALANCE (WITHIN+/-\$10) + 3237
			COMPARED TO BUCKET 3277
A69	SS	F3SUV	TOTAL RETAIL SUV GROSS OUT OF BALANCE GREATER THAN \$10 + 8007 + 3277 + 2227
			COMPARED TO BUCKET 8487

COMPARED TO BUCKET 8487

A76	SS	F3SUV	TOTAL COMMERCIAL/FLEET SUV GROSS OUT OF BALANCE (WI + 2317 + 2327	THIN +/- \$10)
			+ 2321	COMPARED TO BUCKET 8667
A80	SS	F3SUV	TOTAL NEW SUV (GAS & DIESEL) GROSS OUT OF BALANCE (WI	THIN +/- \$10)
			+ 8487 + 8667 + 2337	COMPARED TO BUCKET 8117
A92	SS	F3SUV	TOTAL FORD ALTERNATIVE ENERGY RETAIL SUV GROSS OUT +3487 +3197 +2397	OF BALANCE (WITHIN +/-\$10)
			+3317 +2377 +3437 +2387	COMPARED TO BUCKET 8037
G65	SS	F3SUV	TOTAL LINCOLN ALTERNATIVE ENERGY RETAIL SUV GROSS OF +3967 +3467 +3737 +3547 +3457	JT OF BALANCE (WITHIN +/-\$10)
			+5341 +5451	COMPARED TO BUCKET 3387
A95	SS	F3SUV	TOTAL ALTERNATIVE ENERGY RETAIL SUV GROSS OUT OF BAI +8037 +3387 +2447	LANCE (WITHIN +/-\$10)
				COMPARED TO BUCKET 8497
G89	SS	F3SUV	TOTAL ALTERNATIVE ENERGY COMMERCIAL/FLEET SUV GROS +2457 +2467	S OUT OF BALANCE (WITHIN +/-\$10)
				COMPARED TO BUCKET 8677
G92	SS	F3SUV	TOTAL NEW ALTERNATIVE ENERGY SUV GROSS OUT OF BALA +8497 +8677 +2507	NCE (WITHIN +/-\$10)
				COMPARED TO BUCKET 8967
G95	SS	F3SUV	TOTAL NEW SUV VEHICLE GROSS OUT OF BALANCE (WITHIN + +8117 +8967 +2667	/-\$10)
				COMPARED TO BUCKET 8387
A38	SS	F3SUV	Edge sales Bucket 3046 without units Bucket 3044 or vice versa. Sale are missing. Cannot show sales money without units or vice versa. No (Dealer trades gross only - are reflected in account 4640).	
V36	SS	F3SUV	ESCAPE sales Bucket 3006 without units Bucket 3004 or vice versa. Cannot show sales money without units or vice versa. MUST ENTER (Dealer trades gross only - are reflected in account 4640).	_
V47	SS	F3SUV	Explorer sales Bucket 3016 without units Bucket 3014 or vice versa. Scannot show sales money without units or vice versa. MUST ENTER (Dealer trades - gross only - are reflected in account 4640).	_
V46	SS	F3SUV	Expedition sales Bucket 3026 without units Bucket 3024 or vice versa Cannot show sales money without units or vice versa. MUST ENTER (Dealer trades - gross only - are reflected in account 4640).	9
X52	SS	F3SUV	Bronco Sport sales Bucket 3396 without units Bucket 3394 or vice ver Cannot show sales money without units or vice versa. MUST ENTER (Dealer trades - gross only - are reflected in account 4640).	<del>-</del>
X58	SS	F3SUV	Bronco sales Bucket 3156 without units Bucket 3154 or vice versa. S Cannot show sales money without units or vice versa. MUST ENTER (Dealer trades - gross only - are reflected in account 4640).	9
A62	SS	F3SUV	TBD Ford SUV #1 sales Bucket 2176 without units Bucket 2174 or vice are missing. Cannot show sales money without units or vice versa. M (Dealer trades gross only - are reflected in account 4640).	

V23	SS	F3SUV	Everest (PRCCA Only) sales Bucket 13006 without units Bucket 13004 or vice versa. Sales dollars and/or units are missing. Cannot show sales money without units or vice versa. MUST ENTER unit counts and sales dollars (Dealer trades gross only - are reflected in account 4640).
V14	SS	F3SUV	Territory (Mexico Only) sales Bucket 2186 without units Bucket 2184 or vice versa. Sales dollars and/or units are missing. Cannot show sales money without units or vice versa. MUST ENTER unit counts and sales dollars (Dealer trades gross only - are reflected in account 4640).
V17	SS	F3SUV	Ford Discontinued SUV sales Bucket 2196 without units Bucket 2194 or vice versa. Sales dollars and/or units are missing. Cannot show sales money without units or vice versa. MUST ENTER unit counts and sales dollars (Dealer trades gross only - are reflected in account 4640).
V67	SS	F3SUV	Navigator sales Buckets 3236 without units Bucket 3234 or vice versa. Sales dollars and/or units are missing. Cannot show sales money without units or vice versa. MUST ENTER unit counts and sales dollars. (Dealer trades - gross only - are reflected in account 4640).
A02	SS	F3SUV	Lincoln Nautilus Sales Bucket 3446 Without units Bucket 3444 or vice versa. Sales dollars and/or units are missing. Cannot show sales money without units or vice versa. MUST ENTER unit counts and sales dollars (Dealer trades gross only - are reflected in account 4640).
V87	SS	F3SUV	Lincoln Aviator sales Bucket 3256 without units Bucket 3254 or vice versa. Sales dollars and/or units are missing. Cannot show sales money without units or vice versa. MUST ENTER unit counts and sales dollars (Dealer trades gross only - are reflected in account 4640).
V90	SS	F3SUV	Lincoln Corsair sales Bucket 3306 without units Bucket 3304 or vice versa. Sales dollars and/or units are missing. Cannot show sales money without units or vice versa. MUST ENTER unit counts and sales dollars (Dealer trades gross only - are reflected in account 4640).
V96	SS	F3SUV	TBD LINCOLN SUV #1 sales Bucket 3326 without units Bucket 3324 or vice versa. Sales dollars and/or units are missing. Cannot show sales money without units or vice versa. MUST ENTER unit counts and sales dollars (Dealer trades gross only - are reflected in account 4640).
V86	SS	F3SUV	Lincoln Discontinued SUV sales Bucket 3266 without units Bucket 3264 or vice versa. Sales dollars and/or units are missing. Cannot show sales money without units or vice versa. MUST ENTER unit counts and sales dollars (Dealer trades gross only - are reflected in account 4640).
V25	SS	F3SUV	Non FoMoCo SUV sales Bucket 2226 without units Bucket 2224 or vice versa. Sales dollars and/or units are missing. Cannot show sales money without units or vice versa. MUST ENTER unit counts and sales dollars. (Dealer trades gross only - are reflected in account 4640).
V27	SS	F3SUV	FoMoCo Commercial/Fleet SUV sales Bucket 2316 without units Bucket 2314 or vice versa. Sales dollars and/or units are missing. Cannot show sales money without units or vice versa. MUST ENTER unit counts and sales dollars. (Dealer trades - gross only - are reflected in account 4640).
V28	SS	F3SUV	Non FoMoCo Commercial/Fleet SUV sales Bucket 2326 without units Bucket 2324 or vice versa. Sales dollars and/or units are missing. Cannot show sales money without units or vice versa. MUST ENTER unit counts and sales dollars. (Dealer trades - gross only - are reflected in account 4640).
E91	SS	F3SUV	Escape (PHEV) sales Bucket 3486 without units Bucket 3484 or vice versa. Sales dollars and/or units are missing. Cannot show sales money without units or vice versa. MUST ENTER unit counts and sales dollars (Dealer trades gross only - are reflected in account 4640).
E92	SS	F3SUV	Escape Hybrid sales Bucket 3316 without units Bucket 3314 or vice versa. Sales dollars and/or units are missing. Cannot show sales money without units or vice versa. MUST ENTER unit counts and sales dollars (Dealer trades gross only - are reflected in account 4640).
E93	SS	F3SUV	Explorer Hybrid sales Bucket 3436 without units Bucket 3434 or vice versa. Sales dollars and/or units are missing. Cannot show sales money without units or vice versa. MUST ENTER unit counts and sales dollars (Dealer trades gross only - are reflected in account 4640).
G25	SS	F3SUV	Mustang Mach-E sales Bucket 3196 without units Bucket 3194 or vice versa. Sales dollars and/or units are missing. Cannot show sales money without units or vice versa. MUST ENTER unit counts and sales dollars (Dealer trades gross only - are reflected in account 4640).
V30	SS	F3SUV	TBD Ford Alternative Energy SUV #1 sales Bucket 2376 without units Bucket 2374 or vice versa. Sales dollars and/or units are missing. Cannot show sales money without units or vice versa. MUST ENTER unit counts and sales dollars (Dealer trades gross only - are reflected in account 4640).
V35	SS	F3SUV	TBD Ford Alternative Energy SUV #2 sales Bucket 2386 without units Bucket 2384 or vice versa. Sales dollars and/or units are missing. Cannot show sales money without units or vice versa. MUST ENTER unit counts and sales dollars

(Dealer trades gross only - are reflected in account 4640).

V39	SS	F3SUV	Ford Discontinued Alternative Energy SUV sales Bucket 2396 without units Bucket 2394 or vice versa. Sales dollars and/or units are missing. Cannot show sales money without units or vice versa. MUST ENTER unit counts and sales dollars (Dealer trades gross only - are reflected in account 4640).
G37	SS	F3SUV	Lincoln Corsair (PHEV) sales Bucket 3966 without units Bucket 3964 or vice versa. Sales dollars and/or units are missing. Cannot show sales money without units or vice versa. MUST ENTER unit counts and sales dollars (Dealer trades gross only - are reflected in account 4640).
G39	SS	F3SUV	Lincoln Aviator (PHEV) sales Bucket 3546 without units Bucket 3544 or vice versa. Sales dollars and/or units are missing. Cannot show sales money without units or vice versa. MUST ENTER unit counts and sales dollars (Dealer trades gross only - are reflected in account 4640).
G09	SS	F3SUV	Lincoln Nautilus Hybrid sales Bucket 3466 without units Bucket 3464 or vice versa. Sales dollars and/ or units are missing. Cannot show sales money without units or vice versa. MUST ENTER unit counts and sales dollars (Dealer trades gross only - are reflected in account 4640).
G11	SS	F3SUV	TBD Lincoln Alternative Energy SUV #2 sales Bucket 3456 without units Bucket 3454 or vice versa. Sales dollars and/ or units are missing. Cannot show sales money without units or vice versa. MUST ENTER unit counts and sales dollars (Dealer trades gross only - are reflected in account 4640).
G13	SS	F3SUV	Lincoln Discontinued Alternative Energy SUV sales Bucket 3736 without units Bucket 3734 or vice versa. Sales dollars and/or units are missing. Cannot show sales money without units or vice versa. MUST ENTER unit counts and sales dollars (Dealer trades gross only - are reflected in account 4640).
V66	SS	F3SUV	Non FoMoCo Alternative Energy SUV sales Bucket 2446 without units Bucket 2444 or vice versa. Sales dollars and/or units are missing. Cannot show sales money without units or vice versa. MUST ENTER unit counts and sales dollars (Dealer trades gross only - are reflected in account 4640).
V74	SS	F3SUV	Ford Motor Company Alternative Energy Commercial/Fleet SUV sales Bucket 2456 without units Bucket 2454 or vice versa. Sales dollars and/or units are missing. Cannot show sales money without units or vice versa. MUST ENTER unit counts and sales dollars (Dealer trades gross only - are reflected in account 4640).
V75	SS	F3SUV	Non FoMoCo Alternative Energy Commercial/Fleet SUV sales Bucket 2466 without units Bucket 2464 or vice versa. Sales dollars and/or units are missing. Cannot show sales money without units or vice versa. MUST ENTER unit counts and sales dollars (Dealer trades gross only - are reflected in account 4640).
A58  Deleted: +3106	SS	F3SUV	TOTAL FORD RETAIL SUV SALES OUT OF BALANCE (WITHIN +/-\$10)  +3046 +3396 +2186  +3006 +3156 +2196  +3016 + 2176  +3026 +13006  COMPARED TO BUCKET 8006
N36	SS	F3SUV	TOTAL LINCOLN RETAIL SUV SALES OUT OF BALANCE (WITHIN+/-\$10) +3236 + 3256 + 3326 + 3446 + 3306 + 3266
A68	SS	F3SUV	COMPARED TO BUCKET 3276  TOTAL RETAIL SUV SALES OUT OF BALANCE (WITHIN +/- \$10)
			+ 8006 + 2226 + 3276 COMPARED TO BUCKET 8486
A75	SS	F3SUV	TOTAL SUV SALES OUT OF BALANCE (WITHIN +/- \$10) + 2316 + 2326
			COMPARED TO BUCKET 8666
A79	SS	F3SUV	TOTAL NEW SUV (GAS & DIESEL) SALES OUT OF BALANCE (WITHIN +/- \$10) + 8486 + 8666
			COMPARED TO BUCKET 8116
A91	SS	F3SUV	TOTAL FORD ALTERNATIVE ENERGY RETAIL SUV SALES OUT OF BALANCE (WITHIN +/-\$10) +3486 +3196 +2396 +3316 +2376
			+3436 +2386 COMPARED TO BUCKET 8036

G64	SS	F3SUV 1	TOTAL LINCOLN	ALTERNATIVE +3966 +3546	ENERGY RI +3466 +3456	ETAIL SUV SALE +3736	S OUT OF BALANCE (WITHIN +/-\$10)
							COMPARED TO BUCKET 3386
A94	SS	F3SUV 1	TOTAL ALTERNA	ATIVE ENERGY +8036		/ SALES OUT OI 2446	F BALANCE (WITHIN +/-\$10)
							COMPARED TO BUCKET 8496
G88	SS	F3SUV 1	TOTAL ALTERNA	ATIVE ENERGY +2456	COMMERCI +2466	AL/FLEET SUV \$	SALES OUT OF BALANCE (WITHIN +/-\$10)
							COMPARED TO BUCKET 8676
G91	SS	F3SUV 1	TOTAL NEW ALT	FERNATIVE ENI +8496	ERGY SUV S +8676	ALES OUT OF E	BALANCE (WITHIN +/-\$10)
							COMPARED TO BUCKET 8966
G94	SS	F3SUV 1	TOTAL NEW SUV	V VEHICLE SAL +8116	ES OUT OF +8966	BALANCE (WITH	HIN +/-\$10)
							COMPARED TO BUCKET 8386

### **Changes Page 3TRK**

#### New:

C14	W	F3TRK TBD Ford Alternative Energy Truck #3 units less than last month's YTD units. Verify unit counts Bucket 2044.
D66	W	F3TRK TBD Ford Alternative Energy Truck #3 unit count questionable.  Bucket 2044 has an unreasonable figure, units are greater than 3,000.  Verify unit count.
N98	W	F3TRK TBD Ford Alternative Energy Truck #3 gross questionable.  Bucket 2047 divided by bucket 2044 per unit is less than (\$1500) or greater than \$15,000.  Verify unit count and gross dollars.
V22	SS	F3TRK TBD Ford Alternative Energy Truck #3 sales Bucket 2046 without units Bucket 2044 or vice versa. Sales dollars and units are missing. Cannot show sales money without units or vice versa. MUST ENTER unit counts and sales dollars and the property of t

#### Revised:

Zevi26	u.				
G60	SS	F3TRK TOTAL FORD ALTERNAT	IVE ENERGY	RETAIL TRUCK (	JNITS OUT OF BALANCE (WITHIN +/-\$10)
		+3514	+3534	+3894	
		+3034	+3654		
		+3214	+2044		COMPARED TO BUCKET 8044
G61	SS	F3TRK TOTAL FORD ALTERNAT	IVE ENERGY	RETAIL TRUCK S	SALES OUT OF BALANCE (WITHIN +/-\$10)
		+3516	+3536	+3896	
		+3036	+3656		
		+3216	+2046		COMPARED TO BUCKET 8046
G62	SS	F3TRK TOTAL FORD ALTERNAT	IVE ENERGY	RETAIL TRUCK (	GROSS OUT OF BALANCE (WITHIN +/-\$10)
		+3517	+3537	+3897	
		+3037	+3657		
		+3217	+2047		COMPARED TO BUCKET 8047

	DEALER P&A CODE SALES CODE MONTH										NTH I
	DEALER MONTH				NEW TRUCKS		SALES CODE  YEAR TO DATE				****
	SALES	GROSS	UNITS	GR PVS	NEW GAS & DIESEL TRUCKS	UN	ITS	GR PVS		SALES	GROSS
1	-		C37		ECONOLINE/CLUB WAGON	3054	D55	N75	3056	V48	3057
2			C51		RANGER	3354	D54	A28	3356	V61	3357
3			C39		F150	3074	D57	N77	3076	V50	3077
4			C30		SUPER DUTY F250-350	3084	D58	N70	3086	V40	3087
5			C70		TRANSIT CONNECT	3114	D61	A82	3116	V83	3117
6			C87		TRANSIT (VAN)	3164	D37	A32	3166	V99	3167
7			C81		MAVERICK	3884	D45	A10	3886	V91	3887
8			C72		TBD FORD TRUCK #2	3914	D63 D64	A30	3916	V85	3917 2097
9			C15 C71		TRANSIT COURIER (MEXICO ONLY)	2094 3124	D64	A31 A83	2096 3126	V13	3127
10 11			C/ I		FORD DISCONTINUED TRUCK	8014	V70	Aos	8016	V84 N34	8017 N38
12			C43		NON FOMOCO LIGHT TRUCKS	3494	D80	N81	3496	V54	3497
13			040		TOTAL LIGHT RETAIL TRUCKS	8994	V07	1401	8996	N07	8997 N19
14			C45		SUPER DUTY F450-600	3564	D82	N84	3566	V56	3567
15			C64		SUPER DUTY F650-750	3574	D83	N64	3576	V60	3577
16			C56		TOTAL FORD MEDIUM RETAIL TRUCKS	3584	V09		3586	N09	3587 <b>N21</b>
17			C52		NON FOMOCO MEDIUM RETAIL TRUCK	3594	D84	N91	3596	V63	3597
18			C65		TOTAL MEDIUM RETAIL TRUCKS	3604	V10		3606	N10	3607 N22
19					TOTAL RETAIL TRUCKS	8974	A40		8976	A41	8977 <b>A42</b>
20			C44		FOMOCO COMMERCIAL/FLEET LIGHT TRUCK	3524	D81	N83	3526	V55	3527
21			C82		NON FOMOCO COMMERCIAL/FLEET LIGHT TRUCK	3414	D85	A77	3416	V81	3417
22					TOTAL COMMERCIAL/FLEET LIGHT TRUCKS	3674	A34		3676	A35	3677 A36
23			C01		FOMOCO COMMERCIAL/FLEET MEDIUM TRUCK	3754	D31	A29	3756	V78	3757
24			C93		NON FOMOCO COMMERCIAL/FLEET MEDIUM TRUCK	3764	E15	A24	3766	V95	3767
25			C94		TOTAL COMMERCIAL/FLEET MEDIUM TRUCKS	3774	A46		3776	A47	3777 A48
26					TOTAL COMMERICAL/FLEET TRUCKS	3784	A49		3786	A50	3787 <b>A51</b>
27					TRUCK INCENTIVES (GAS & DIESEL)						3617
28					TOTAL NEW TRUCKS (GAS & DIESEL)	8914	V11		8916	N11	8917 <b>N23</b>
29			F00	1	NEW ALTERNATIVE ENERGY TRUCKS	3514	E 40 l	F70	3516	004	3517
30			E23		F150 HYBRID	3034	E49	E70	3036	G01	3037
31			C98 C99		F150 LIGHTNING (BEV)	3214	D17 D18	N67 N71	3216	V77 V97	3217
33			E25		E-TRANSIT (VAN) (BEV) MAVERICK HYBRID	3534	E51	E72	3536	G26	3537
34			E26		TBD FORD ALTERNATIVE ENERGY TRUCK #2	3654	E52	E73	3656	G26 G04	3657
35			C14		TBD FORD ALTERNATIVE ENERGY TRUCK #2	2044	D66	N98	2046	V22	2047
36			E27		FORD DISCONTINUED ALTERNATIVE ENERGY TRUCK	3894	E53	E74	3896	G29	3897
37					TOTAL FORD ALTERNATIVE ENERGY RETAIL TRUCKS	8044	G60		8046	G61	8047 <b>G62</b>
38			E34		NON FOMOCO ALTERNATIVE ENERGY TRUCK	3474	E59	E80	3476	G15	3477
39					TOTAL ALTERNATIVE ENERGY RETAIL TRUCKS	8984	G66		8986	G67	8987 <b>G68</b>
40			C66		FORD MOTOR CO. ALTERNATIVE ENERGY COMMERCIAL/FLEET TRUCK	3134	D75	N76	3136	G79	3137
41			C67		NON FOMOCO ALTERNATIVE ENERGY COMMERICAL/FLEET TRUCK	3144	D76	N93	3146	G80	3147
42					TOTAL ALTERNATIVE ENERGY COMMERCIAL/FLEET TRUCKS	3184	G83		3186	G84	3187 <b>G85</b>
43					TRUCK INCENTIVES (ALTERNATIVE ENERGY)						3647
44					TOTAL NEW ALTERNATIVE ENERGY TRUCKS	8904	G69		8906	G70	8907 <b>G71</b>
45			0.55		TRUCK SUBSCRIPTION SERVICE	0.45		1011	louse		2677
46		116	C58		TOTAL NEW TRUCKS	8454	G46	Q14	8456	G47	8457 <b>G48</b>
47	0.1.55	MONTH		00 5 1	MEMO: TOTAL MODEL E	<b>—</b>		00	YTD	04150	00000
48	SALES	GROSS	UNITS	GR PVS	MUSTANIC MACUE	2244	ITS	GR PVS	2246	SALES	GROSS 2247
49 50					MUSTANG MACH-E	2264			2246		2247
50 51					F150 LIGHTNING	2274			2276		2277
51					E-TRANSIT TRD MODEL E VEHICLE #1	2004			2006		2007
53					TBD MODEL E VEHICLE #1  TBD MODEL E VEHICLE #2				2006		2077
54					TOTAL MODEL E VEHICLES	2364			2366		2367 A06
55					TOTAL PUBLIC CHARGING						1333
56					TOTAL MODEL E						2757 A07
57	MODEL E			lcc	OST 0113						
58	ASSETS	EQU	IPMENT		EPRECIATION ( 0114	5					
59		MONTH							YTD		
60	SALES	GROSS	UNITS	GR PVS	MEMO: USED EV CPO	UN	ITS	GR PVS		SALES	GROSS
61					FBA EV CAR	4194			4196		4197
					FBA EV SUV/TRUCK 47				4796		4797

C37	W	F3TRK	Econoline/Club Wagon YTD units less than last month's YTD units. Verify unit counts Bucket 3054.	
C51	W	F3TRK	Ranger YTD units less than last month's YTD units. Verify unit counts Bucket 3354.	
C39	W	F3TRK	F150 YTD units less than last month's YTD units. Verify unit counts Bucket 3074.	
C30	W	F3TRK	Super Duty F250-350 YTD units less than last month's YTD units. Verify unit counts Bucket 3084.	
C70	W	F3TRK	Transit Connect YTD units less than last month's YTD units. Verify unit counts Bucket 3114.	
C87	W	F3TRK	Transit (Van) YTD units less than last month's YTD units. Verify unit counts Bucket 3164.	
C81	W	F3TRK	Maverick units less than last month's YTD units. Verify unit counts Bucket 3884.	
C72	W	F3TRK	TBD Ford Truck #2 units less than last month's YTD units. Verify unit counts Bucket 3914.	
C15	W	F3TRK	Transit Courier (Mexico Only) units less than last month's YTD units. Verify unit counts Bucket 2094.	
C71	W	F3TRK	Ford Discontinued Truck YTD units less than last month's YTD units. Verify unit counts Bucket 3124	
C43	W	F3TRK	Non FoMoCo Light Truck YTD units less than last month's YTD units. Verify unit counts Bucket 3494.	
C45	W	F3TRK	Super Duty F450-600 YTD units less than last month's YTD units. Verify unit counts Bucket 3564	
C64	W	F3TRK	Super Duty F650-750 YTD units less than last month's YTD units. Verify unit counts Bucket 3574.	
C56	W	F3TRK	TOTAL FORD MEDIUM RETAIL TRUCK UNITS (BUCKET 3582) FOR THE MONTH LESS THAN (50) OR GREATER THAN 900.	
C52	W	F3TRK	Non FoMoCo Medium Retail Truck YTD units less than last month's YTD units. Verify unit counts Bucket 3594.	
C65	W	F3TRK	TOTAL MEDIUM/OTHER RETAIL TRUCK UNITS (BUCKET 3602) FOR THE MONTH LESS THAN (10) OR GREATER THAN 900.	
C44	W	F3TRK	FoMoCo Commercial/Fleet Light Trucks YTD units less than last month's YTD units. Verify unit counts Bucket 3524.	
C82	W	F3TRK	Non FoMoCo Commercial/Fleet Light Trucks YTD units less than last month's YTD units. Verify unit counts Bucket 3414.	
C01	W	F3TRK	FoMoCo Commercial/Fleet Medium Truck YTD units less than last month's YTD units. Verify unit counts Bucket 3754.	
C93	W	F3TRK	Non FoMoCo Commercial/Fleet Medium Truck YTD units less than last month's YTD units. Verify unit counts Bucket 3764.	
C94	W	F3TRK	TOTAL COMMERCIAL/FLEET MEDIUM TRUCK UNITS (BUCKET 3772) FOR THE MONTH LESS THAN (10) OR GREATER THAN 900.	
E23	W	F3TRK	F150 Hybrid units less than last month's YTD units. Verify unit counts Bucket 3514.	
C98	W	F3TRK	F150 Lightning (BEV) units less than last month's YTD units. Verify unit counts Bucket 3034.	
C99	W	F3TRK	E-Transit units less than last month's YTD units. Verify unit counts Bucket 3214.	
E25	W	F3TRK	Maverick Hybrid units less than last month's YTD units. Verify unit counts Bucket 3534.	
E26	W	F3TRK	TBD Ford Alternative Energy Truck #2 units less than last month's YTD units. Verify unit counts Bucket 3654.	
C14	W	F3TRK	TBD Ford Alternative Energy Truck #3 units less than last month's YTD units. Verify unit counts Bucket 2044.	
E27	W	F3TRK	Ford Discontinued Alternative Energy Trucks units less than last month's YTD units. Verify unit counts Bucket 3894.	
E34	W	F3TRK	Non FoMoCo Alternative Energy Trucks units less than last month's YTD units. Verify unit counts Bucket 3474.	
C66	W	F3TRK	Ford Motor Company Alternative Energy Commercial/Fleet Truck units less than last month's YTD units. Verify unit counts Bucket 3134.	
C67	W	F3TRK	Non FoMoCo Alternative Energy Commercial/Fleet Truck units less than last month's YTD units. Verify unit counts Bucket 3144.	
C58	W	F3TRK	TOTAL NEW TRUCK UNITS (BUCKET 8452) FOR THE MONTH LESS THAN (10) OR GREATER THAN 900.	
D55	W	F3TRK	Econoline/Club Wagon unit count questionable.  Bucket 3054 has an unreasonable figure, units are greater than 3000  Verify unit count.	

			rage STAN Addit Rules
D54	W	F3TRK	Ranger unit count questionable.  Bucket 3354 has an unreasonable figure, units are greater than 3000  Verify unit count.
D57	W	F3TRK	F150 unit count questionable.  Bucket 3074 has an unreasonable figure, units are greater than 3000  Verify unit count.
D58	W	F3TRK	Super Duty F250-350 unit count questionable.  Bucket 3084 has an unreasonable figure, units are greater than 3000  Verify unit count.
D61	W	F3TRK	Transit Connect unit count questionable.  Bucket 3114 has an unreasonable figure, units are greater than 3000  Verify unit count.
D37	W	F3TRK	Transit (Van) unit count questionable.  Bucket 3164 has an unreasonable figure, units are greater than 3000  Verify unit count.
D45	W	F3TRK	Maverick unit count questionable.  Bucket 3884 has an unreasonable figure, units are greater than 3000  Verify unit count.
D63	W	F3TRK	TBD Ford Truck #2 unit count questionable.  Bucket 3914 has an unreasonable figure, units are greater than 3000  Verify unit count.
D64	W	F3TRK	Transit Courier (Mexico Only) unit count questionable.  Bucket 2094 has an unreasonable figure, units are greater than 3000  Verify unit count.
D62	W	F3TRK	Ford Discontinued Truck unit count questionable.  Bucket 3124 has an unreasonable figure, units are greater than 3000  Verify unit count.
D80	W	F3TRK	Non FoMoCo Light Truck unit count questionable.  Bucket 3494 has an unreasonable figure, units are greater than 3000  Verify unit count.
D82	W	F3TRK	Super Duty F450-600 unit count questionable.  Bucket 3564 has an unreasonable figure, units are greater than 3000  Verify unit count.
D83	W	F3TRK	Super Duty F650-750 unit count is questionable.  Bucket 3574 has an unreasonable figure, units are greater than 3000  Verify unit count.
D84	W	F3TRK	Non FoMoCo Medium Retail Truck unit count is questionable.  Bucket 3594 has an unreasonable figure, units are greater than 3000  Verify unit count.
D81	W	F3TRK	FoMoCo Commercial/Fleet Light Truck units (Bucket 3524) Has unreasonable figure, units are greater than 3,000 Verify unit count.
D85	W	F3TRK	Non FoMoCo Commercial/Fleet Light Truck units (Bucket 3414) Has unreasonable figure, units are greater than 3,000 Verify unit count.
D31	W	F3TRK	FoMoCo Commercial/Fleet Medium Truck unit count is questionable.  Bucket 3754 has an unreasonable figure, units are greater than 3000  Verify unit count.
E15	W	F3TRK	Non FoMoCo Commercial/Fleet Medium Truck unit count is questionable.  Bucket 3764 has an unreasonable figure, units are greater than 3000  Verify unit count.
E49	W	F3TRKA	F150 Hybrid unit count questionable.  Bucket 3514 has an unreasonable figure, units are greater than 3,000.  Verify unit count.
D17	W	F3TRK	F150 Lightning (BEV) unit count questionable. Bucket 3034 has an unreasonable figure, units are greater than 3,000. Verify unit count.

D18	W	F3TRK	E-Transit unit count questionable.  Bucket 3214 has an unreasonable figure, units are greater than 3,000.  Verify unit count.			
E51	W	F3TRK	Maverick Hybrid unit count questionable. Bucket 3534 has an unreasonable figure, units are greater than 3,000. Verify unit count.			
E52	W	F3TRK	TBD Ford Alternative Energy Truck #2 unit count questionable. Bucket 3654 has an unreasonable figure, units are greater than 3,000. Verify unit count.			
D66	W	F3TRK	TBD Ford Alternative Energy Truck #3 unit count questionable.  Bucket 2044 has an unreasonable figure, units are greater than 3,000.  Verify unit count.			
E53	W	F3TRK	Ford Discontinued Alternative Energy Truck unit count questionable. Bucket 3894 has an unreasonable figure, units are greater than 3,000. Verify unit count.			
E59	W	F3TRK	Non FoMoCo Alternative Energy Trucks unit count questionable.  Bucket 3474 has an unreasonable figure, units are greater than 2,000.  Verify unit count.			
D75	W	F3TRK	Ford Motor Company Alternative Energy Commercial/Fleet Trucks unit count que Bucket 3134 has an unreasonable figure, units are greater than 3,000. Verify unit count.	Ford Motor Company Alternative Energy Commercial/Fleet Trucks unit count questionable. Bucket 3134 has an unreasonable figure, units are greater than 3,000.		
D76	W	F3TRK	Non FoMoCo Alternative Energy Commercial/Fleet Truck unit count questionable. Bucket 3144 has an unreasonable figure, units are greater than 3,000. Verify unit count.			
N34	SS	F3TRK	TOTAL FORD LIGHT RETAIL TRUCK SALES OUT OF BALANCE (WITHIN +/-\$10) +3056 +3116 + 2096 + 3356 +3166 + 3126 +3076 +3886 +3086 +3916  COMPARED T	O BUCKET 8016		
N07	SS	F3TRK	TOTAL LIGHT RETAIL TRUCK SALES OUT OF BALANCE (WITHIN +/- \$10) + 8016 + 3496			
			COMPARED T	O BUCKET 8996		
N09	SS	F3TRK	TOTAL FORD COMMERCIAL RETAIL TRUCK SALES OUT OF BALANCE (WITHIN +/- \$1 + 3566 + 3576	0)		
			COMPARED T	O BUCKET 3586		
N10	SS	F3TRK	TOTAL COMMERCIAL RETAIL TRUCK SALES OUT OF BALANCE (WITHIN +/- \$10) + 3586 + 3596	CO DUCKET 2000		
A41	SS	F3TRK	TOTAL RETAIL TRUCKS SALES OUT OF BALANCE (WITHIN +/- \$10)	O BUCKET 3606		
7			+ 8996 + 3606			
			COMPARED T	O BUCKET 8976		
A35	SS	F3TRK	TOTAL COMMERCIAL/FLEET LIGHT TRUCK SALES OUT OF BALANCE (WITHIN +/- \$1 + 3526 + 3416	0)		
				O BUCKET 3676		
A47	SS	F3TRK	TOTAL COMMERCIAL/FLEET MEDIUM TRUCK SALES OUT OF BALANCE (WITHIN +/- S + 3756 + 3766	\$10) O BUCKET 3776		
A50	SS	F3TRK	TOTAL FLEET TRUCK SALES OUT OF BALANCE (WITHIN +/- \$10) + 3676	O BUCKET 3776		
			+ 3776	O BUCKET 3786		
N11	SS	F3TRK	TOTAL NEW TRUCK (GAS & DIESEL) SALES OUT OF BALANCE (WITHIN +/- \$10)			
			+ 8976 + 3786 COMPARED T	O BUCKET 8916		

N38	SS	F3TRK	TOTAL FORD LIGHT RETAIL TRUCK GROSS OUT OF BALANCE (WITHIN +/- \$10) + 3057 + 3117 + 2097 + 3357 + 3167 + 3127 + 3077 + 3887 + 3087 + 3917	
			COMPARED TO BUCKET 8017	
N19	SS	F3TRK	TOTAL LIGHT RETAIL TRUCK GROSS OUT OF BALANCE GREATER THAN \$10 + 8017 + 3497	
			COMPARED TO BUCKET 8997	
N21	SS	F3TRK	TOTAL FORD COMMERCIAL RETAIL TRUCK GROSS OUT OF BALANCE GREATER THAN \$10	
			+3567 + 3577 COMPARED TO BUCKET 3587	
N22	SS	F3TRK	TOTAL COMMERCIAL RETAIL TRUCK GROSS OUT OF BALANCE (WITHIN +/- \$10) + 3587 + 3597	
			COMPARED TO BUCKET 3607	
A42	SS	F3TRK	TOTAL RETAIL TRUCKS GROSS OUT OF BALANCE (WITHIN +/- \$10) + 8997 + 3607	
			COMPARED TO BUCKET 8977	
A36	SS	F3TRK	TOTAL COMMERCIAL/FLEET LIGHT TRUCK GROSS OUT OF BALANCE (WITHIN +/- \$10) + 3527 + 3417	
			COMPARED TO BUCKET 3677	
A48	SS	F3TRK	TOTAL COMMERCIAL/FLEET MEDIUM TRUCK GROSS OUT OF BALANCE (WITHIN +/- \$10) + 3757 + 3767	
			COMPARED TO BUCKET 3777	
A51	SS	F3TRK	TOTAL FLEET TRUCK GROSS OUT OF BALANCE (WITHIN +/- \$10) + 3677 + 3777	
			COMPARED TO BUCKET 3787	
N23	SS	F3TRK	TOTAL NEW TRUCK GROSS OUT OF BALANCE (WITHIN +/- \$10) + 8977 + 3787 + 3617 COMPARED TO BUCKET 8917	
N75	W	F3TRK	Econoline/Club Wagon gross questionable.	
	••		Bucket 3057 divided by bucket 3054 per unit is less than (\$1500) or greater than \$15,000 Verify unit counts and gross dollars.	
A28	W	F3TRK	Ranger gross questionable.  Bucket 3357 divided by bucket 3354 per unit is less than (\$1500) or greater than \$15,000  Verify unit counts and gross dollars.	
N77	W	F3TRK	F150 gross questionable.  Bucket 3077 divided by bucket 3074 per unit is less than (\$1500) or greater than \$15,000  Verify unit counts and gross dollars.	
N70	W	F3TRK	Super Duty F250-350 gross questionable.  Bucket 3087 divided by bucket 3084 per unit is less than (\$1500) or greater than \$15,000  Verify unit counts and gross dollars.	
A82	W	F3TRK	Transit Connect gross questionable.  Bucket 3117 divided by bucket 3114 per unit is less than (\$1500) or greater than \$15,000 Verify unit counts and gross dollars.	
A32	W	F3TRK	Transit (Van) gross questionable.  Bucket 3167 divided by bucket 3164 per unit is less than (\$1500) or greater than \$15,000  Verify unit counts and gross dollars.	
A10	W	F3TRK	Maverick gross questionable.  Bucket 3887 divided by bucket 3884 per unit is less than (\$1500) or greater than \$15,000  Verify unit counts and gross dollars.	
A30	W	F3TRK	TBD Ford Truck #2 gross questionable.  Bucket 3917 divided by bucket 3914 per unit is less than (\$1500) or greater than \$15,000  Verify unit counts and gross dollars.	

A31	W	F3TRK	Transit Courier (Mexico Only) gross questionable.  Bucket 2097 divided by bucket 2094 per unit is less than (\$1500) or greater than \$15,000 Verify unit counts and gross dollars.	
A83	W	F3TRK	Ford Discontinued Truck gross questionable.  Bucket 3127 divided by bucket 3124 per unit is less than (\$1500) or greater than \$15,000  Verify unit counts and gross dollars.	
N81	W	F3TRK	Non FoMoCo Light Truck gross questionable.  Bucket 3497 divided by bucket 3494 per unit is less than (\$1500) or greater than \$15,000 Verify unit counts and gross dollars.	
N84	W	F3TRK	Super Duty F450-600 gross questionable.  Bucket 3567 divided by bucket 3564 per unit is less than (\$1500) or greater than \$15,000 Verify unit counts and gross dollars.	
N64	W	F3TRK	Super Duty F650-750 gross is questionable.  Bucket 3577 divided by bucket 3574 per unit is less than (\$1500) or greater than \$15,000  Verify unit counts and gross dollars.	
N91	W	F3TRK	Non FoMoCo Medium Commercial Retail Truck gross is questionable.  Bucket 3597 divided by bucket 3594 per unit is less than (\$1500) or greater than \$15,000  Verify unit counts and gross dollars.	
N83	W	F3TRK	FoMoCo Fleet light truck gross questionable.  Bucket 3527 divided by bucket 3524 per unit is less than (\$1500) or greater than \$15,000  Verify unit counts and gross dollars.	
A77	W	F3TRK	Non FoMoCo Commercial/Fleet light truck gross questionable.  Bucket 3417 divided by bucket 3414 per unit is less than (\$1500) or greater than \$15,000  Verify unit counts and gross dollars.	
A29	W	F3TRK	FoMoCo Commercial/Fleet Medium Truck gross is questionable.  Bucket 3757 divided by bucket 3754 per unit is less than (\$1500) or greater than \$15,000  Verify unit counts and gross dollars.	
A24	W	F3TRK	Non FoMoCo Commercial/Fleet Medium Truck gross is questionable.  Bucket 3767 divided by bucket 3764 per unit is less than (\$1500) or greater than \$15,000  Verify unit counts and gross dollars.	
E70	W	F3TRK	F150 Hybrid gross questionable.  Bucket 3517 divided by bucket 3514 per unit is less than (\$1500) or greater than \$15,000.  Verify unit count and gross dollars.	
N67	W	F3TRK	F150 Lighting (BEV) gross questionable.  Bucket 3037 divided by bucket 3034 per unit is less than (\$1500) or greater than \$15,000.  Verify unit count and gross dollars.	
N71	W	F3TRK	E-Transit gross questionable.  Bucket 3217 divided by bucket 3214 per unit is less than (\$1500) or greater than \$15,000.  Verify unit count and gross dollars.	
E72	W	F3TRK	Maverick Hybrid gross questionable.  Bucket 3537 divided by bucket 3534 per unit is less than (\$1500) or greater than \$15,000.  Verify unit count and gross dollars.	
E73	W	F3TRK	TBD Ford Alternative Energy Truck #2 gross questionable.  Bucket 3657 divided by bucket 3654 per unit is less than (\$1500) or greater than \$15,000.  Verify unit count and gross dollars.	
N98	w	F3TRK	TBD Ford Alternative Energy Truck #3 gross questionable.  Bucket 2047 divided by bucket 2044 per unit is less than (\$1500) or greater than \$15,000.  Verify unit count and gross dollars.	
E74	W	F3TRK	Ford Discontinued Alternative Energy Trucks gross questionable.  Bucket 3897 divided by bucket 3894 per unit is less than (\$1500) or greater than \$15,000.  Verify unit count and gross dollars.	
E80	W	F3TRK	Non FoMoCo Alternative Energy Trucks gross questionable.  Bucket 3477 divided by bucket 3474 per unit is less than (\$1500) or greater than \$15,000.  Verify unit count and gross dollars.	
N76	W	F3TRK	Ford Motor Company Alternative Energy Commercial/Fleet Truck gross questionable.  Bucket 3137 divided by bucket 3134 per unit is less than (\$1500) or greater than \$15,000.  Verify unit count and gross dollars.	

N93	W	F3TRK	Non FoMoCo Alternative Energy Commercial/Fleet Truck gross questionable.  Bucket 3147 divided by bucket 3144 per unit is less than (\$1500) or greater than \$15,000.  Verify unit count and gross dollars.
V48	SS	F3TRK	Econoline/Club Wagon sales Bucket 3056 without units Bucket 3054 or vice versa. Sales dollars and/or units are missing. Cannot show sales money without units or vice versa. MUST ENTER unit counts and sales dollars. (Dealer trades - gross only - are reflected in account 4640).
V61	SS	F3TRK	Ranger sales Bucket 3356 without units Bucket 3354 or vice versa. Sales dollars and/or units are missing. Cannot show sales money without units or vice versa. MUST ENTER unit counts and sales dollars. (Dealer trades - gross only - are reflected in account 4640).
V50	SS	F3TRK	F150 sales Bucket 3076 without units Bucket 3074 or vice versa. Sales dollars and/or units are missing. Cannot show sales money without units or vice versa. MUST ENTER unit counts and sales dollars. (Dealer trades - gross only - are reflected in account 4640).
V40	SS	F3TRK	Super Duty F250-350 sales Bucket 3086 without units Bucket 3084 or vice versa. Sales dollars and/or units are missing. Cannot show sales money without units or vice versa. MUST ENTER unit counts and sales dollars. (Dealer trades - gross only - are reflected in account 4640).
V83	SS	F3TRK	Transit Connect sales Bucket 3116 without units Bucket 3114 or vice versa. Sales dollars and/or units are missing. Cannot show sales money without units or vice versa. MUST ENTER unit counts and sales dollars (Dealer trades gross only - are reflected in account 4640).
V99	SS	F3TRK	Transit (Van) sales Bucket 3166 without units Bucket 3164 or vice versa. Sales dollars and/or units are missing. Cannot show sales money without units or vice versa. MUST ENTER unit counts and sales dollars (Dealer trades gross only - are reflected in account 4640).
V91	SS	F3TRK	Maverick sales Bucket 3886 without units Bucket 3884 or vice versa. Sales dollars and/or units are missing. Cannot show sales money without units or vice versa. MUST ENTER unit counts and sales dollars (Dealer trades gross only - are reflected in account 4640).
V85	SS	F3TRK	TBD Ford Truck #2 sales Bucket 3916 without units Bucket 3914 or vice versa. Sales dollars and/or units are missing. Cannot show sales money without units or vice versa. MUST ENTER unit counts and sales dollars (Dealer trades gross only - are reflected in account 4640).
V13	SS	F3TRK	Transit Courier (Mexico Only) sales Bucket 2096 without units Bucket 2094 or vice versa. Sales dollars and/or units are missing. Cannot show sales money without units or vice versa. MUST ENTER unit counts and sales dollars (Dealer trades gross only - are reflected in account 4640).
V84	SS	F3TRK	Ford Discontinued Truck sales Bucket 3126 without units Bucket 3124 or vice versa. Sales dollars and/or units are missing. Cannot show sales money without units or vice versa. MUST ENTER unit counts and sales dollars (Dealer trades gross only - are reflected in account 4640).
V54	SS	F3TRK	Non FoMoCo Light Truck sales Bucket 3496 without units Bucket 3494 or vice versa. Sales dollars and/or units are missing. Cannot show sales money without units or vice versa. MUST ENTER unit counts and sales dollars. (Dealer trades gross only - are reflected in account 4640).
V56	SS	F3TRK	Super Duty F450-600 sales Bucket 3566 without units Bucket 3564 or vice versa. Sales dollars and/or units are missing. Cannot show sales money without units or vice versa. MUST ENTER unit counts and sales dollars. (Dealer trades - gross only - are reflected in account 4640).
V60	SS	F3TRK	Super Duty F650-750 sales Bucket 3576 without units Bucket 3574 or vice versa. Sales dollars and/or units are missing. Cannot show sales money without units or vice versa. MUST ENTER unit counts and sales dollars. (Dealer trades - gross only - are reflected in account 4640).
V63	SS	F3TRK	Non FoMoCo Medium Retail Truck sales Bucket 3596 without units Bucket 3594 or vice versa. Sales dollars and/or units are missing. Cannot show sales money without units or vice versa. MUST ENTER unit counts and sales dollars. (Dealer trades - gross only - are reflected in account 4640).
V55	SS	F3TRK	FoMoCo Commercial/Fleet Light Truck sales Bucket 3526 without units Bucket 3524 or vice versa. Sales dollars and/or units are missing. Cannot show sales money without units or vice versa. MUST ENTER unit counts and sales dollars. (Dealer trades - gross only - are reflected in account 4640).
V81	SS	F3TRK	Non FoMoCo Commercial/Fleet Light Truck sales Bucket 3416 without units Bucket 3414 or vice versa. Sales dollars and/or units are missing. Cannot show sales money without units or vice versa. MUST ENTER unit counts and sales dollars. (Dealer trades - gross only - are reflected in account 4640).
V78	SS	F3TRK	FoMoCo Commercial/Fleet Medium Truck sales Bucket 3756 without units Bucket 3754 or vice versa. Sales dollars and/or units are missing. Cannot show sales money without units or vice versa. MUST ENTER unit counts and sales dollars. (Dealer trades - gross only - are reflected in account 4640).
V95	SS	F3TRK	Non FoMoCo Commercial/Fleet Medium Truck sales Bucket 3766 without units Bucket 3764 or vice versa. Sales dollars and/or units are missing. Cannot show sales money without units or vice versa. MUST ENTER unit counts and sales dollars. (Dealer trades - gross only - are reflected in account 4640).

G01	SS	F3TRK	F150 Hybrid sales Bucket 3516 without units Bucket 3514 or vice versa. Sales dollars and/or units are missing. Cannot show sales money without units or vice versa. MUST ENTER unit counts and sales dollars (Dealer trades gross only - are reflected in account 4640).			
V77	SS	F3TRK	F150 Lightning (BEV) sales Bucket 3036 without units Bucket 3034 or vice versa. Sales dollars and/or units are missing. Cannot show sales money without units or vice versa. MUST ENTER unit counts and sales dollars (Dealer trades gross only - are reflected in account 4640).			
V97	SS	F3TRK		Transit sales Bucket 3216 without units Bucket 3214 or vice versa. Sales dollars and/or units are missing. annot show sales money without units or vice versa. MUST ENTER unit counts and sales dollars ealer trades gross only - are reflected in account 4640).		
G26	SS	F3TRK	Maverick Hybrid sales Bucket 3536 without units Bucket 3534 or vice valuits are missing. Cannot show sales money without units or vice versa (Dealer trades gross only - are reflected in account 4640).			
G04	SS	F3TRK	TBD Ford Alternative Energy Truck #2 sales Bucket 3656 without units units are missing. Cannot show sales money without units or vice verse (Dealer trades gross only - are reflected in account 4640).			
V22	SS	F3TRK	TBD Ford Alternative Energy Truck #3 sales Bucket 2046 without	units Bucket 2044 or vice versa. Sales dollars and/o		
			units are missing. Cannot show sales money without units or vic	e versa. MUST ENTER unit counts and sales dollars		
			(Dealer trades gross only - are reflected in account 4640).			
G29	SS	F3TRK	Ford Discontinued Alternative Energy Trucks sales Bucket 3896 without units Bucket 3894 or vice versa. Sales dollars and/or units are missing. Cannot show sales money without units or vice versa. MUST ENTER unit counts and sales dollars (Dealer trades gross only - are reflected in account 4640).			
G15	SS	F3TRK	Non FoMoCo Alternative Energy Truck sales Bucket 3476 without units Bucket 3474 or vice versa. Sales dollars and/or units are missing. Cannot show sales money without units or vice versa. MUST ENTER unit counts and sales dollars (Dealer trades gross only - are reflected in account 4640).			
G79	SS	F3TRK	Ford Motor Company Alternative Energy Commercial/Fleet Truck sales Bucket 3136 without units Bucket 3134 or vice versa. Sales dollars and/or units are missing. Cannot show sales money without units or vice versa. MUST ENTER unit counts and sales dollars (Dealer trades gross only - are reflected in account 4640).			
G80	SS	F3TRK	Non FoMoCo Alternative Energy Commercial/Fleet Truck sales Bucket 3146 without units Bucket 3144 or vice versa. Sales dollars and/or units are missing. Cannot show sales money without units or vice versa. MUST ENTER unit counts and sales dollars (Dealer trades gross only - are reflected in account 4640).			
V70	SS	F3TRK	TOTAL FORD LIGHT RETAIL TRUCK UNITS OUT OF BALANCE  + 3054 + 3114 + 2094 + 3354 + 3164 + 3124 + 3074 + 3884 + 3084 + 3914	OMPARED TO BUCKET 8014		
V07	SS	F31RK	TOTAL LIGHT RETAIL TRUCK UNITS OUT OF BALANCE + 8014 + 3494			
			CC	MPARED TO BUCKET 8994		
V09	SS	F3TRK	TOTAL FORD MEDIUM RETAIL TRUCK UNITS OUT OF BALANCE + 3564 + 3574	OMPARED TO BUCKET 3584		
V10	SS	F3TRK	TOTAL MEDIUM RETAIL TRUCK UNITS OUT OF BALANCE + 3584 + 3594			
				MPARED TO BUCKET 3604		
A40	SS	F3TRK	TOTAL RETAIL TRUCK UNITS OUT OF BALANCE			
			+8994 +3604 CC	MPARED TO BUCKET 8974		
A34	SS	F3TRK	DTAL COMMERCIAL/FLEET LIGHT TRUCK RETAIL UNITS OUT OF BALANCE + 3524			
			+ 3414 CC	IMPARED TO BUCKET 3674		
A46	SS	F3TRK	TOTAL COMMERCIAL/FLEET MEDIUM TRUCK UNITS OUT OF BALANCE			
			+ 3754 + 3764 CC	OMPARED TO BUCKET 3774		

			rage 31 KK Addit i	\ule5
A49	SS	F3TRK	TOTAL FLEET TRUCK UNITS OUT OF BALANCE + 3674 + 3774	COMPARED TO BUCKET 3784
V11	SS	F3TRK	TOTAL NEW TRUCK UNITS OUT OF BALANCE + 8974 + 3784	
			+ 8974 + 3784	COMPARED TO BUCKET 8914
Q14	W	F3TRK	Total New Truck units Bucket 8454 greater than 4,000. Verify units and corr	ect if posted wrong.
G60	SS	F3TRK	TOTAL FORD ALTERNATIVE ENERGY RETAIL TRUCK UNITS OUT OF +3514 +3534 +3894 +3034 +3654	BALANCE (WITHIN +/-\$10)
			+3214	COMPARED TO BUCKET 8044
G61	SS	F3TRK	TOTAL FORD ALTERNATIVE ENERGY RETAIL TRUCK SALES OUT OF +3516 +3536 +3896 +3036 +3656	BALANCE (WITHIN +/-\$10)
			+3216	COMPARED TO BUCKET 8046
G62	SS	F3TRK	TOTAL FORD ALTERNATIVE ENERGY RETAIL TRUCK GROSS OUT OF +3517 +3537 +3897	BALANCE (WITHIN +/-\$10)
			+3037 +3657 +3217 <mark>+2047</mark>	COMPARED TO BUCKET 8047
G66	SS	F3TRK	TOTAL ALTERNATIVE ENERGY RETAIL TRUCK UNITS OUT OF BALAN +8044 +3474	CE (WITHIN +/-\$10)
				COMPARED TO BUCKET 8984
G67	SS	F3TRK	TOTAL ALTERNATIVE ENERGY RETAIL TRUCK SALES OUT OF BALAN +8046 +3476	ICE (WITHIN +/-\$10)
				COMPARED TO BUCKET 8986
G68	SS	F3TRK	TOTAL ALTERNATIVE ENERGY RETAIL TRUCK GROSS OUT OF BALA +8047 +3477	NCE (WITHIN +/-\$10)
				COMPARED TO BUCKET 8987
G83	SS	F3TRK	TOTAL ALTERNATIVE ENERGY COMMERCIAL/FLEET TRUCK UNITS C +3134 +3144	UT OF BALANCE (WITHIN +/-\$10)
				COMPARED TO BUCKET 3184
G84	SS	F3TRK	TOTAL ALTERNATIVE ENERGY COMMERCIAL/FLEET TRUCK SALES C +3136 +3146	OUT OF BALANCE (WITHIN +/-\$10)
				COMPARED TO BUCKET 3186
G85	SS	F3TRK	TOTAL ALTERNATIVE ENERGY COMMERCIAL/FLEET TRUCK GROSS +3137 +3147	OUT OF BALANCE (WITHIN +/-\$10)
				COMPARED TO BUCKET 3187
G69	SS	F3TRK	TOTAL NEW ALTERNATIVE ENERGY TRUCK UNITS OUT OF BALANCE +8984 +3184	E (WITHIN +/-\$10)
				COMPARED TO BUCKET 8904
G70	SS	F3TRK	TOTAL NEW ALTERNATIVE ENERGY TRUCK SALES OUT OF BALANCI +8986 +3186	E (WITHIN +/-\$10)
				COMPARED TO BUCKET 8906
G71	SS	F3TRK	TOTAL NEW ALTERNATIVE ENERGY TRUCK GROSS OUT OF BALANCE +8987 +3187 +3647	EE (WITHIN +/-\$10)
				COMPARED TO BUCKET 8907
G46	SS	F3TRK	TOTAL NEW TRUCK VEHICLE UNITS OUT OF BALANCE (WITHIN +/-\$1 +8914 +8904	0)
				COMPARED TO BUCKET 8454
G47	SS	F3TRK	TOTAL NEW TRUCK VEHICLE SALES OUT OF BALANCE (WITHIN +/-\$*++8916 +8906	10)
				COMPARED TO BUCKET 8456

W= WARNING CHECK TO MAKE SURE CORRECT, WILL NOT KEEP DEALER FROM SUBMITTING SS= SHOW STOPPER CANNOT SUBMIT WITHOUT CORRECTION

G48 SS F3TRK TOTAL NEW TRUCK VEHICLE GROSS OUT OF BALANCE (WITHIN +/-\$10)

+8917 +8907 +2677

COMPARED TO BUCKET 8457

A06 SS F3TRK TOTAL NEW MODEL E VEHICLES GROSS OUT OF BALANCE (WITHIN +/-\$10)

+2247 +2277 +2077

+2267 +2007

COMPARED TO BUCKET 2367

A07 SS F3TRK TOTAL NEW MODEL E GROSS OUT OF BALANCE (WITHIN +/-\$10)

+2367 +1333

COMPARED TO BUCKET 2757

#### **Changes Page 3CAR**

			Changes Page 3CAR
Deleted:			
C97	w	F3CAR	Figo (Mexico Only) YTD units less than last month's YTD units. Verify unit counts Bucket 2524.
D71	W	F3CAR	Figo (Mexico Only) unit count questionable Bucket 2524 has an unreasonable figure, units are greater than 2,000. Verify unit count.
A98	W	F3CAR	Figo (Mexico Only) gross questionable. Bucket 2527 divided by bucket 2524 per unit is less than (\$1500) or greater than \$10,000. Verify unit count and gross dollars.
X54	SS	F3CAR	Figo (Mexico Only) sales Bucket 2526 without units Bucket 2524 or vice versa. Sales dollars and/or units are missing. Cannot show sales money without units or vice versa. MUST ENTER unit counts and sales dollars (Dealer trades gross only - are reflected in account 4640).
New:			
C03	W	F3CAR	Mustang GTD YTD units less than last month's YTD units. Verify unit counts Bucket 2484.
C04	W	F3CAR	TBD Ford Car #1 YTD units less than last month's YTD units. Verify unit counts Bucket 2344.
C10	W	F3CAR	TBD Lincoln Car #1 YTD units less than last month's YTD units. Verify unit counts Bucket 2474.
D33	W	F3CAR	Mustang GTD unit count questionable Bucket 2484 has an unreasonable figure, units are greater than 2,000. Verify unit count.
D34	W	F3CAR	TBD Ford Car#1 unit count questionable Bucket 2344 has an unreasonable figure, units are greater than 2,000. Verify unit count.
D35	W	F3CAR	TBD Ford Car #1 unit count questionable Bucket 2474 has an unreasonable figure, units are greater than 2,000. Verify unit count.
N35	W	F3CAR	Mustang GTD gross questionable. Bucket 2487 divided by bucket 2484 per unit is less than 0 or greater than \$200,000. Verify unit count and gross dollars.
N39	W	F3CAR	TBD Ford Car#1 gross questionable. Bucket 2347 divided by bucket 2344 per unit is less than (\$1500) or greater than \$10,000. Verify unit count and gross dollars.
N59	W	F3CAR	TBD Lincoln Car#1 gross questionable. Bucket 2477 divided by bucket 2474 per unit is less than (\$1500) or greater than \$10,000. Verify unit count and gross dollars.
V08	SS	F3CAR	Mustang GTD sales Bucket 2486 without units Bucket 2484 or vice versa. Sales dollars and/or units are missing. Cannot show sales money without units or vice versa. MUST ENTER unit counts and sales dollars (Dealer trades gross only - are reflected in account 4640).
V16	SS	F3CAR	TBD Ford Car #1 sales Bucket 2346 without units Bucket 2344 or vice versa. Sales dollars and/or units are missing. Cannot show sales money without units or vice versa. MUST ENTER unit counts and sales dollars (Dealer trades gross only - are reflected in account 4640).
V19	SS	F3CAR	TBD Lincoln Car #1 sales Bucket 2476 without units Bucket 2474 or vice versa. Sales dollars and/or units are missing. Cannot show sales money without units or vice versa. MUST ENTER unit counts and sales dollars (Dealer trades gross only - are reflected in account 4640).
Revised:			
V01 Deleted: + 2524	SS	F3CAR	NEW FORD RETAIL CAR UNITS OUT OF BALANCE + 2034 + 2114 + 2124 + 2484 + 2344
N01 Deleted: + 2526	SS	F3CAR	COMPARED TO BUCKET 2204  TOTAL NEW FORD CAR SALES RETAIL OUT OF BALANCE (WITHIN +/- \$10) + 2036 +2116 + 2126 + 2486 +2346
. 2020			COMPARED TO BUCKET 2206
N13 Deleted:	SS	F3CAR	TOTAL FORD NEW CAR GROSS DOLLARS OUT OF BALANCE (WITHIN +/- \$10) + 2037 + 2117 + 2127
+ 2527			+ 2487 + 2347 COMPARED TO BUCKET 2207
V02	SS	F3CAR	NEW LINCOLN RETAIL CAR UNITS OUT OF BALANCE + 2474 + 2294
NOO	SS	E2CAD	COMPARED TO BUCKET 2304
N02	33	FJUAR	TOTAL NEW LINCOLN CAR SALES RETAIL OUT OF BALANCE (WITHIN +/- \$10) + 2476 + 2296  COMPARED TO BUCKET 2306
N14	SS	ESCAD	TOTAL LINCOLN NEW CAR GROSS OUT OF BALANCE (WITHIN +/- \$10)
1414	55	FJUAR	+ 2477 + 2297

	DEALER				P&A CODE			SALES CODE			MONTH	
ΙÌ		MONTH			NEW CARS				YEAR TO D	DATE		
Ιİ	SALES	GROSS	UNITS	GR PVS	NEW GAS & DIESEL CARS	UN	ITS	GR PVS	$\overline{}$	SALES	GR	oss
1			C06		MUSTANG	2034	D04	N40	2036	V18	2037	
2			C03		MUSTANG GTD	2484	D33	N35	2486	V08	2487	
3			C95		FORD GT	2114	D42	A05	2116	X21	2117	
4			C04		TBD FORD CAR #1	2344	D34	N39	2346	V16	2347	
5			C28		FORD DISCONTINUED CAR	2124	D14	N58	2126	V41	2127	
6					TOTAL FORD RETAIL CARS	2204	V01		2206	N01	2207	N13
7			C10		TBD LINCOLN CAR #1	2474	D35	N59	2476	V19	2477	
8			C33		LINCOLN DISCONTINUED CAR	2294	D23	N61	2296	V44	2297	
9					TOTAL LINCOLN RETAIL CARS	2304	V02		2306	N02	2307	N14
10			C20		NON FOMOCO RETAIL CAR	2894	D47	N54	2896	V32	2897	
11					TOTAL RETAIL CARS	2904	V04		2906	N04	2907	N16
12			C21		FOMOCO COMMERICAL/FLEET CAR	2914	D48	N55	2916	V33	2917	
13			C22		NON FOMOCO COMMERICAL/FLEET CAR	2924	D49	N56	2926	V34	2927	
14					TOTAL COMMERICAL/FLEET CARS	2934	V05		2936	N05	2937	N17
15					CAR INCENTIVES (GAS & DIESEL)						2947	
16					TOTAL NEW CARS (GAS & DIESEL)	2954	V06	Q13	2956	N06	2957	N18
17					NEW ALTERNATIVE ENERGY CARS							
18		T	E01		TBD FORD ALTERNATIVE ENERGY CAR #1	2544	E37	E60	2546	E81	2547	
19			E02		TBD FORD ALTERNATIVE ENERGY CAR #2	2554	E38	E61	2556	E82	2557	_
20			E03		FORD DISCONTINUED ALTERNATIVE ENERGY CAR	2564	E39	E62	2566	E83	2567	
21					TOTAL FORD ALTERNATIVE ENERGY RETAIL CARS	2574	G33		2576	G34	2577	G35
22			E10		TBD LINCOLN ALTERNATIVE ENERGY CAR #1	2584	E40	E63	2586	E84	2587	
23			E11		TBD LINCOLN ALTERNATIVE ENERGY CAR #2	2594	E41	E64	2596	E85	2597	
24			E12		LINCOLN DISCONTINUED ALTERNATIVE ENERGY CAR	2614	E43	E65	2616	E86	2617	
25					TOTAL LINCOLN ALTERNATIVE ENERGY RETAIL CARS	2624	G40		2626	G41	2627	G42
26			E16		NON FOMOCO ALTERNATIVE ENERGY CARS	2634	E44	E66	2636	E87	2637	
27					TOTAL ALTERNATIVE ENERGY RETAIL CARS	2644	G49		2646	G50	2647	G51
28			C76		FOMOCO ALTERNATIVE ENERGY COMMERICAL/FLEET CAR	2854	D69	N50	2856	G55	2857	
29			C77		NON FOMOCO ALTERNATIVE ENERGY COMMERICAL/FLEET CAR	2874	D70	N52	2876	G56	2877	
30					TOTAL ALTERNATIVE ENERGY COMMERICAL/FLEET CARS	2884	G72		2886	G73	2887	G74
31					CAR INCENTIVES (ALTERNATIVE ENERGY)						2657	
32					TOTAL NEW ALTERNATIVE ENERGY CARS	2714	G52		2716	G53	2717	G54
33					CAR SUBSCRIPTION SERVICE						2867	
34			C54		TOTAL NEW CARS	8354	G96		8356	G97	8357	G98
35					TOTAL NEW VEHICLES (GAS AND DIESEL)	3344	X55		3346	X56	3347	X57
36					TOTAL NEW ALTERNATIVE ENERGY VEHICLES	3724	G76		3726	G77	3727	G78
37			4		TOTAL SUBSCRIPTION SERVICE						8237	_
38					DLR TRANS UNITS-YTD 3639 N15 A99				1			A73 A72
39					TOTAL NEW VEHICLES	3704	V12		3706	N12	3707	N24
40 41 42 43 44 45					ADVERTISING							
46					ADVERTISING						VTD	
47	N -	MTD	4214	YTD	DIGITAL ADVERTISING	M		MTD		4284	YTD	_ U
48	E -		4214		SEARCH ENGINE MARKETING (SE		+			4284 4285		S
49 50	w		4216		DISPLAY ADS/RETARGETING INC. SO	CIAL	+			4286		E
50 51			4217		DIGITAL RETAILING ONLINE REPUTATION SERVICES	:	+			4287		D
52	A		4217		3RD PARTY LEAD PROVIDERS	•	+			4288		-
52 53	D -		4219		DATABASE MARKETING		+			4289		H A
54	V		4220		OTHER		+			4290		- V
55	E -		4221	D88						4291	D94	- É
56	R -	MTD	1	YTD	TRADITIONAL ADVERTISING			MTD			YTD	R
57	T  -	MID	4222		TV BROADCAST & CABLE			.8110		4292		-  '`
58			4223		RADIO		1			4293		
59	S -		4224		DIRECT MAIL		1			4294		S
60			4225		OTHER		1			4295		1
61	N G		4226	D89	·	G				4296	D95	N
62	9		4227	D90						4297	D96	G
ات.						,						

C06	W	F3CAR	Mustang YTD units less than last month's YTD units. Verify unit counts Bucket 2034.
C03	W	F3CAR	Mustang GTD YTD units less than last month's YTD units. Verify unit counts Bucket 2484.
C95	W	F3CAR	Ford GT units less than last month's YTD units. Verify unit counts Bucket 2114.
C04	W	F3CAR	TBD Ford Car #1 YTD units less than last month's YTD units. Verify unit counts Bucket 2344.
C28	W	F3CAR	Ford Discontinued Car YTD units less than last month's YTD units. Verify unit counts Bucket 2124.
C10	W	F3CAR	TBD Lincoln Car #1 YTD units less than last month's YTD units. Verify unit counts Bucket 2474.
C33	W	F3CAR	Lincoln Discontinued Car YTD units less than last month's YTD units. Verify unit counts Bucket 2294.
C20	W	F3CAR	Non FoMoCo Retail Car YTD units less than last month's YTD units. Verify unit counts Bucket 2894.
C21	W	F3CAR	FoMoCo Commercial/Fleet cars YTD units less than last month's YTD units. Verify unit counts Bucket 2914.
C22	W	F3CAR	Non FoMoCo Commercial/Fleet cars YTD units less than last month's YTD units. Verify unit counts Bucket 2924.
E01	W	F3CAR	TBD Ford Alternative Energy Car #1 units less than last month's YTD units. Verify unit counts Bucket 2544.
E02	W	F3CAR	TBD Ford Alternative Energy Car #2 units less than last month's YTD units. Verify unit counts Bucket 2554.
E03	W	F3CAR	Ford Discontinued Alternative Energy Cars units less than last month's YTD units. Verify unit counts Bucket 2564.
E10	W	F3CAR	TBD Lincoln Alternative Energy Car #1 units less than last month's YTD units. Verify unit counts Bucket 2584.
E11	W	F3CAR	TBD Lincoln Alternative Energy Car #2 units less than last month's YTD units. Verify unit counts Bucket 2594.
E12	W	F3CAR	Lincoln Discontinued Alternative Energy Cars units less than last month's YTD units. Verify unit counts Bucket 2614.
E16	W	F3CAR	Non FoMoCo Alternative Energy Cars units less than last month's YTD units. Verify unit counts Bucket 2634.
C76	W	F3CAR	FoMoCo Alternative Energy Commercial/Fleet Car units less than last month's YTD units. Verify unit counts Bucket 2854.
C77	W	F3CAR	Non FoMoCo Alternative Energy Commercial/Fleet Car units less than last month's YTD units. Verify unit counts Bucket 2874.
C54	W	F3CAR	TOTAL NEW CAR UNITS (BUCKET 8352) FOR THE MONTH LESS THAN (50) OR GREATER THAN 900.
D04	W	F3CAR	Mustang unit count questionable. Bucket 2034 has an unreasonable figure, units are greater than 2,000. Verify unit count.
D33	W	F3CAR	Mustang GTD unit count questionable  Bucket 2484 has an unreasonable figure, units are greater than 2,000.  Verify unit count.
D42	W		Ford GT unit count questionable Bucket 2114 has an unreasonable figure, units are greater than 2,000. Verify unit count.
D34	W	F3CAR	TBD Ford Car #1 unit count questionable Bucket 2344 has an unreasonable figure, units are greater than 2,000. Verify unit count.
D14	W		Ford Discontinued Car unit count questionable. Bucket 2124 has an unreasonable figure, units are greater than 2,000. Verify unit count.
D35	W	F3CAR	TBD Ford Car #1 unit count questionable Bucket 2474 has an unreasonable figure, units are greater than 2,000. Verify unit count.

D23	W	F3CAR	Lincoln Discontinued Car unit count questionable.  Bucket 2294 has an unreasonable figure, units are greater than 2,000.  Verify unit count.
D47	W	F3CAR	Non FoMoCo Retail Car unit count questionable. Bucket 2894 has an unreasonable figure, units are greater than 2,000. Verify unit count.
D48	W	F3CAR	FoMoCo Commercial/Fleet unit count questionable.  Bucket 2914 has an unreasonable figure, units are greater than 2,000.  Verify unit count.
D49	W	F3CAR	Non FoMoCo Commercial/Fleet unit count questionable. Bucket 2924 has an unreasonable figure, units are greater than 2,000. Verify unit count.
E37	W	F3CAR	TBD Ford Alternative Energy Car #1 unit count questionable. Bucket 2544 has an unreasonable figure, units are greater than 2,000. Verify unit count.
E38	W	F3CAR	TBD Ford Alternative Energy Car #2 unit count questionable. Bucket 2554 has an unreasonable figure, units are greater than 2,000. Verify unit count.
E39	W	F3CAR	Ford Discontinued Alternative Energy Car unit count questionable. Bucket 2564 has an unreasonable figure, units are greater than 2,000. Verify unit count.
E40	W	F3CAR	TBD Lincoln Alternative Energy Car #1 unit count questionable.  Bucket 2584 has an unreasonable figure, units are greater than 2,000.  Verify unit count.
E41	W	F3CAR	TBD Lincoln Alternative Energy Car #2 unit count questionable.  Bucket 2594 has an unreasonable figure, units are greater than 2,000.  Verify unit count.
E43	W	F3CAR	Lincoln Discontinued Alternative Energy Car unit count questionable.  Bucket 2614 has an unreasonable figure, units are greater than 2,000.  Verify unit count.
E44	W	F3CAR	Non FoMoCo Alternative Energy Cars unit count questionable. Bucket 2634 has an unreasonable figure, units are greater than 2,000. Verify unit count.
D69	W	F3CAR	FoMoCo Alternative Energy Commercial/Fleet Cars unit count questionable. Bucket 2854 has an unreasonable figure, units are greater than 2,000. Verify unit count.
D70	W	F3CAR	Non FoMoCo Alternative Energy Commercial/Fleet Cars unit count questionable. Bucket 2874 has an unreasonable figure, units are greater than 2,000. Verify unit count.
N01 Deleted: + 2526	SS	F3CAR	TOTAL NEW FORD CAR SALES RETAIL OUT OF BALANCE (WITHIN +/- \$10) + 2036 +2116 + 2126 + 2486 +2346
			COMPARED TO BUCKET 2206
N02	SS	F3CAR	TOTAL NEW LINCOLN CAR SALES RETAIL OUT OF BALANCE (WITHIN +/- \$10) + 2476 + 2296
			COMPARED TO BUCKET 2306
N04	SS	F3CAR	TOTAL NEW CAR RETAIL SALES OUT OF BALANCE (WITHIN +/- \$10) + 2206 + 2896 + 2306
			COMPARED TO BUCKET 2906

N05	SS	F3CAR	TOTAL COMMERCIAL/FLEET CAR SALES OUT OF BALAN + 2916 + 2926	CE (WITHIN +/- \$10)
				COMPARED TO BUCKET 2936
N06	SS	F3CAR	TOTAL NEW CAR SALES (INCLUDING COMMERCIAL/FLE + 2906 + 2936	EET) OUT OF BALANCE (WITHIN +/- \$10)
			2000	COMPARED TO BUCKET 2956
N13 Deleted:	SS	F3CAR	TOTAL FORD NEW CAR GROSS DOLLARS OUT OF BALA + 2037 + 2117 + 2127	NCE (WITHIN +/- \$10)
+ 2527			+ 2487 + 2347	COMPARED TO BUCKET 2207
N14	SS	F3CAR	TOTAL LINCOLN NEW CAR GROSS OUT OF BALANCE (W + 2477 + 2297	'ITHIN +/- \$10)
				COMPARED TO BUCKET 2307
N16	SS	F3CAR	TOTAL NEW CAR RETAIL GROSS OUT OF BALANCE (WIT + 2207 + 2897 + 2307	THIN +/- \$10)
			. 2507	COMPARED TO BUCKET 2907
N17	SS	F3CAR	TOTAL COMMERCIAL/FLEET CAR GROSS OUT OF BALAN + 2917 + 2927	NCE (WITHIN +/- \$10)
			2017	COMPARED TO BUCKET 2937
N18	SS	F3CAR	TOTAL NEW CAR GROSS OUT OF BALANCE (WITHIN +/-	\$10)
N40	W	F3CAR	Mustang gross questionable.	COMPARED TO BUCKET 2957
		. 00/ (	Bucket 2037 divided by bucket 2034 per unit is less than (\$15 Verify unit count and gross dollars.	00) or greater than \$10,000.
N35	W	F3CAR	Mustang GTD gross questionable.  Bucket 2487 divided by bucket 2484 per unit is less than Verify unit count and gross dollars.	0 or greater than \$200,000.
A05	W	F3CAR	Ford GT gross questionable. Bucket 2117 divided by bucket 2114 per unit is less than 0 or Verify unit count and gross dollars.	greater than \$200,000.
N39	W	F3CAR	TBD Ford Car #1 gross questionable.  Bucket 2347 divided by bucket 2344 per unit is less than	(\$1500) or greater than \$10,000.
			Verify unit count and gross dollars.	(Visco) or ground than Viscon
N58	W	F3CAR	Ford Discontinued Car gross questionable. Bucket 2127 divided by bucket 2124 per unit is less than (\$15 Verify unit count and gross dollars.	000) or greater than \$10,000.
N59	W	F3CAR	TBD Lincoln Car #1 gross questionable.  Bucket 2477 divided by bucket 2474 per unit is less than Verify unit count and gross dollars.	(\$1500) or greater than \$10,000.
N61	W	F3CAR	Lincoln Discontinued Car gross questionable. Bucket 2297 divided by bucket 2294 per unit is less than (\$15 Verify unit count and gross dollars.	00) or greater than \$10,000.
N54	W	F3CAR	Non FoMoCo Retail Car gross questionable. Bucket 2897 divided by bucket 2894 per unit is less than (\$15 Verify unit count and gross dollars.	00) or greater than \$10,000.
N55	W	F3CAR	FoMoCo Commercial/Fleet car gross questionable. Bucket 2917 divided by bucket 2914 per unit is less than (\$15 Verify unit count and gross dollars.	00) or greater than \$10,000.

N56	W	F3CAR	Non FoMoCo Commercial/Fleet car gross questionable.  Bucket 2927 divided by bucket 2924 per unit is less than (\$1500) or greater than \$10,000.  Verify unit counts and gross dollars.
E60	W	F3CAR	TBD Ford Alternative Energy Car #1 gross questionable.  Bucket 2547 divided by bucket 2544 per unit is less than (\$1500) or greater than \$10,000.  Verify unit count and gross dollars.
E61	W	F3CAR	TBD Ford Alternative Energy Car #2 gross questionable. Bucket 2557 divided by bucket 2554 per unit is less than (\$1500) or greater than \$10,000. Verify unit count and gross dollars.
E62	W	F3CAR	Ford Discontinued Alternative Energy Car gross questionable.  Bucket 2567 divided by bucket 2564 per unit is less than (\$1500) or greater than \$10,000.  Verify unit count and gross dollars.
E63	W	F3CAR	TBD Lincoln Alternative Energy Car #1 gross questionable.  Bucket 2587 divided by bucket 2584 per unit is less than (\$1500) or greater than \$10,000.  Verify unit count and gross dollars.
E64	W	F3CAR	TBD Lincoln Alternative Energy Car #2 gross questionable.  Bucket 2597 divided by bucket 2594 per unit is less than (\$1500) or greater than \$10,000.  Verify unit count and gross dollars.
E65	W	F3CAR	Lincoln Discontinued Alternative Energy Car gross questionable.  Bucket 2617 divided by bucket 2614 per unit is less than (\$1500) or greater than \$10,000.  Verify unit count and gross dollars.
E66	W	F3CAR	Non FoMoCo Alternative Energy Car gross questionable.  Bucket 2637 divided by bucket 2634 per unit is less than (\$1500) or greater than \$10,000.  Verify unit count and gross dollars.
N50	W	F3CAR	FoMoCo Alternative Energy Commercial/Fleet Car gross questionable.  Bucket 2857 divided by bucket 2854 per unit is less than (\$1500) or greater than \$10,000.  Verify unit count and gross dollars.
N52	W	F3CAR	Non FoMoCo Alternative Energy Commercial/Fleet Car gross questionable.  Bucket 2877 divided by bucket 2874 per unit is less than (\$1500) or greater than \$10,000.  Verify unit count and gross dollars.
V18	SS	F3CAR	Mustang sales Bucket 2036 without units Bucket 2034 or vice versa. Sales dollars and/or units are missing. Cannot show sales money without units or vice versa. MUST ENTER unit counts and sales dollars. (Dealer trades - gross only - are reflected in account 4640).
V08	SS	F3CAR	Mustang GTD sales Bucket 2486 without units Bucket 2484 or vice versa. Sales dollars and/or units are missing. Cannot show sales money without units or vice versa. MUST ENTER unit counts and sales dollars (Dealer trades gross only - are reflected in account 4640).
X21	SS	F3CAR	Ford GT sales Bucket 2116 without units Bucket 2114 or vice versa. Sales dollars and/or units are missing. Cannot show sales money without units or vice versa. MUST ENTER unit counts and sales dollars (Dealer trades gross only - are reflected in account 4640).
V16	SS	F3CAR	TBD Ford Car #1 sales Bucket 2346 without units Bucket 2344 or vice versa. Sales dollars and/or units are missing. Cannot show sales money without units or vice versa. MUST ENTER unit counts and sales dollars (Dealer trades gross only - are reflected in account 4640).
V41	SS	F3CAR	Ford Discontinued Car sales Bucket 2126 without units Bucket 2124 or vice versa. Sales dollars and/or units are missing. Cannot show sales money without units or vice versa. MUST ENTER unit counts and sales dollars (Dealer trades gross only - are reflected in account 4640).
V19	SS	F3CAR	TBD Lincoln Car #1 sales Bucket 2476 without units Bucket 2474 or vice versa. Sales dollars and/or units are missing. Cannot show sales money without units or vice versa. MUST ENTER unit counts and sales dollars (Dealer trades gross only - are reflected in account 4640).

V44	SS	F3CAR	Lincoln Discontinued Car sales Bucket 2296 without units Bucket 2294 or vice versa. Sales dollars and/or units are missing. Cannot show sales money without units or vice versa. MUST ENTER unit counts and sales dollars (Dealer trades gross only - are reflected in account 4640).
V32	SS	F3CAR	Non FoMoCo Retail Car sales Bucket 2896 without units Bucket 2894 or vice versa. Sales dollars and/or units are missing. Cannot show sales money without units or vice versa. MUST ENTER unit counts and sales dollars. (Dealer trades - gross only - are reflected in account 4640).
V33	SS	F3CAR	FoMoCo Commercial/Fleet car sales Bucket 2916 without units Bucket 2914 or vice versa. Sales dollars and/or units are missing. Cannot show sales money without units or vice versa. MUST ENTER unit counts and sales dollars. (Dealer trades - gross only - are reflected in account 4640).
V34	SS	F3CAR	Non FoMoCo Commercial/Fleet car sales Bucket 2926 without units Bucket 2924 or vice versa. Sales dollars and/or units are missing. Cannot show sales money without units or vice versa. MUST ENTER unit counts and sales dollars. (Dealer trades - gross only - are reflected in account 4640).
E81	SS	F3CAR	TBD Ford Alternative Energy Car #1 sales Bucket 2546 without units Bucket 2544 or vice versa. Sales dollars and/or units are missing. Cannot show sales money without units or vice versa. MUST ENTER unit counts and sales dollars (Dealer trades gross only - are reflected in account 4640).
E82	SS	F3CAR	TBD Ford Alternative Energy Car #2 sales Bucket 2556 without units Bucket 2554 or vice versa. Sales dollars and/or units are missing. Cannot show sales money without units or vice versa. MUST ENTER unit counts and sales dollars (Dealer trades gross only - are reflected in account 4640).
E83	SS	F3CAR	Ford Discontinued Alternative Energy Car sales Bucket 2566 without units Bucket 2564 or vice versa. Sales dollars and/or units are missing. Cannot show sales money without units or vice versa. MUST ENTER unit counts and sales dollars (Dealer trades gross only - are reflected in account 4640).
E84	SS	F3CAR	TBD Lincoln Alternative Energy Car #1 sales Bucket 2586 without units Bucket 2584 or vice versa. Sales dollars and/or units are missing. Cannot show sales money without units or vice versa. MUST ENTER unit counts and sales dollars (Dealer trades gross only - are reflected in account 4640).
E85	SS	F3CAR	TBD Lincoln Alternative Energy Car #2 sales Bucket 2596 without units Bucket 2594 or vice versa. Sales dollars and/or units are missing. Cannot show sales money without units or vice versa. MUST ENTER unit counts and sales dollars (Dealer trades gross only - are reflected in account 4640).
E86	SS	F3CAR	Lincoln Discontinued Alternative Energy Car sales Bucket 2616 without units Bucket 2614 or vice versa. Sales dollars and/or units are missing. Cannot show sales money without units or vice versa. MUST ENTER unit counts and sales dollars (Dealer trades gross only - are reflected in account 4640).
E87	SS	F3CAR	Non FoMoCo Alternative Energy Car sales Bucket 2636 without units Bucket 2634 or vice versa. Sales dollars and/or units are missing. Cannot show sales money without units or vice versa. MUST ENTER unit counts and sales dollars (Dealer trades gross only - are reflected in account 4640).
G55	SS	F3CAR	FoMoCo Alternative Energy Commercial/Fleet Car sales Bucket 2856 without units Bucket 2854 or vice versa. Sales dollars and/or units are missing. Cannot show sales money without units or vice versa. MUST ENTER unit counts and sales dollars (Dealer trades gross only - are reflected in account 4640).
G56	SS	F3CAR	Non FoMoCo Alternative Energy Commercial/Fleet Car sales Bucket 2876 without units Bucket 2874 or vice versa. Sales dollars and/or units are missing. Cannot show sales money without units or vice versa. MUST ENTER unit counts and sales dollars (Dealer trades gross only - are reflected in account 4640).
V01 Deleted: + 2524	SS	F3CAR	NEW FORD RETAIL CAR UNITS OUT OF BALANCE + 2034 + 2114 + 2124 + 2484 + 2344
			COMPARED TO BUCKET 2204
V02	SS	F3CAR	NEW LINCOLN RETAIL CAR UNITS OUT OF BALANCE + 2474 + 2294

COMPARED TO BUCKET 2304

V04	SS	F3CAR TOTAL NEW CAR RETAIL UNITS OUT OF BALANCE + 2204 + 2894 + 2304	
		T 2304	COMPARED TO BUCKET 2904
V05	SS	F3CAR TOTAL COMMERCIAL/FLEET CAR UNITS OUT OF BALANC	CE
		+ 2914 + 2924	COMPARED TO BUCKET 2934
V06	SS	F3CAR TOTAL NEW CAR UNITS OUT OF BALANCE	
		+ 2904 + 2934	COMPARED TO BUCKET 2954
G33	SS	F3CAR TOTAL FORD ALTERNATIVE ENERGY RETAIL CAR UNITS OUT OF +2544 +2564 +2554	F BALANCE (WITHIN +/-\$10)
			COMPARED TO BUCKET 2574
G34	SS	F3CAR TOTAL FORD ALTERNATIVE ENERGY RETAIL CAR SALES OUT O +2546 +2566 +2556	F BALANCE (WITHIN +/-\$10)
		+2300	COMPARED TO BUCKET 2576
G35	SS	F3CAR TOTAL FORD ALTERNATIVE ENERGY RETAIL CAR GROSS OUT (	DF BALANCE (WITHIN +/-\$10)
		+2557	COMPARED TO BUCKET 2577
G40	SS	F3CAR TOTAL LINCOLN ALTERNATIVE ENERGY RETAIL CAR UNITS OUT +2584 +2594 +2614	OF BALANCE (WITHIN +/-\$10)
			COMPARED TO BUCKET 2624
G41	SS	F3CAR TOTAL LINCOLN ALTERNATIVE ENERGY RETAIL CAR SALES OUT +2586 +2596 +2616	T OF BALANCE (WITHIN +/-\$10)
			COMPARED TO BUCKET 2626
G42	SS	F3CAR TOTAL LINCOLN ALTERNATIVE ENERGY RETAIL CAR GROSS OL +2587 +2597 +2617	JT OF BALANCE (WITHIN +/-\$10)
			COMPARED TO BUCKET 2627
G49	SS	F3CAR TOTAL ALTERNATIVE ENERGY RETAIL CAR UNITS OUT OF BALA +2574 +2624 +2634	NCE (WITHIN +/-\$10)
			COMPARED TO BUCKET 2644
G50	SS	F3CAR TOTAL ALTERNATIVE ENERGY RETAIL CAR SALES OUT OF BALA +2576 +2626 +2636	ANCE (WITHIN +/-\$10)
			COMPARED TO BUCKET 2646
G51	SS	F3CAR TOTAL ALTERNATIVE ENERGY RETAIL CAR GROSS OUT OF BAL +2577 +2627 +2637	ANCE (WITHIN +/-\$10)
			COMPARED TO BUCKET 2647
G72	SS	F3CAR TOTAL ALTERNATIVE ENERGY COMMERCIAL/FLEET CAR UNITS +2854 +2874	OUT OF BALANCE (WITHIN +/-\$10)
			COMPARED TO BUCKET 2884

G73	SS	F3CAR TOTAL ALTERNATIVE ENERGY COMMERCIAL/FLEET CAR SALE +2856 +2876	ES OUT OF BALANCE (WITHIN +/-\$10)
			COMPARED TO BUCKET 2886
G74	SS	F3CAR TOTAL ALTERNATIVE ENERGY COMMERCIAL/FLEET CAR GRO +2857 +2877	SS OUT OF BALANCE (WITHIN +/-\$10)
			COMPARED TO BUCKET 2887
G52	SS	F3CAR TOTAL NEW ALTERNATIVE ENERGY CAR UNITS OUT OF BALAI +2644 +2884	NCE (WITHIN +/-\$10)
			COMPARED TO BUCKET 2714
G53	SS	F3CAR TOTAL NEW ALTERNATIVE ENERGY CAR SALES OUT OF BALA +2646 +2886	NCE (WITHIN +/-\$10)
			COMPARED TO BUCKET 2716
G54	SS	F3CAR TOTAL NEW ALTERNATIVE ENERGY CAR GROSS OUT OF BALA +2647 +2887 +2657	ANCE (WITHIN +/-\$10)
			COMPARED TO BUCKET 2717
G96	SS	F3CAR TOTAL NEW CAR VEHICLE UNITS OUT OF BALANCE (WITHIN + +2954 +2714	/-\$10)
			COMPARED TO BUCKET 8354
G97	SS	F3CAR TOTAL NEW CAR VEHICLE SALES OUT OF BALANCE (WITHIN + +2956 +2716	-/-\$10)
			COMPARED TO BUCKET 8356
G98	SS	F3CAR TOTAL NEW CAR VEHICLE GROSS OUT OF BALANCE (WITHIN +2957 +2717 +2687	+/-\$10)
			COMPARED TO BUCKET 8357
Q13	W	F3CAR Total New Car units Bucket 8354 greater than 4,000. Verify to	units and correct if posted wrong.
X55	SS	F3CAR TOTAL NEW RETAIL VEHICLES (GAS & DIESEL) UNITS OUT OF + 8114 + 8914 + 2954	BALANCE
		+ 0114 + 0914 + 2904	COMPARED TO BUCKET 3344
X56	SS	F3CAR TOTAL NEW RETAIL VEHICLES (GAS & DIESEL) SALES OUT OF + 8116 + 8916 + 2956	BALANCE
		. 6116	COMPARED TO BUCKET 3346
X57	SS	F3CAR TOTAL NEW RETAIL VEHICLES (GAS & DIESEL) GROSS OUT OF	F BALANCE
		2001	COMPARED TO BUCKET 3347
G76	SS	F3CAR TOTAL NEW ALTERNATIVE ENERGY VEHICLE UNITS OUT OF B +8964 +8904 +2714	ALANCE (WITHIN +/-\$10)
			COMPARED TO BUCKET 3724
G77	SS	F3CAR TOTAL NEW ALTERNATIVE ENERGY VEHICLE SALES OUT OF E +8966 +8906 +2716	BALANCE (WITHIN +/-\$10)
			COMPARED TO BUCKET 3726

G78	SS	F3CAR	TOTAL NEW ALTERNATIVE ENERGY VEHICLE GROSS OUT OF BALANCE (WITHIN +/-\$10) +8967 +8907 +2717
			COMPARED TO BUCKET 3727
A72	W	F3CAR	Dealer Transfers gross questionable. Bucket 3637 divided by bucket 3639 unit is less than \$(2000) or greater than \$2000. Verify unit counts and gross dollars.
A73	SS	F3CAR	Dealer Transfer gross Bucket 3637 without units Bucket 3639. Units are missing. Cannot show gross money without units. MUST ENTER unit counts.
A99	SS	F3CAR	Dealer Transfers less than last months unit count. Bucket 3639 current month is less than bucket 3639 prior month. MUST ENTER YEAR TO DATE COUNT.
N15	W	F3CAR	Total Dealer Transfer Units Bucket 3639 YTD has a unit count greater than 600. Verify Transfer units are correctly posted.
V12	SS	F3CAR	TOTAL NEW VEHICLE UNITS OUT OF BALANCE + 3344 + 3724
			COMPARED TO BUCKET 3704
N12	SS	F3CAR	TOTAL NEW VEHICLE SALES OUT OF BALANCE (WITHIN +/- \$10) + 3346 + 3726
			COMPARED TO BUCKET 3706
N24	SS	F3CAR	TOTAL NEW VEHICLE GROSS OUT OF BALANCE (WITHIN +/- \$10) + 3347 + 3727 + 8237 + 3637
			COMPARED TO BUCKET 3707
D88	SS	E3CAD	TOTAL DIGITAL ADVERTISING - NEW OUT OF BALANCE (WITHIN +/- \$10)
D66	33	FJCAR	+ 4214 + 4216 + 4218 + 4220
			+ 4215 + 4217 + 4219 COMPARED TO BUCKET 4221
D89	SS	F3CAR	TOTAL TRADITIONAL ADVERTISING - NEW OUT OF BALANCE (WITHIN +/- \$10)
			+ 4222 + 4224 + 4223 + 4225
			COMPARED TO BUCKET 4226
D90	SS	F3CAR	TOTAL ADVERTISING - NEW OUT OF BALANCE (WITHIN +/- \$10) + 4221 + 4226
			COMPARED TO BUCKET 4227
D94	SS	F3CAR	TOTAL DIGITAL ADVERTISING - USED OUT OF BALANCE (WITHIN +/- \$10) + 4284
			+ 4285 + 4287 + 4289 COMPARED TO BUCKET 4291
D95	SS	F3CAR	TOTAL TRADITIONAL ADVERTISING - USED OUT OF BALANCE (WITHIN +/- \$10) + 4292 + 4294
			+ 4293 + 4295 COMPARED TO BUCKET 4296
D96	SS	F3CAR	TOTAL ADVERTISING - USED OUT OF BALANCE (WITHIN +/- \$10) + 4291 + 4296
			COMPARED TO BUCKET 4297

# **Changes Page 4**

#### New:

*These Audit Rules are for Ford of Canada dealerships only.	Ford of Canada would like these to be warnings
and not statement stoppers	

and not	t state	me	ent stoppers
U78	W	4	FBA GOLD/FBA EV/LINCOLN CPO Car retail (Franchise Only) units has an invaild value.
			Bucket 4014 not equal to zero. FORD OF CANADA DEALERS CANNOT USE.
U79	W	4	FBA GOLD/FBA EV/LINCOLN CPO Car retail (Franchise Only) sales has an invaild value.
			Bucket 4016 not equal to zero. FORD OF CANADA DEALERS CANNOT USE.
U80	W	4	FBA GOLD/FBA EV/LINCOLN CPO Car retail (Franchise Only) gross has an invaild value.
			Bucket 4017 not equal to zero. FORD OF CANADA DEALERS CANNOT USE.
U93	W	4	FBA GOLD/FBA EV/LINCOLN CPO SUV/Truck retail (Franchise Only) units has an invaild value.
			Bucket 4044 not equal to zero. FORD OF CANADA DEALERS CANNOT USE.
U94	W	4	FBA GOLD/FBA EV/LINCOLN CPO SUV/Truck retail (Franchise Only) sales has an invaild value.
			Bucket 4046 not equal to zero. FORD OF CANADA DEALERS CANNOT USE.
U95	W	4	FBA GOLD/FBA EV/LINCOLN CPO SUV/Truck retail (Franchise Only)gross has an invaild value.

Bucket 4047 not equal to zero. FORD OF CANADA DEALERS CANNOT USE.

	DEAL											D 8 A 6	CODE			CAL	ES CODE		МО	JTU .	PG 4
ΙĖ	DEAL		T 6	2000	Т.,	INITO	T 6	D DVC		111	CED \	P & A C	CODE		IITS	ı		SALES	MON		PG 4
Н		SALES	اقا	ROSS	+-	JNITS	_	RPVS 28	LISET			/EHICLE DEPARTMENT AIL (NON CERTIFIED)				GR PVS U15				GROSS 4007	-
1	Н		+		+			_	_			<u> </u>	4024	U40		4026		- 4	1027	-	
2			+		+		_	29	-	BLUE C			4014	U41	U16	4016	1174		10.17		
3			+		+		U	U	FBA G			/LINCOLN CPO CAR	U78_	4174	U62	U61	4176	U79		U01	
4	H		-				<b>.</b>	20				L USED CARS RETAIL		4034	U87	1147	4036	U	00	1037 US	39 Y
5	Ш						U:					K RETAIL (NON CERTIFIED)		4054	U42	U17	4056			1057	E
6	Ш						U:		-			CIAL/FLEET			U43	U18					A
7	L						U:		-			TRUCK RETAIL		4064	U44	U19	4066			1067	R
8	М						U	34	FBA (	GOLD/F	BA I	EV/LINCOLN CPO SU	JV/TRUC		U86 1	<mark>U93</mark> U8		U94	•	<sup>1047</sup> U9	<u>5</u>
9	0								1	OTAL	USE	D SUV/TRUCKS RET	TAIL	4184	U90		4186	US	, i		92
10	N								USED	VEHIC	CLE	INCENTIVES							4	1077	Т
11	т				U:	26				7	гот	AL USED RETAIL		4084	U37	U49	4086	U01	1 1	<sup>1087</sup> U04	<b>4</b> 0
12	н						U:	33	USE	CAR V	۷HC	DLESALE		4094	U45	U20	4096		4	1097	
13							U:	34	CAR	OFF LE	ASE			4234	U46	U21	4236		- 1	1237	D
14			+		+		U:		_			CK WHOLESALE		4114	U47	U22	4116		-	1117	
15			+		+		U:		-			LEASE		4244	U48	U23	4246		- 1	1247	—— Î
16	1						1			/EH INVE						020			- 4	1137	
17			_		U:	27	т		OOLD			L USED WHOLESALE		4144	U38	U82	4146	U02	, ,	1147 UO!	
18			+		1 0,	<u>- 1</u>	+					L USED VEHICLES		4154	U39	002	4156	U03		<sup>1157</sup> U0	
$\vdash$		Louis				т.		00	I DES									-00			
19	MON	UNITS	/TD	MONTH	COS			MONTH	T PER (	YTD		RECONDITIONING SU			IITS YT	D MON	COST	гр	MONTH	ST PER UNIT	
20	IVIUN	_	M25	WONT	H 4253	YTD	+	VION I H	$\vdash$	M27	- F	A ANALYSIS TR	RK M	ONTH		<b>/126</b>	4259	טו	IVIOIN I H	M	
Н	_			<u> </u>					-		-				,				1	<u> </u>	-0
21			COME	$\dashv$		UNITS		%PEN		PVR	$-\parallel$	F&I		UNIT		%PEN	_	VR T	1-	INCOME	$\dashv$
22		MONTH	4301 <b>C</b> 0		MONTH	_	TD	YTD	MONT	H YTE		DEPARTMENT		ONTH	YTD 4401	YTD	MONTH	YTD	MONTH		
23	N	F01	<sup>4301</sup> F30	6	F20	<sup>4303</sup> F	-30				_	FINANCE CONTRACTS	F23		4401 F	33	_		F09	4406 F3	
24	E_			_							$\perp$	FIN INC ADJ						<u> </u>			S
25	w_	F02		37	F21	_	-31				$\perp$	INSUR CONTRACTS	F24			34			F10	4426 F4	40 E
26		F05		42	F19	<sup>4393</sup> F	-28					GAP INSURANCE	F18		<sup>4491</sup> F	29			F06		43 <b>D</b>
27	ш		4331									INSUR ADJ								4436	
28	F	F03	<sup>4341</sup> F	38	F22	<sup>4343</sup>	-32				T	EXT SERVICE CONTR	F25		<sup>4441</sup> F	35			F11	4446 F4	41
29	&		4351								一	EXT SERV CONTR REF								4456	F
30		İ	4361	$\neg$							$\neg$	OTHER MERCHANDISE								4466	&
31			4371	$\neg$					_	1	$\dashv$	REPO LOSS NET					_	1	1	4476	
32			4381	4						+	_	F&I NET INCOME	_						1	4486 F12	1
Н								PNVS			-					PUVS					
33		MON	NTH		YTD		MONTH	l Y	TD						МС	NTH \	TD D	MONTH		YTD	
34				450	<sup>1</sup> N25							TOTAL VEHICLE GF	ROSS							<sup>1507</sup> U07	
35		(	)	( 451	1	)						COST OF SALES ADJ: I	LIFO				(	) ( '	1517		
36				452	<sup>1</sup> N31							F&I NET INCOME (LINE	32)			ì			<sup>4527</sup> U13		
37				453	<sup>1</sup> N32		NEW GF	ROSS % S	ALES	s		TOTAL			S USE	O GROSS %	SALES		4	<sup>1537</sup> U14	
38				454	<sup>1</sup> N26					G		VEHICLE			G				-	<sup>1547</sup> U08	
39		NE\	W VEHICL	E SALE:	S EXPEN	ISF	% TOTA	L NEW GF	ROSS						% TC	TAL USED	LES EXPENSE	-			
40	N			455				T			T	SALESPER	RSON			1		4557 U			
41	E			456	1	-				COMM &		SALES MANA			$\top$				-   -	1567	s
42	W			457	1	-+		+		INCENT	r  -	F&I			+	-+			-	1577	
43		-		458	1	-+		+	<u> </u>			PRE-DELIVERY									
Н	V	1	١	( 459 <sup>-</sup>	1	<u>,  </u>		+					NCES								J
44		$\vdash$	,	460		-/-		+				PRE-DELIVERY ALLOWA				I	ı		1 4	1607	
45	Ε	⊢		461		+		+	_			FREE SERVICE/MAINT & F								<sup>4617</sup> U09	
46	H	$\vdash$		462	NZI	+		+				TOTAL VARIABLE EXPE								009	E
47		<del></del>		463	NZO			+			_	VARIABLE GROSS			+					1637 U10	H
48	С	<u> </u>		464		-+		+		S A	<u> </u>	SALESPERSO			+					1647	'
49	L	<u> </u>								L A R	<u> </u>	SALES MANAC	GERS		+						С
50	Е	<u> </u>		465						I E S	L_	OTHER								1657	L
51				466								F&I								1667	E
52				467	D9.	3			]	TOT	AL	ADVERTISING (PG 3	CAR, LII	NE 62)						D98	
53	Е		)	( 469	1	)						ADVERTISING REBAT	ES				(		) ( '	1697	) D
54				470	1							PROMOTION							1	1707	E
U4	Р			471	1				t			TRAINING							1	¥717	Р
ш	P A																		-	1727	
55	A			472		$\neg$					DEMO EXPENSE								- 1		Δ
55 56	A R			472	1								3							1737	A
55 56 57	A R T				1							SERVICE LOANERS	3						-		R
55 56 57 58	A R T M			473	1							SERVICE LOANERS F&I OTHER							4	1737	R
55 56 57 58 59	A R T M			473 474 475	1 1 1							SERVICE LOANERS F&I OTHER INTEREST-FLOOR PL	AN						4	4737 4747 4757	R T M
55 56 57 58 59 60	A R T M	(	)	473 474 475 ( 476	1 1 1 1 1	)						SERVICE LOANERS F&I OTHER INTEREST-FLOOR PL FLOOR PLAN ASSISTAL	AN NCE				(		) ( '	4737 4747 4757 4767	R T M
55 56 57 58 59	A R T M	(	)	473 474 475	1 1 1 1 1 1 1 N29	)						SERVICE LOANERS F&I OTHER INTEREST-FLOOR PL	AN NCE				(		) ( 4	4737 4747 4757	R T M

			rage 4 Addit Rules
F01	SS	4	New Finance contract income Bucket 4301 and zero contract count Bucket 4303. MUST Enter contract count.
F02	SS	4	New Insurance contract income Bucket 4321 and zero contract count Bucket 4323. MUST Enter contract count.
F05	SS	4	New Gap Insurance contract income Bucket 4391 and zero contract count Bucket 4393.  MUST Enter contract count.
F03	SS	4	New Extended Service contract income Bucket 4341 and zero contract count Bucket 4343. MUST Enter contract count.
F04	SS	4	NEW F & I INCOME OUT OF BALANCE (WITHIN +/- \$10) + 4301 + 4391 + 4351 + 4311 + 4331 + 4361 + 4321 + 4341 + 4371  COMPARED TO BUCKET 4381
F09	SS	4	Used Finance contract income Bucket 4406 and zero contract count Bucket 4401. MUST Enter contract count.
F10	SS	4	Used Insurance contract income Bucket 4426 and zero contract count Bucket 4421. MUST Enter contract count.
F06	SS	4	Used Gap Insurance contract income Bucket 4496 and zero contract count Bucket 4491.  MUST Enter contract count.
F11	SS	4	Used Extended Service contract income Bucket 4446 and zero contract count Bucket 4441.  MUST Enter contract count.
F12	SS	4	USED F&I INCOME OUT OF BALANCE (WITHIN +/- \$10) + 4406
			COMPARED TO BUCKET 4486
F20	W	4	NEW F&I UNITS FINANCE CONTRACTS FOR THE MONTH BUCKET 4302 LESS THAN 0 OR GREATER THAN 1200.
F21	W	4	NEW F&I UNITS INSURANCE CONTRACTS FOR THE MONTH BUCKET 4322 LESS THAN 0 OR GREATER THAN 1200.
F19	W	4	NEW F&I UNITS GAP INSURANCE CONTRACTS FOR THE MONTH BUCKET 4392 LESS THAN 0 OR GREATER THAN 1200.
F22	W	4	NEW F&I UNITS EXT. SERVICE CONTRACTS FOR THE MONTH BUCKET 4342 LESS THAN 0 OR GREATER THAN 1200.
F23	W	4	USED F&I UNITS FINANCE CONTRACTS FOR THE MONTH BUCKET 4400 LESS THAN 0 OR GREATER THAN 1200.
F24	W	4	USED F&I UNITS INSURANCE CONTRACTS FOR THE MONTH BUCKET 4420 LESS THAN 0 OR GREATER THAN 1200.
F18	W	4	USED F&I UNITS GAP INSURANCE CONTRACTS FOR THE MONTH BUCKET 4490 LESS THAN 0 OR GREATER THAN 1200.
F25	W	4	USED F&I UNITS EXT. SERVICE CONTRACTS FOR THE MONTH BUCKET 4440 LESS THAN 0 OR GREATER THAN 1200.

F30	W	4	NEW F&I UNITS FINANCE CONTRACTS BUCKET 4303 YTD IS LESS THAN 0 OR GREATER THAN 5,000.
F31	W	4	NEW F&I UNITS INSURANCE CONTRACTS BUCKET 4323 YTD IS LESS THAN 0 OR GREATER THAN 5,000.
F28	W	4	NEW F&I UNITS GAP INSURANCE CONTRACTS BUCKET 4393 YTD IS LESS THAN 0 OR GREATER THAN 5,000.
F32	W	4	NEW F&I UNITS EXT SERVICE CONTRACT BUCKET 4343 YTD IS LESS THAN 0 OR GREATER THAN 5,000.
F33	W	4	USED F&I UNITS FINANCE CONTRACTS BUCKET 4401 YTD IS LESS THAN O OR GREATER THAN 5,000.
F34	W	4	USED F&I UNITS INSURANCE CONTRACTS BUCKET 4421 YTD IS LESS THAN O OR GREATER THAN 5,000.
F29	W	4	USED F&I UNITS GAP INSURANCE CONTRACTS BUCKET 4491 YTD IS LESS THAN 0 OR GREATER THAN 5,000.
F35	W	4	USED F&I UNITS EXT SERVICE CONTRACT BUCKET 4441 YTD IS LESS THAN O OR GREATER THAN 5,000.
F36	W	4	FINANCE CONTRACTS NEW VEHICLE SALES BUCKET 4301 DIVIDED BY UNITS BUCKET 4303 IS LESS THAN (\$150) OR GREATER THAN \$3500 PER CONTRACT. Verify contract units are correct
F37	W	4	INSURANCE CONTRACTS NEW VEHICLE SALES BUCKET 4321 DIVIDED BY UNITS BUCKET 4323 IS LESS THAN (\$150) OR GREATER THAN \$3500 PER CONTRACT. Verify contract units are correct.
F42	W	4	GAP INSURANCE CONTRACTS NEW VEHICLE SALES BUCKET 4391 DIVIDED BY UNITS BUCKET 4393 IS LESS THAN (\$150) OR GREATER THAN \$3500 PER CONTRACT. Verify contract units are correct.
F38	W	4	EXT.SERVICE CONTRACTS NEW VEHICLE SALES BUCKET 4341 DIVIDED BY UNITS BUCKET 4343 IS LESS THAN (\$150) OR GREATER THAN \$3500 PER CONTRACT. Verify contract units are correct.
F39	W	4	FINANCE CONTRACTS USED VEHICLE SALES BUCKET 4406 DIVIDED BY UNITS BUCKET 4401 IS LESS THAN (\$150) OR GREATER THAN \$3500 PER CONTRACT. Verify contract units are correct.
F40	W	4	INSURANCE CONTRACTS USED VEHICLE SALES BUCKET 4426 DIVIDED BY UNITS BUCKET 4421 IS LESS THAN (\$150) OR GREATER THAN \$3500 PER CONTRACT. Verify contract units are correct.
F43	W	4	GAP INSURANCE CONTRACTS USED VEHICLE SALES BUCKET 4496 DIVIDED BY UNITS BUCKET 4491 IS LESS THAN (\$150) OR GREATER THAN \$3500 PER CONTRACT. Verify contract units are correct.
F41	W	4	EXT.SERVICE CONTRACTS USED VEHICLE SALES BUCKET 4446 DIVIDED BY UNITS BUCKET 4441 IS LESS THAN (\$150) OR GREATER THAN \$3500 PER CONTRACT. Verify contract units are correct.
M25	SS	4	Reconditioning units car Bucket 4251 and no dollars Bucket 4253 or vice versa. Reconditioning dollar cost or number of units are missing. MUST ENTER UNITS OR MONEY Verify reconditioning dollars and units entered.
M26	SS	4	Reconditioning units SUV/Truck Bucket 4257 and no dollars Bucket 4259 or vice versa. Reconditioning dollar cost or number of units are missing. Verify reconditioning dollars and units entered.
M27	W	4	Reconditioning cost per unit cars questionable. Bucket 4253 divided by Bucket 4251 is less than \$5 or greater than \$3,000. Verify reconditioning dollars and units entered.
M28	W	4	Reconditioning cost per unit SUV/Truck questionable. Bucket 4259 divided by Bucket 4257 is less than \$5 or greater than \$3,000. Verify reconditioning dollars and units entered.
N25	W	4	TOTAL NEW VEHICLE GROSS CARRY FORWARD INACCURATE (WITHIN +/- \$10) BUCKET 3707 COMPARED TO BUCKET 4501 GREATER THAN \$10

#### Page 4 Audit Rules N26 SS 4 TOTAL NEW VEHICLE GROSS OUT OF BALANCE (WITHIN +/- \$10) + 4501 - 4511 + 4521 **COMPARED TO BUCKET 4541** N31 W 4 TOTAL NEW F&I INCOME CARRY- FORWARD INACCURATE WITHIN +/- \$10 **BUCKET 4381 NOT EQUAL TO BUCKET 4521** N27 SS 4 TOTAL NEW VARIABLE EXPENSE OUT OF BALANCE (WITHIN +/- \$10) + 4551 + 4571 - 4591 + 4561 + 4581 + 4601 **COMPARED TO BUCKET 4611** N28 SS 4 VARIABLE GROSS NEW OUT OF BALANCE (WITHIN +/- \$10) + 4541 - 4611 COMPARED TO BLICKET 4634

KET 4771
KET 4781
KET 4176
KE1 4170
KET 4186
KET 4186
KET 4186
KET

**COMPARED TO BUCKET 4086** 

U89	SS	4	TOTAL USED CAR RETAIL GROSS OUT OF BALANCE (WITHIN +/- \$10) + 4007 + 4027 + 4017
			COMPARED TO BUCKET 4177
U92	SS	4	TOTAL USED SUV/TRUCKS RETAIL GROSS OUT OF BALANCE (WITHIN +/- \$10) + 4037 + 4067
			+ 4057 + 4047 COMPARED TO BUCKET 4187
			COMITANED TO BOOKET 4107
U04	SS	4	TOTAL USED RETAIL GROSS OUT OF BALANCE (WITHIN +/- \$10)
			+ 4177 + 4187 + 4077
			COMPARED TO BUCKET 4087
U05	SS	4	TOTAL USED WHOLESALE GROSS OUT OF BALANCE (WITHIN +/- \$10)
			+ 4097 + 4117 - 4137 + 4237 + 4247
			COMPARED TO BUCKET 4147
U06	SS	4	TOTAL USED VEHICLE GROSS OUT OF BALANCE (WITHIN +/- \$10)
			+ 4087 + 4147 COMPARED TO BUCKET 4157
1107			
U07	W	4	TOTAL USED VEHICLE GROSS CARRY-FORWARD INACCURATE WITHIN +/- \$10  BUCKET 4157 NOT EQUAL TO BUCKET 4507
U08	SS	4	TOTAL USED VEHICLE GROSS OUT OF BALANCE (WITHIN +/- \$10)
			+ 4507 - 4517 + 4527 COMPARED TO BUCKET 4547
U09	SS	4	TOTAL USED VARIABLE EXPENSE OUT OF BALANCE (WITHIN +/- \$10)
			+ 4557 + 4577 + 4607 + 4567
			COMPARED TO BUCKET 4617
U10	SS	4	USED VARIABLE GROSS OUT OF BALANCE (WITHIN +/- \$10)
			+ 4547 - 4617 COMPARED TO BUCKET 4627
D98	SS	4	TOTAL ADVERTISING - USED INACCURATE WITHIN +/- \$10  BUCKET 4297 NOT EQUAL TO BUCKET 4677
U11	SS	4	TOTAL USED SEMI-FIXED EXPENSE OUT OF BALANCE (WITHIN +/- \$10)
			+ 4637 + 4677 + 4727 - 4767
			+ 4647 - 4697 + 4737 + 4657 + 4707 + 4747
			+ 4667
1140	00	4	
U12	SS	4	USED SELLING GROSS OUT OF BALANCE (WITHIN +/- \$10) + 4627 - 4777
			COMPARED TO BUCKET 4787

U13	W	4	TOTAL USED F&I NET CARRY-FORWARD INACCURATE (WITHIN +/- \$10)  BUCKET 4486 NOT EQUAL TO BUCKET 4527
U14	W	4	TOTAL USED VEHICLE SALES CARRY FORWARD INACCURATE (WITHIN +/- \$10) BUCKET 4156 NOT EQUAL TO BUCKET 4537
U15	W	4	Used Car Retail (Non Certified) gross questionable. Bucket 4007 divided by Bucket 4004 gross per unit is less than (\$1500) or greater than \$4,000. Verify unit counts and gross dollars.
U61	W	4	FBA GOLD/FBA EV/LINCOLN CPO Cars retail (Franchise Only) gross questionable. Bucket 4017 divided by Bucket 4014 gross per units is less than (\$1500) or greater than \$4,000. Verify unit counts and gross dollars.
U16	W	4	FBA BLUE CAR RETAIL gross questionable. Bucket 4027 divided by Bucket 4024 gross per unit is less than (\$1500) or greater than \$4,000 Verify unit counts and gross dollars.
U17	W	4	Used SUV/Truck (Non Certified) retail gross questionable. Bucket 4037 divided by Bucket 4034 gross per unit is less than (\$1500) or greater than \$4,000. Verify unit counts and gross dollars.
U85	W	4	FBA GOLD/FBA EV/LINCOLN CPO SUV/Truck (Franchise Only) retail gross questionable. Bucket 4047 divided by Bucket 4044 gross per units is less than (\$1500) or greater than \$4,000. Verify unit counts and gross dollars.
U18	W	4	Used Medium/Heavy truck retail gross questionable. Bucket 4057 divided by Bucket 4054 gross per unit is less than (\$1500) or greater than \$10,000. Verify unit counts and gross dollars.
U19	W	4	FBA BLUE SUV/TRUCK RETAIL gross questionable. Bucket 4067 divided by Bucket 4064 gross per unit is less than (\$1500) or greater than \$4,500. Verify unit counts and gross dollars.
U20	W	4	Used car wholesale gross questionable. Bucket 4097 divided by Bucket 4094 gross is less than (\$1500) or greater than \$3,000. Verify unit counts and gross dollars.
U21	W	4	CAR OFF LEASE gross questionable. Bucket 4237 divided by Bucket 4234 gross per unit is less than (\$1500) or greater than \$3,000. Verify unit counts and gross dollars.
U22	W	4	Used SUV/Truck wholesale gross questionable. Bucket 4117 divided by Bucket 4114 gross per unit is less than (\$1500) or greater than \$3,000. Verify unit counts and gross dollars.
U23	W	4	SUV/TRUCK OFF LEASE gross questionable. Bucket 4247 divided by Bucket 4244 gross per unit is less than (\$1500) or greater than \$3,000. Verify unit counts and gross dollars.
U26	W	4	TOTAL USED RETAIL UNITS BUCKET 4082 FOR THE MONTH LESS THAN (50) OR GREATER THAN 900.
U27	W	4	TOTAL USED WHOLESALE UNITS BUCKET 4142 FOR THE MONTH LESS THAN (50) OR GREATER THAN 900.
U28	W	4	USED CAR (NON CERTIFIED) VEHICLE ACTIVITY CAR RETAIL UNITS LESS THAN LAST MONTHS YTD UNITS CURRENT MONTH BUCKET 4002 LESS THAN PRIOR MONTH BUCKET 4002
U60	W	4	FBA GOLD/FBA EV/LINCOLN CPO CARS (FRANCHISE ONLY) RETAIL UNITS LESS THAN LAST MONTHS YTD UNITS CURRENT MONTH BUCKET 4012 LESS THAN PRIOR MONTH BUCKET 4012
U29	W	4	FBA BLUE VEHICLE ACTIVITY CAR RETAIL UNITS LESS THAN LAST MONTHS YTD UNITS. CURRENT MONTH BUCKET 4022 LESS THAN PRIOR MONTH BUCKET 4022

U30	W	4	USED SUV/TRUCK (NON CERTIFIED) VEHICLE ACTIVITY TRUCK RETAIL UNITS LESS THAN LAST MONTHS YTD UNITS. CURRENT MONTH BUCKET 4032 LESS THAN PRIOR MONTH BUCKET 4032
U31	W	4	USED TRUCK VEHICLE ACTIVITY COMMERCIAL TRUCK RETAIL UNITS LESS THAN LAST MONTHS YTD UNITS. CURRENT MONTH BUCKET 4052 LESS THAN PRIOR MONTH BUCKET 4052
U84	W	4	FBA GOLD/FBA EV/LINCOLN CPO SUV/TRUCK (FRANCHISE ONLY) RETAIL UNITS LESS THAN LAST MONTHS YTD UNITS. CURRENT MONTH BUCKET 4042 LESS THAN PRIOR MONTH BUCKET 4042
U32	W	4	FBA BLUE SUV/TRUCK RETAIL UNITS LESS THAN LAST MONTHS YTD UNITS. CURRENT MONTH BUCKET 4062 LESS THAN PRIOR MONTH BUCKET 4062
U33	W	4	USED CAR VEHICLE ACTIVITY CAR WHOLESALE UNITS LESS THAN LAST MONTHS YTD UNITS. CURRENT MONTH BUCKET 4092 LESS THAN PRIOR MONTH BUCKET 4092
U34	W	4	CAR OFF LEASE VEHICLE ACTIVITY UNITS LESS THAN LAST MONTHS YTD UNITS. CURRENT MONTH BUCKET 4232 LESS THAN PRIOR MONTH BUCKET 4232
U35	W	4	USED SUV/TRUCK VEHICLE ACTIVITY TRUCK WHOLESALE UNITS LESS THAN LAST MONTHS YTD UNITS. CURRENT MONTH BUCKET 4112 LESS THAN PRIOR MONTH BUCKET 4112
U36	W	4	SUV/TRUCK OFF LEASE VEHICLE ACTIVITY WHOLESALE UNITS LESS THAN LAST MONTHS YTD UNITS. CURRENT MONTH BUCKET 4242 LESS THAN PRIOR MONTH BUCKET 4242
U87	SS	4	TOTAL USED CARS RETAIL UNITS OUT OF BALANCE + 4004 + 4024 + 4014 COMPARED TO BUCKET 4174
U90	SS	4	TOTAL USED SUV/TRUCKS RETAIL UNITS OUT OF BALANCE  + 4034 + 4064  + 4054 + 4044  COMPARED TO BUCKET 4184
U37	SS	4	TOTAL USED RETAIL UNITS OUT OF BALANCE + 4174 + 4184
			COMPARED TO BUCKET 4084
U38	SS	4	TOTAL USED WHOLESALE UNITS OUT OF BALANCE + 4094
			COMPARED TO BUCKET 4144
U39	SS	4	TOTAL USED VEHICLE UNITS OUT OF BALANCE
			+ 4084
U40	SS	4	Used Car Retail (Non Certified) sales Bucket 4006 without units Bucket 4004 or vice versa. Sales dollars and/or units are missing. Cannot show sales money without units or vice versa.  MUST Check unit counts and sales dollars.
U62	SS	4	FBA GOLD/FBA EV/LINCOLN CPO Car retail (Franchise Only) sales Bucket 4016 without units Bucket 4014 or vice versa. Sales dollars and/or units are missing. Cannot show sales money without units or vice versa. MUST Check unit counts and sales dollars.
U41	SS	4	FBA BLUE CAR RETAIL sales Bucket 4026 without units Bucket 4024 or vice versa. Sales dollars and/or units are missing. Cannot show sales money without units or vice versa. MUST Check unit counts and sales dollars.

U42	SS	4	Used SUV/Truck (Non Certified) retail sales Bucket 4036 without units Bucket 4034 or vice versa. Sales dollars and/or units are missing. Cannot show sales money without units or vice versa.  MUST Check unit counts and sales dollars.
U86	SS	4	FBA GOLD/FBA EV/LINCOLN CPO SUV/Truck retail (Franchise Only) sales Bucket 4046 without units Bucket 4044 or vice versa. Sales dollars and/or units are missing. Cannot show sales money without units or vice versa. MUST Check unit counts and sales dollars.
U43	SS	4	Used Medium/Heavy truck retail sales Bucket 4056 without units Bucket 4054 or vice versa. Sales dollars and/or units are missing. Cannot show sales money without units or vice versa.  MUST Check unit counts and sales dollars.
U44	SS	4	FBA BLUE SUV/TRUCK RETAIL sales Bucket 4066 without units Bucket 4064 or vice versa. Sales dollars and/or units are missing. Cannot show sales money without units or vice versa.  MUST Check unit counts and sales dollars.
U45	SS	4	Used car wholesale sales Bucket 4096 without units Bucket 4094 or vice versa. Sales dollars and/or units are missing. Cannot show sales money without units or vice versa. MUST Check unit counts and sales dollars.
U46	SS	4	CAR OFF LEASE sales Bucket 4236 without units Bucket 4234 or vice versa. Sales dollars and/or units are missing. Cannot show sales money without units or vice versa.  MUST Check unit counts and sales dollars.
U47	SS	4	Used SUV/Truck wholesale sales Bucket 4116 without units Bucket 4114 or vice versa. Sales dollars and/or units are missing. Cannot show sales money without units or vice versa.  MUST Check unit counts and sales dollars.
U48	SS	4	SUV/TRUCK OFF LEASE sales Bucket 4246 without units Bucket 4244 or vice versa. Sales dollars and/or units are missing. Cannot show sales money without units or vice versa.  MUST Check unit counts and sales dollars.
U49	W	4	Total Used Retail Units (Bucket 4084). Has Year to date units greater than 3,000. Must check unit counts posted and correct before sending if posting is wrong.
U82	W	4	Total Used wholesale units (Bucket 4144). Has Year to date units greater than 3,000. Must check unit counts posted and correct before sending if posting is wrong.
U78	W	4	FBA GOLD/FBA EV/LINCOLN CPO Car retail (Franchise Only) units has an invaild value.  Bucket 4014 not equal to zero. FORD OF CANADA DEALERS CANNOT USE.
U79	W	4	FBA GOLD/FBA EV/LINCOLN CPO Car retail (Franchise Only) sales has an invaild value.  Bucket 4016 not equal to zero. FORD OF CANADA DEALERS CANNOT USE.
U80	W	4	FBA GOLD/FBA EV/LINCOLN CPO Car retail (Franchise Only) gross has an invaild value.  Bucket 4017 not equal to zero. FORD OF CANADA DEALERS CANNOT USE.
U93	W	4	FBA GOLD/FBA EV/LINCOLN CPO SUV/Truck retail (Franchise Only) units has an invaild value.  Bucket 4044 not equal to zero. FORD OF CANADA DEALERS CANNOT USE.
U94	W	4	FBA GOLD/FBA EV/LINCOLN CPO SUV/Truck retail (Franchise Only) sales has an invaild value.  Bucket 4046 not equal to zero. FORD OF CANADA DEALERS CANNOT USE.
U95	W	4	FBA GOLD/FBA EV/LINCOLN CPO SUV/Truck retail (Franchise Only)gross has an invaild value.  Bucket 4047 not equal to zero. FORD OF CANADA DEALERS CANNOT USE.

# Changes Page 5 NO CHANGES

	DEALER					P8	A CO	ODE		5	SALES CC	DE		M	ONTH		PG 5
Щ	MON	YTD YTD	MON YTD			MON		YTD	ARTMENT	MON	YTD	MON		BODY	SHOP DEPA	MON	YTD
1	5070		GRS%SLS	WHOLESALE*	s					GRS%	SLS					GRS'	%SLS
2	5071				G			LABO	R RATES	3		RO ANALYS	212	TR.	AFFIC	SALES	PER R O
3	5072			WHLS JB INC	G	REF	PAIR	BODY	١	N&P	INTERNAL	THO AINALT		RO (	COUNT	PARTS	LABOR
4	5073	P04		TOTAL WHSL	G	ORD 5251	M19	<sup>5252</sup> M20	5253		5254 M22	REPAIR	М		M04	М	09
5	5074			COUNTER	S	.INC 5312	M80	<sup>5313</sup> M81	5314	M82	<sup>5315</sup> M83	SHOP	Υ	5544	M14		
6	5075			RETAIL*	G							BODY	М		M05	М	10
7	5076	M14, M0	4 M09	REPAIR	s		5316	M14, M	<b>04</b> N	/109		SHOP	Υ	5546	M15		
8	5077			SHOP	G		5317					W&P CLM	м		M06	М	11
9	5078	M17, M0	7 M12	ESP REPAIR	s		531	<sup>18</sup> M17,	M07	M12		SERV	Υ	5548	M16		
10	5079			SHOP	G		5319					W&P CLM	м		M44	М	45
11	5080			JOB INCENTIVE	G							B/S	Υ	5550	M31		
12	5081	M16, M0	6 M11	WARRANTY	s		5321	M16 M	06 N	/111		ESP	м		M07	М	12
13	5082			& POL CLM (SERV)	G		5322					REPAIR	Υ	5552	M17		
14	5083	M18, M0	8 M13	INTERNAL	s		5323	M18, M	08 N	<i>I</i> 113			м		M08	М	13
15	5084	<u> </u>		(SERVICE)	G		5324	,				INTERNAL	Υ	5554	M18		
16				UNAPPLIED TIME	G		5325						55	555			
17	5086			SUBLET	s		5326						55	556			
18	5087			REPAIRS	G		5327			T			55	557			
19	5088		<u> </u>	OTHER	s		5328						*MF	MO: OT	HER FRAN	PARTS DEPT	
20	5089			MERCHANDISE	G		5329			T		WHOLES		s		5619	
21	5090	M46,M48		PARTS SALES	s		5330	M46.M48				1		G		5620	
22	5091			SERV - OTH FRANCHISE	G		5331			T		COUNTE	R	s		5621	
23	5092	P01		TOTAL PARTS	s		N	NON FOMOCO D	LIALSO	NIY		RETAIL		G		5622	
24		P05	I	SALES-SERV	G			O: OTHER FRAN PA				INCIAIL		I <sub>Q</sub>			
25	5004	M15, M0	5 M10	BODY SHOP	s			MONTH		YTD			55	564 N	115. M	)5 M10	ĺ
26	5095	WIIO, WO	WITO	1	G	_	14	NONTH		<u>И</u> 50			55	565	110, 101	IVIIO	
-	5096	M15, M0	5 M10	(METAL)			$\neg$	TDAFFIO					55	566	115, M	M10	
27	5097	IVI 15, IVIU	IVITO	BODY SHOP	S	RO		TRAFFIC		LES PER F			55	567	i i ə, ivi	05 M10	
28	5098	M24 M4	1 145	(PAINT)	G	ANALYS	15	RO COUNT	PART		ABOR	<u> </u>	55	568	124 M	1 1445	
29	5099	M31, M4	4 M45	WARRANTY &	S	SERVICE	<u> </u> -	M46 5279 M48		M51	_	<u> </u>	55	569	131, M4	4 M45	
30		M40 M0	0 140	POL CLMS (B/S)	G	OTH FRAN	+	MHO		NACO	_		55	570	140 140	10 140	
31	5101	M18, M0	8 M13	INTERNAL	S	BODY RO	-  -	M47 5281 M49		M52	_			571	118, M	08 M13	
32	5102			(BODY SHOP)	G	OTH FRAN	5284	IVI-49						572			
33	5103		1	MATERIALS	S		5285						_	573			
34		M47,M49			G									_	47,M49		
35	5105	IVI47,IVI49		PARTS SALES	S					_	_	-		575	47,10149		
36	5100	DAG		BODY - OTH FRANCHISE	G			UCTIVITY/ EFFIC					-				
37	5407	P02	1	TOTAL PARTS	S	SERVIC			MC	HTMC		YTD	4				
38	5108	P06		SALES- BODY		Available Cl						64 M67	-				
39	5109	-		DISCOUNTS EARNED	_	Actual Retail H					·	65 M68					
40	5440			INVENTORY ADJ	-	Flat Rate Ho	5340		_		5458 M	66 <b>M69</b>	56	580			
41		P03		TOTAL	s		5341	301		1					01		
42	/ 51112	P07		DEPARTMENTS	G		J341	S02					95	~' [[	02		
43	/ / ====	( )	1	COS LIFO	$\vdash$		5340			1				583			
44	5113			TOTAL	G		5343	300					_	383			
45	PARTS EXPE	ENSE	%PARTS GRS			SERV SA	5344	EXPENSE		%SERV	GRS	BODY		<b>S EXPE</b> 584	NSE	% BD	Y GRS
46	5114			COMP - MGRS.			5345		+					585			
47	5115			SAL-OTHER			5346		+					586			<u> </u>
48				COMM&INC-OTH					_								<u> </u>
49	5117	, ,		ADVERT/PROMO	,		5347		$\downarrow$			ļ, .		587			<b>—</b>
50	5131	( )		ADVERTISING REBATES	(	)	5361	_ \	)			( )		601 (	)		<u> </u>
51	5119			TRAINING			5349							589			
52	5120			POLICY ADJ			5350						_	590			
53	5121			SERV LOANER			5351							591			
54	5122			TOOLS & SUPP			5352						_	592			
55	5123			FREIGHT			5353							593			
56	5124			EQ. & VEH MAINT			5354							594			
57	5125			INV CNTRL & DP			5355							595			
58	5126			VAC/TO PAY-TECH			5356		$\perp$				55	596			
59	5127	P08		TOT SALES EXP			5357	S03					55	597 T	03		
60	5128	P09		SELLING GROSS			5358	S04					55	598 <b>T</b>	04		
61	( ) 5129	( )		SHOP PARTS GROSS TRANSFER			5359						55	599			
62	5130	P10		ADJ SELLING GRS			5360	S05					56	600 T	05		
												•	•				

M04	SS	5	Repair Shop parts sales Bucket 5076 or labor sales Bucket 5316 and zero repair shop traffic count Bucket 5544. Repair shop sales are shown without showing repair shop repair order counts. MUST Enter repair shop RO counts.
M05	SS	5	Body Shop parts sales Buckets 5094 OR 5096 or labor sales Buckets 5564 OR 5566 and zero body shop traffic count Bucket 5546. Body shop sales are shown without showing body shop repair order counts. MUST Enter body shop RO counts.
M06	SS	5	W&P (service) parts sales Bucket 5081 or labor sales Bucket 5321 and zero W&P traffic count Bucket 5548. W&P sales are shown without showing W&P repair order counts. MUST Enter W&P RO counts.
M07	SS	5	Repair shop ESP sales Bucket 5078 or labor ESP sales Bucket 5318 and zero ESP traffic count Bucket 5552. ESP sales are shown without showing ESP repair order counts. MUST Enter ESP RO counts.
M08	SS	5	Internal parts sales Buckets 5083 OR 5100 or labor sales Buckets 5323 OR 5570 and zero internal traffic count Bucket 5554. Internal sales are shown without showing internal repair order counts. MUST Enter internal RO counts.
M09	W	5	Combined parts and service sales per Repair Shop RO. Buckets 5076 plus 5316 divided by 5544 less than \$15 or greater than \$1,500. Verify RO count and sales dollar entries.
M10	W	5	Combined parts and service sales per Body Shop RO. Buckets 5094 plus 5096 plus 5564 plus 5566 divided by 5546 less than \$25 or greater than \$5,000. Verify repair order count and sales dollar entries.
M11	W	5	Combined parts, and service sales per W&P claim (service) RO. Buckets 5081 plus 5321 divided 5548 less than \$25 or greater than \$2,000. Verify repair order count and sales dollar entries.
M12	W	5	Combined ESP parts and service sales per ESP RO. Buckets 5078 plus 5318 divided by 5552 less than \$25 or greater than \$1,500. Verify repair order count and sales dollar entries.
M13	W	5	Combined parts, service and body shop sales per Internal RO. Buckets 5083 plus 5100 plus 5323 plus 5570 divided by 5554 less than \$10 or greater than \$1,500. Verify repair order count and sales dollar entries.
M14	SS	5	Repair shop traffic count Bucket 5544 and no parts and no labor sales Buckets 5076 OR 5316. Sales dollars are not shown to account for repair orders shown. MUST Verify sales dollar and repair order count entries.
M15	SS	5	Body Shop traffic count Bucket 5546 and no parts and no labor sales Buckets 5094 OR 5096 OR 5564 OR 5566. Sales dollars are not shown to account for repair orders shown. MUST Verify sales dollar and repair order count entries.
M16	SS	5	W&P (Service) traffic count Bucket 5548 and no parts and no labor sales Buckets 5081 OR 5321. Sales dollars are not shown to account for repair orders shown. MUST Verify sales dollar and repair order count entries.
M17	SS	5	ESP traffic count Bucket 5552 and no parts and no labor sales Buckets 5078 OR 5318. Sales dollars are not shown to account for repair orders shown. MUST Verify sales dollar and repair order count entries.
M18	SS	5	Internal traffic count Bucket 5554 and no parts and no labor sales Buckets 5083 OR 5100 OR 5323 OR 5570. Sales dollars are not shown to account for repair orders shown.  MUST Verify sales dollar and repair order count entries.
M19	SS	5	Repair shop Ford labor rate questionable Bucket 5251. Labor rate shown is more than \$500.00. Verify labor rate entered (both dollars and cents must be entered).
M20	SS	5	Body Shop Ford labor rate questionable Bucket 5252. Labor rate shown is more than \$500.00. Verify labor rate entered (both dollars and cents must be entered).
M21	SS	5	W&P claims Ford labor rate questionable Bucket 5253. Labor rate shown is more than \$500.00. Verify labor rate entered (both dollars and cents must be entered).
M22	SS	5	Internal Ford labor rate questionable Bucket 5254. Labor rate shown is Greater than \$500.00.

Verfiy labor rate entered (both dollars and cents must be entered).

M80	SS	5	Repair shop Lincoln labor rate questionable Bucket 5312. Labor rate shown is more than \$500.00.
			Verify labor rate entered (both dollars and cents must be entered).

M81 SS 5 Body Shop Lincoln labor rate questionable Bucket 5313. Labor rate shown is more than \$500.00. Verify labor rate entered (both dollars and cents must be entered).

M82	SS	5	W&P claims Lincoln labor rate questionable Bucket 5314. Labor rate shown is more than \$500.00. Verify labor rate entered (both dollars and cents must be entered).
M83	SS	5	Internal Lincoln labor rate questionable Bucket 5315. Labor rate shown is Greater than \$500.00. Verify labor rate entered (both dollars and cents must be entered).
M31	SS	5	W&P (Body) traffic count Bucket 5550 and no parts and no labor sales Buckets 5098 and 5568. Sales dollars are not shown to account for repair orders shown. MUST SHOW DOLLARS/R.O. COUNT OR IF NO MONEY REMOVE R.O. COUNT
M44	SS	5	W&P (body) parts sales Bucket 5098 or labor sales Bucket 5568 and zero W&P traffic count Bucket 5550. W&P sales are shown without showing W&P repair order counts. Enter W&P repair order counts.
M45	W	5	Combined parts and body shop sales per W&P claim RO Buckets 5098 plus 5568 divided by 5550 less than \$10 or greater than \$2,000. Verify RO count and sales dollar entries.
M46	SS	5	Other Franchise Service parts sales Bucket 5090 or labor sales Bucket 5330 and zero Other Franchise traffic count Bucket 5279. Non Franchise Service sales are shown without showing Non Franchise repair order counts. MUST Enter Other Franchise Service repair order counts.
M47	SS	5	Other Franchise Body parts sales Bucket 5104 or labor sales Bucket 5574 and zero Other Franchise Body traffic count Bucket 5281. Other Franchise Body sales are shown without showing Other Franchise Body repair order counts. MUST Enter Other Franchise Body repair order counts.
M48	SS	5	Other Franchise Service traffic count Bucket 5279 and no parts Bucket 5090 and no labor sales Bucket 5330. Sales dollars are not shown to account for repair orders shown. Verify sales dollar and repair order count entries.
M49	SS	5	Other Franchise Body traffic count Bucket 5281 and no parts Bucket 5104 and no labor sales Bucket 5574. Sales dollars are not shown to account for repair orders shown. Verify sales dollar and repair order count entries.
M50	W	5	OTHER FRANCHISE PURCHASES UNREASONABLE BUCKET 5385 IS LESS THAN 0 OR GREATER THAN 5,000,000
M51	W	5	Combined parts and service sales per Other Franchise Service ROs Buckets 5090 plus 5330 divided by Bucket 5279 is less than \$5 or greater than \$5,000. Verify RO count and sales dollar entries.
M52	W	5	Combined parts and service sales per Other Franchise Body Ros Buckets 5104 plus 5574 divided by Bucket 5281 is less than \$5 or greater than \$5,000. Verify RO count and sales dollar entries.
M64	W	5	Memo: Productivity/Efficiency available clocked hours questionable.  Bucket 5456 is less than 0 or greater than 75,000.  Clocked hours should be posted, not dollars/payroll.
M65	W	5	Memo: Productivity/Efficiency Actual retail hours questionable.  Bucket 5457 is less than 0 or greater than 75,000.  Actual hours should be posted, not dollars/payroll.
M66	W	5	Memo: Productivity/Efficiency Flat Rate hours questionable.  Bucket 5458 is less than 0 or greater than 75,000.  Flat Rate hours should be posted, not dollars/payroll.
M67	SS	5	Memo: Productivity/Efficiency Available Clocked Hours Bucket 5456 Has Values with no Values in Buckets 5457 and 5458.  If you post one all must be filled out.
M68	SS	5	Memo: Productivity/Efficiency Actual retail Hours worked Bucket 5457 Has Values with no Values in Buckets 5456 and 5458. If you post one all must be filled out.

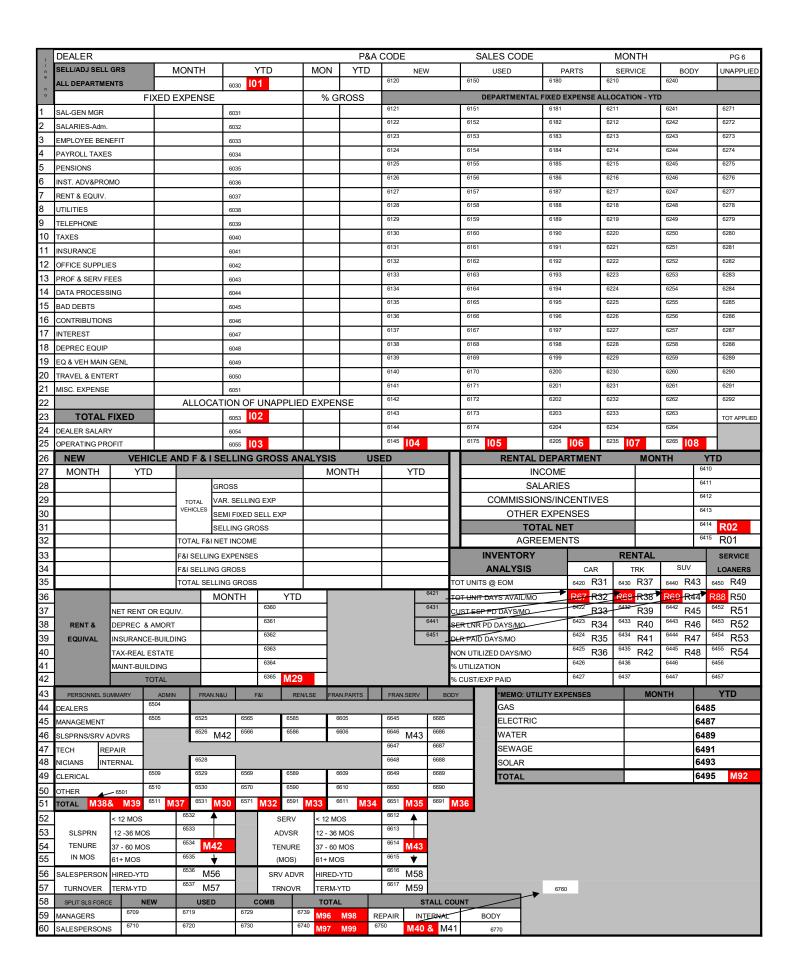
M69	SS	5	Memo: Productivity/Efficiency Flat Rate Hours worked Bucket 5458 Has Values with no Values in Buckets 5456 and 5457. If you post one all must be filled out.	
P01	SS	5	TOTAL PARTS SALES TO SERVICE OUT OF BALANCE (WITHIN +/- \$10) + 5076 + 5083 + 5088 + 5078 + 5086 + 5090 + 5081	
			COMPARED TO BUCKET	5092
P02	SS	5	TOTAL PARTS SALES TO BODY SHOP OUT OF BALANCE (WITHIN +/- \$10) + 5094 + 5098 + 5102	
			+ 5096 + 5100 + 5104	F400
			COMPARED TO BUCKET	5106
P03	SS	5	TOTAL PARTS SALES OUT OF BALANCE (WITHIN +/- \$10) + 5070 + 5092 + 5106 + 5074	
			COMPARED TO BUCKET	5110
P04	SS	5	PARTS WHOLESALE GROSS OUT OF BALANCE (WITHIN +/- \$10) + 5071 + 5072	
			COMPARED TO BUCKET:	5073
P05	SS	5	PARTS GROSS ON SALES TO SERVICE OUT OF BALANCE (WITHIN +/- \$10)	
			+ 5077 + 5082 + 5089 + 5079 + 5084 + 5091	
			+ 5079 + 5084 + 5091 + 5080 + 5087	
			COMPARED TO BUCKET	5093
P06	SS	5	PARTS GROSS ON SALES TO BODY SHOP OUT OF BALANCE (WITHIN +/- \$10)	
			+ 5095 + 5099 + 5103 + 5097 + 5101 + 5105	
			COMPARED TO BUCKET	5107
P07	SS	5	TOTAL PARTS GROSS OUT OF BALANCE (WITHIN +/- \$10)	
			+ 5073 + 5093 + 5108 + 5075 + 5107 + 5109	
			COMPARED TO BUCKET:	5111
P08	SS	5	TOTAL PARTS SALES EXPENSE OUT OF BALANCE (WITHIN +/- \$10)	
			+ 5114 - 5131 + 5122 + 5126	
			+ 5115 + 5119 + 5123 - 5110 + 5120 + 5124	
			+ 5116 + 5120 + 5124 + 5117 + 5121 + 5125	
			COMPARED TO BUCKET	5127
P09	SS	5		
			+ 5113 - 5127 COMPARED TO 5128	
P10	SS	5	PARTS ADJUSTED SELLING GROSS OUT OF BALANCE (WITHIN +/- \$10)	
			+ 5128 - 5129 COMPARED TO BUCKET :	5130
D44	00	E		
P11	SS	5	TOTAL PARTS GROSS INCLUDING LIFO OUT OF BALANCE (WITHIN +/- \$10) + 5111 - 5112	
			COMPARED TO BUCKET	5113

W= WARNING CHECK TO MAKE SURE CORRECT, WILL NOT KEEP DEALER FROM SUBMITTING SS= SHOW STOPPER CANNOT SUBMIT WITHOUT CORRECTION

S01	SS	5	+ 5316 + 5321 + 5326 + 5330	
			+ 5318 + 5323 + 5328 + 5284 COMPAF	RED TO BUCKET 5340
S02	SS	5	+ 5317 + 5324 + 5327 + 5331 + 5319 + 5325 + 5329 + 5285 + 5322	RED TO BUCKET 5341
S03	SS	5	TOTAL SERVICE SALES EXPENSE OUT OF BALANCE (WITHIN +/- \$10)	
			+ 5344 - 5361 + 5352 + 5345 + 5349 + 5353 + 5356 + 5346 + 5350 + 5354	RED TO BUCKET 5357
S04	SS	5	+ 5343 - 5357	RED TO BUCKET 5358
S05	SS	5		0)
			+ 5358 + 5359 COMPAR	RED TO BUCKET 5360
S06	SS	5	TOTAL SERVICE GROSS OUT OF BALANCE (WITHIN +/- \$10) BUCKET 5341 NOT EQUAL TO BUCKET 5343	3
T01	SS	5	+ 5556 + 5568 + 5574 + 5564 + 5570 + 5566 + 5572	RED TO BUCKET 5580
T02	SS	5	TOTAL BODY SHOP GROSS OUT OF BALANCE (WITHIN +/- \$10) + 5555 + 5567 + 5573 + 5557 + 5569 + 5575 + 5565 + 5571	RED TO BUCKET 5581
Т03	SS	5	+ 5584 - 5601 + 5592 + 5596 + 5585 + 5589 + 5593 + 5586 + 5590 + 5594 + 5587 + 5591 + 5595	) RED TO BUCKET 5597
T04	SS	5	BODY SHOP SELLING GROSS OUT OF BALANCE (WITHIN +/- \$10) + 5583 - 5597	
T05	SS	5		RED TO BUCKET 5598 \$10)
T06	SS	5		RED TO BUCKET 5600

# Page 6 Changes

**NO CHANGES** 



I01	SS	6	SELLING GR	OSS ALL DI + 4781 + 4787	EPARTMENT + 5128 + 5358	S OUT OF BALANC + 5598	E WITHIN +/- \$100
							COMPARED TO BUCKET 6030
102	SS	6	TOTAL FIXE	+ 6031 + 6032 + 6033 + 6034 + 6035 + 6036 + 6037	+ 6038 + 6039 + 6040 + 6041 + 6042 + 6043 + 6044	ALANCE WITHIN +/- + 6045 + 6046 + 6047 + 6048 + 6049 + 6050 + 6051	COMPARED TO BUCKET 6053
103	SS	6	TOTAL DEPA	ARTMENTAL + 6030	OPERATING - 6053	G PROFIT OUT OF E - 6054	BALANCE WITHIN +/- \$100  COMPARED TO BUCKET 6055
104	SS	6	NEW FIXED I	EXPENSE <i>A</i> + 6120	ALLOCATION - 6143	OUT OF BALANCI - 6144	
105	SS	6	USED FIXED	EXPENSE	ALLOCATION	OUT OF BALANC	E WITHIN +/- \$100
				+ 6150	- 6173	- 6174	COMPARED TO BUCKET 6175
106	SS	6	PARTS FIXE	D EXPENSE + 6180	E ALLOCATIO - 6203	N OUT OF BALAN - 6204	CE WITHIN +/- \$100
							COMPARED TO BUCKET 6205
107	SS	6	SERVICE FIX	(ED EXPEN + 6210	SE ALLOCAT - 6233	TION OUT OF BALA - 6234	ANCE WITHIN +/- \$100  COMPARED TO BUCKET 6235
108	SS	6	BODY FIXED	EXPENSE + 6240	ALLOCATION - 6263	N OUT OF BALANC - 6264	CE WITHIN +/- \$100
							COMPARED TO BUCKET 6265
M29	SS	6	RENT & EQU	IIVALENT D + 6360 + 6361	+ 6362	PF BALANCE WITHI + 6364	N +/- \$100
							COMPARED TO BUCKET 6365
M30	SS	6	TOTAL FRAN	+ 6525 + 6526	W/USED PER + 6528 + 6529	SONNEL OUT OF B + 6530	
					0.17.05.0.1		COMPARED TO BUCKET 6531
M32	SS	6	TOTAL F&I P	+ 6565 + 6566	+ 6569 + 6570	LANCE	COMPARED TO BUCKET 6571
M33	SS	6	TOTAL RENT	FAL/LEASE + 6585 + 6586	PERSONNEL + 6589 + 6590	OUT OF BALANCE	
M34	SS	6	TOTAL FRAN	ICHISE PAF + 6605 + 6606	RTS PERSON + 6609 + 6610	NEL OUT OF BALA	NCE  COMPARED TO BUCKET 6611

M35 SS 6 TOTAL FRANCHISE SERVICE PERSONNEL OUT OF BALANCE

+ 6645 + 6647 + 6649 + 6646 + 6648 + 6650

**COMPARED TO BUCKET 6651** 

M36	SS	6	TOTAL BODY PERSONNEL OUT OF BALANCE + 6685 + 6687 + 6689 + 6686 + 6688 + 6690 COMPARED TO BUCKET 6691
M37	SS	6	TOTAL ADMINISTRATIVE PERSONNEL OUT OF BALANCE + 6504 + 6509 + 6505 + 6510
M38	SS	6	COMPARED TO BUCKET 6511  TOTAL PERSONNEL OUT OF BALANCE + 6511 + 6611 + 6531 + 6651 + 6571 + 6691 + 6591  COMPARED TO BUCKET 6501
M39	SS	6	Total Personnel MISSING. Bucket 6501 is Blank  Verify personnel counts (do not show ½ for part-time or split duties). Cannot submit without correction.
M73	W	6	Total Personnel Questionable. Bucket 6501 is less than 1 or greater then 500 employees. Verify personnel counts (do not show 1/2 for part time or split duties).
M40	SS	6	Stall count missing. Buckets 6750, 6760 OR 6770 are Blank. Please enter number of stalls (work stations or bays). Cannot submit without correction.
M41	W	6	Stall count questionable. Buckets 6750, 6760 OR 6770 are less than 1 or greater than 150. Verify stall count entries.
M42	SS	6	Total Franchise Salesperson Tenure Out of Balance. Sum of the tenure boxes must equal New/Used Salesperson count reported in the personnel section. Buckets 6532 plus 6533 plus 6534 plus 6535 Compared to 6526. Cannot submit without correction.
M43	SS	6	Total Franchise Service Advisor Tenure Out of Balance. Sum of the tenure boxes must equal the number of Service Advisor count reported in the personnel section. Buckets 6612 plus 6613 plus 6614 plus 6615 Compared to 6646. <b>C</b> annot submit without correction.
M96	SS	6	TOTAL FRANCHISE PERSONNEL- MANAGERS SPLIT SALES FORCE OUT OF BALANCE BUCKET 6709 + 6719 + 6729 MUST COMPARE TO BUCKET 6739
M97	SS	6	TOTAL FRANCHISE PERSONNEL- SALESPERSONS SPLIT FORCE OUT OF BALANCE BUCKET 6710 + 6720 + 6730 MUST COMPARE TO BUCKET 6740
M98	SS	6	Personnel Franchise N/U Management count not equal to Total Managers Split Force total. Verify personnel counts. Bucket 6525 MUST Compare to 6739
M99	SS	6	Personnel Franchise N/U Salesperson count not equal to Total Salesperson Split Force total. Verify personnel counts. Bucket 6526 MUST Compare to 6740
M56	W	6	Salesperson Turnover Hired YTD Buckets 6536 has an unreasonable figure Buckets 6536 is greater than 600.
M57	W	6	Salesperson Turnover Term. YTD Bucket 6537 has an unreasonable figure Bucket 6537 is greater than 600.
M58	W	6	Service Advisor Turnover Hired YTD Buckets 6616 has an unreasonable figure Buckets 6616 is greater than 600.
M59	W	6	Service Advisor Turnover Term. YTD Bucket 6617 has an unreasonable figure Bucket 6617 is greater than 600.

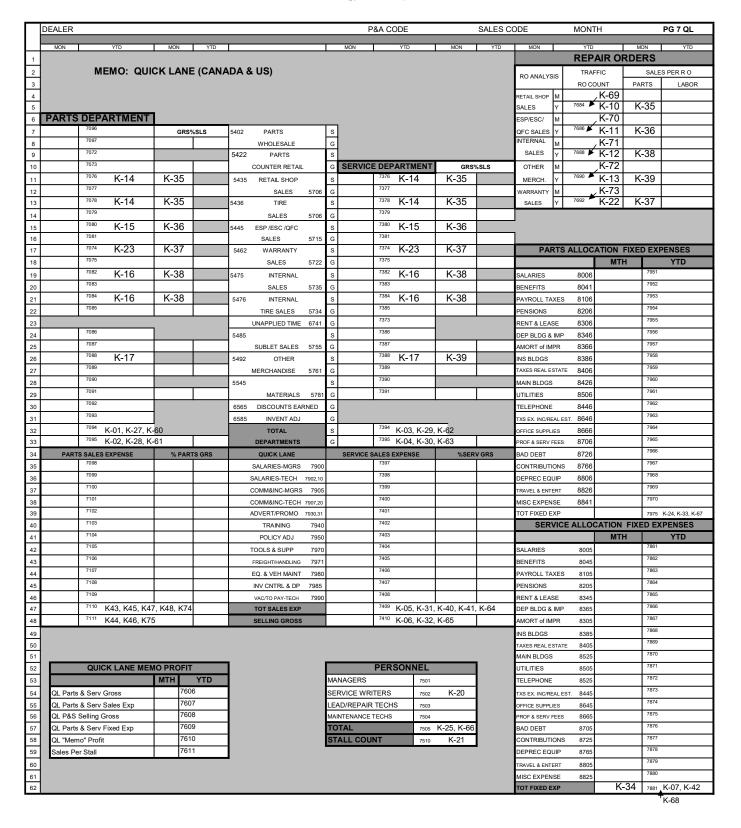
R01	W	6	RENTAL INCOME UNITS UNREASONABLE BUCKET 6415 IS LESS THAN 0 OR GREATER THAN 10,000
R02	SS	6	RENTAL INCOME OUT OF BALANCE (WITHIN +/- \$10) + 6410 + 6411 + 6412 + 6413
			COMPARED TO BUCKET 6414
R31	W	6	RENTAL INVENTORY ANALYSIS - CAR TOTAL UNITS @ EOM (BUCKET 6420) LESS THAN 0 OR GREATER THAN 5,000.
R32	W	6	RENTAL INVENTORY ANALYSIS - CAR TOTAL UNITS-DAYS AVAIL/MO (BUCKET 6421) LESS THAN 0 OR GREATER THAN 15,000.
R33	W	6	RENTAL INVENTORY ANALYSIS - CAR CUSTOMER/ESP-PAID DAYS/MO (BUCKET 6422) LESS THAN 0 OR GREATER THAN 20,000.
R34	W	6	RENTAL INVENTORY ANALYSIS - CAR SERVICE LOANER-PAID DAYS/MO (BUCKET 6423) LESS THAN 0 OR GREATER THAN 20,000.
R35	W	6	RENTAL INVENTORY ANALYSIS - CAR DEALER-PAID DAYS/MO (BUCKET 6424) LESS THAN 0 OR GREATER THAN 20,000.
R36	W	6	RENTAL INVENTORY ANALYSIS - CAR NON-UTILIZED DAYS/MO (BUCKET 6425) LESS THAN 0 OR GREATER THAN 20,000.
R37	W	6	RENTAL INVENTORY ANALYSIS - TRUCK TOTAL UNITS @ EOM (BUCKET 6430) LESS THAN 0 OR GREATER THAN 5,000.
R38	W	6	RENTAL INVENTORY ANALYSIS - TRUCK TOTAL UNITS-DAYS AVAIL/MO (BUCKET 6431) LESS THAN 0 OR GREATER THAN 15,000.
R39	W	6	RENTAL INVENTORY ANALYSIS - TRUCK CUSTOMER/ESP-PAID DAYS/MO (BUCKET 6432) LESS THAN 0 OR GREATER THAN 20,000.
R40	W	6	RENTAL INVENTORY ANALYSIS - TRUCK SERVICE LOANER-PAID DAYS/MO (BUCKET 6433) LESS THAN 0 OR GREATER THAN 20,000.
R41	W	6	RENTAL INVENTORY ANALYSIS - TRUCK DEALER-PAID DAYS/MO (BUCKET 6434) LESS THAN 0 OR GREATER THAN 20,000.
R42	W	6	RENTAL INVENTORY ANALYSIS - TRUCK NON-UTILIZED DAYS/MO (BUCKET 6435) LESS THAN 0 OR GREATER THAN 20,000.
R43	W	6	RENTAL INVENTORY ANALYSIS - SUV- TOTAL UNITS @ EOM (BUCKET 6440) LESS THAN 0 OR GREATEF THAN 5,000.
R44	W	6	RENTAL INVENTORY ANALYSIS - SUV- TOTAL UNITS-DAYS AVAIL/MO (BUCKET 6441) LESS THAN 0 OR GREATER THAN 15,000.
R45	W	6	RENTAL INVENTORY ANALYSIS - SUV- CUSTOMER/ESP-PAID DAYS/MO (BUCKET 6442) LESS THAN 0 OF GREATER THAN 20,000.
R46	W	6	RENTAL INVENTORY ANALYSIS - SUV- SERVICE LOANER-PAID DAYS/MO (BUCKET 6443) LESS THAN 0 OR GREATER THAN 20,000.

R47	W	6	RENTAL INVENTORY ANALYSIS - SUV- DEALER-PAID DAYS/MO (BUCKET 6444) LESS THAN 0 OR GREATER THAN 20,000.
R48	W	6	RENTAL INVENTORY ANALYSIS - SUV- NON-UTILIZED DAYS/MO (BUCKET 6445) LESS THAN 0 OR GREATER THAN 20,000.
R49	W	6	RENTAL INVENTORY ANALYSIS - SERVICE LOANER TOTAL UNITS @ EOM (BUCKET 6450) LESS THAN 0 OR GREATER THAN 20,000.
R50	W	6	RENTAL INVENTORY ANALYSIS - SERVICE LOANER TOTAL UNITS-DAYS AVAIL/MO (BUCKET 6451) LESS THAN 0 OR GREATER THAN 1200 .
R51	W	6	RENTAL INVENTORY ANALYSIS - SERVICE LOANER CUSTOMER/ESP-PAID DAYS/MO (BUCKET 6452) LESS THAN 0 OR GREATER THAN 2,000.
R52	W	6	RENTAL INVENTORY ANALYSIS - SERVICE LOANER SERVICE LOANER-PAID DAYS/MO (BUCKET 6453) LESS THAN 0 OR GREATER THAN 2,000.
R53	W	6	RENTAL INVENTORY ANALYSIS - SERVICE LOANER DEALER-PAID DAYS/MO (BUCKET 6454) LESS THAN 0 OR GREATER THAN 2,000.
R54	W	6	RENTAL INVENTORY ANALYSIS - SERVICE LOANER NON-UTILIZED DAYS/MO (BUCKET 6455) LESS THAN 0 OR GREATER THAN 2,000.
R67	SS	6	TOTAL UNIT DAYS AVAIL/MO - CAR (BUCKET 6421) IS BLANK COMPARED TO BUCKET 6420 RENTAL CAR UNITS MUST SHOW TOTAL UNIT DAYS AVAILABLE. UNITS POSTED WITHOUT DAYS AVAILABLE POSTED
R68	SS	6	TOTAL UNIT DAYS AVAIL/MO- TRUCK (BUCKET 6431) IS BLANK COMPARED TO BUCKET 6430 RENTAL TRUCK UNITS MUST SHOW TOTAL UNIT DAYS AVAILABLE. UNITS POSTED WITHOUT DAYS AVAILABLE POSTED
R69	SS	6	TOTAL UNIT DAYS AVAIL/MO - SUV (BUCKET 6441) IS BLANK COMPARED TO BUCKET 6440 SUV UNITS MUST SHOW TOTAL UNIT DAYS AVAILABLE. UNITS POSTED WITHOUT DAYS AVAILABLE POSTED
R88	SS	6	TOTAL UNIT DAYS AVAIL/MO - SERVICE LOANER (BUCKET 6451) IS BLANK COMPARED TO BUCKET 6450 SERVICE LOANER UNITS MUST SHOW TOTAL UNIT DAYS AVAILABLE. UNITS POSTED WITHOUT DAYS AVAILABLE POSTED
M92	SS	6	*Memo: Utility Expense Total Out of Balance + 6485 + 6491 + 6487 + 6493 + 6489 COMPARED TO BUCKET 6495

#### Page 7 Quick Lane Changes

**NO CHANGES** 

#### QUICK LANE PG 7



#### Page 7 EDIT ERROR EXPLANATIONS 2011

			rage / EDIT ERROR EXPLANATIONS 2011						
K01	W	7QL	MEMO: QUICK LANE TOTAL DEPARTMENTS PARTS SALES BUCKET 7094 HAS AN INVALID VALUE. BUCKET 7094 IS GREATER THAN BUCKET 5110						
K02	W	7QL	MEMO: QUICK LANE TOTAL DEPARTMENTS PARTS GROSS BUCKET 7095 HAS AN INVALID VALUE. BUCKET 7095 IS GREATER THAN BUCKET 5113						
K03	W	7QL	MEMO: QUICK LANE TOTAL DEPARTMENTS SERVICE SALES BUCKET 7394 HAS AN INVALID VALUE. BUCKET 7394 IS GREATER THAN BUCKET 5340						
K04	W	7QL	MEMO: QUICK LANE TOTAL DEPARTMENTS SERVICE GROSS BUCKET 7395 HAS AN INVALID VALUE. BUCKET 7395 IS GREATER THAN BUCKET 5341						
K05	W	7QL	MEMO: QUICK LANE TOTAL SALES EXP SERVICE DEPARTMENT BUCKET 7409 HAS AN INVALID VALUE. BUCKET 7409 IS GREATER THAN BUCKET 5357						
K06	W	7QL	MEMO: QUICK LANESELLING GROSS SERVICE DEPARTMENT BUCKET 7410 HAS AN INVALID VALUE. BUCKET 7410 IS GREATER THAN BUCKET 5358						
K07	W	7QL	MEMO: QUICK LANE SERVICE FIXED EXP BUCKET 7881 HAS AN INVALID VALUE. BUCKET 7881 IS GREATER THAN BUCKET 6053						
K10	W	7QL	Sales shop traffic count Bucket 7684 and no parts and no labor sales Buckets 7076 plus 7376 plus 7078 plus 7378. Sales dollars are not shown to account for repair orders shown. Verify sales dollar and repair order count entries.						
K11	W	7QL	ESP/ESC/QFC traffic count Bucket 7686 and no parts and no labor sales Buckets 7080 and 7380. Sales dollars are not shown to account for repair orders shown. Verify sales dollar and repair order count entries						
K12	W	7QL	Internal traffic count Bucket 7688 and no parts and no labor sales Buckets 7082, 7084, 7382 and 7384.  Sales dollars are not shown to account for repair orders shown. Verify sales dollar and repair order count entries						
K13	W	7QL	Other Merchandise traffic count Bucket 7690 and no labor sales Buckets 7388.  Sales dollars are not shown to account for repair orders shown. Verify sales dollar and repair order count entries.						
K14	W	7QL	Quick Lane Sales Shop Buckets 7076 plus 7376 plus 7078 and 7378 and no R.O. traffic count Bucket 7684 Sales dollars are shown without repair order tickets. Verify sales dollar and repair order count entries.						
K15	W	7QL	Quick Lane ESP/ESC/QFC Sales Buckets 7080 plus 7380 and no R.O traffic count Bucket 7686 Sales dollars are shown without repair order tickets. Verify sales dollar and repair order count entries.						
K16	W	7QL	Quick Lane Internal sales Buckets 7082 plus 7084 plus 7382 and 7384 and no R.O traffic count Bucket 7688 Sales dollars are shown without repair order tickets. Verify sales dollar and repair order count entries.						
K17	W	7QL	Quick Lane Other Merchandise Labor sales Buckets 7388 and no R.O traffic count Bucket 7690 Sales dollars are shown without repair order tickets. Verify sales dollar and repair order count entries.						
K20	W	7QL	Quick Lane personnel. If buckets 7094, 7095 Parts or 7394, 7395 Service or bucket 7111 Parts Selling Gross or bucket 7975 Parts Fixed Expense, or bucket 7410 Service Sales Gross or buckets 7881 Service Fixed Expense has money posted, than buckets 7501 or, 7502 or, 7503 or, 7504 MUST post personnel that applies to Quick Lane employees.						
K21	W	7QL	Quick Lane Stall Counts. If buckets 7094, 7095 Parts or 7394, 7395 Service or bucket 7111 Parts Selling Gross or bucket 7975 Parts Fixed Expense, or bucket 7410 Service Sales Gross, or bucket 7881 Service Fixed Expense has money posted, you MUST post bucket 7510 for Stall Count. (working bays for service).						
K22	W	7QL	Quick Lane Warranty traffic count Bucket 7692 and no parts and no labor sales Buckets 7074 Plus 7374. Sales dollars are not shown to account for repair orders shown. Verify sales dollar and repair order count entries.						
K23	W	7QL	Quick Lane Warranty Sales Buckets 7074 and/or 7374 and no R.O. traffic count Bucket 7692.  Sales dollars are shown without repair order tickets. Verify sales dollar and repair order count entries.						

# Page 7 EDIT ERROR EXPLANATIONS 2011

K24	W	7QL	MEMO: QUICK LANE PARTS FIXED EXP BUCKET 7975 HAS AN INVALID VALUE. BUCKET 7975 IS GREATER THAN BUCKET 6053						
K25	W	7QL	QUICK LANE personnel out of balance. 7501 +7503 +7502 +7504						
			Compared to Bucket 7505						
K27	W	7QL	Quick Lane Parts Sales out of balance. Buckets 7096, 7072, 7076, 7078, 7080, 7074, 7082, 7084, 7086, 7088, 7090						
			Compared to Bucket 7094						
K28	W	7QL	Quick Lane Parts Gross out of balance. Buckets 7097, 7073, 7077, 7079, 7081, 7075, 7083, 7085, 7087, 7089, 7091, 7092, 7093.						
			Compared to Bucket 7095						
K29	W	7QL	Quick Lane Service Sales out of balance. Buckets 7376, 7378, 7380, 7374, 7382, 7384, 7386, 7388, 7390  Compared to Bucket 7394						
K30	W	7QL	Quick Lane Service Gross out of balance. Buckets 7377, 7379, 7381, 7375, 7383, 7385, 7373, 7387, 7389, 7391  Compared to Bucket 7395						
K31	W	7QL	Quick Lane Service Expense out of balance. Buckets 7397, 7398, 7399, 7400, 7401, 7402, 7403, 7404 7405, 7406, 7407, 7408.						
			Compared to Bucket 7409						
K32	W	7QL	Quick Lane Service Selling Expense out of balance. Bucket 7395 minus bucket 7409  Compared to Bucket 7410						
K33	W	7QL	Quick Lane Parts Allocation Fixed Expense out of balance. Buckets 7951, 7952, 7953, 7954, 7955, 7956, 7957, 7958, 7959, 7960, 7961, 7962, 7963, 7964, 7965, 7966, 7967, 7968, 7969, 7970.  Compared to Bucket 7975						
K34	W	7QI	Quick Lane Service Allocation Fixed Expense out of balance. Buckets 7861, 7862, 7863, 7864, 7865, 7866, 7867, 7868, 7869, 7870, 7871, 7872, 7873, 7874, 7875, 7876, 7877, 7878, 7879, 7880  Compared to Bucket 7881						
K-35	W	7378 d	Lane Retail Shop / Tire Sales per Retail shop R.O. counts questionable. Buckets 7076 plus 7376 plus 7078 plus ivided by R.O. bucket 7684 is less than \$15 or greater than \$500. Verify R.O. counts and/or sales dollars rect posting.						
K-36	W	divided	Lane ESP Sales per ESP R.O. counts questionable. Buckets 7080 plus 7380 by R.O. bucket 7686 is less than \$15 or greater than \$500. Verify R.O. counts and/or sales dollars rect posting.						
K-37	W	divided	Lane Warranty Sales per Warranty R.O. counts questionable. Buckets 7074 plus 7374 by R.O. bucket 7692 is less than \$10 or greater than \$2,000. Verify R.O. counts and/or sales dollars ect posting.						
K-38	W	7384 d	Lane Internal Sales / Internal Tire Sales per Internal R.O. counts questionable. Buckets 7082 plus 7382 plus 7084 plus ivided by R.O. bucket 7688 is less than \$10 or greater than \$1,500. Verify R.O. counts and/or sales dollars rect posting.						
K-39	W	divided	Lane Other Merchandise Sales Service per Other Merchandise R.O. counts questionable. Bucket 7388 by R.O. bucket 7690 is less than \$10 or greater than \$500. Verify R.O. counts and/or sales dollars rect posting.						
K-40	W		Lane Service Sales per Service Expense questionable. Bucket 7394 Sales has dollars and no Expenses in Bucket 7409. Must show your Expenses regarding Quick Lane Service Sales.						
K-41	W		Lane Service Gross per Service Gross Expense questionable. Bucket 7395 Sales has dollars and no Expenses in Bucket 7409. Must show your Expenses for Quick Lane.						
K-42	W		Lane Service Expense per Service Fixed Expenses questionable. Bucket 7394 Sales Expense has dollars Fixed Expenses posted in Bucket 7881. Must show your Fixed Expenses for Quick Lane.						

# Page 7 EDIT ERROR EXPLANATIONS 2011

K43	W	MEMO: QUICK LANE TOTAL PARTS EXP SERVICE DEPARTMENT BUCKET 7110 HAS AN INVALID VALUE. BUCKET 7110 IS GREATER THAN BUCKET 5127
K44	W	MEMO: QUICK LANE SELLING GROSS PARTS DEPARTMENT BUCKET 7111 HAS AN INVALID VALUE. BUCKET 7111 IS GREATER THAN BUCKET 5128
K45	W	Quick Lane Parts Expense out of balance. Buckets 7098, 7099, 7100, 7101, 7102, 7103, 7104, 7105, 7106, 7107, 7108, 7109.
		Compared to Bucket 7110
K46	W	Quick Lane Parts Selling Expense out of balance. Bucket 7095 minus bucket 7110  Compared to Bucket 7111
K47	W	Quick Lane Parts Sale per Total Sales Expense questionable. Bucket 7094 Sales has dollars and no Expenses posted in Bucket 7110. Must show your Expenses regarding Quick Lane Part Sales.
K48	W	Quick Lane Parts Gross per Parts Gross Expense questionable. Bucket 7095 Sales has dollars and no Expenses posted in Bucket 7110. Must show your Expenses for Quick Lane.

\*When submitting multiple Quick Lanes, each sub Quick Lane totals added together must equal the main Page 7 Totals.

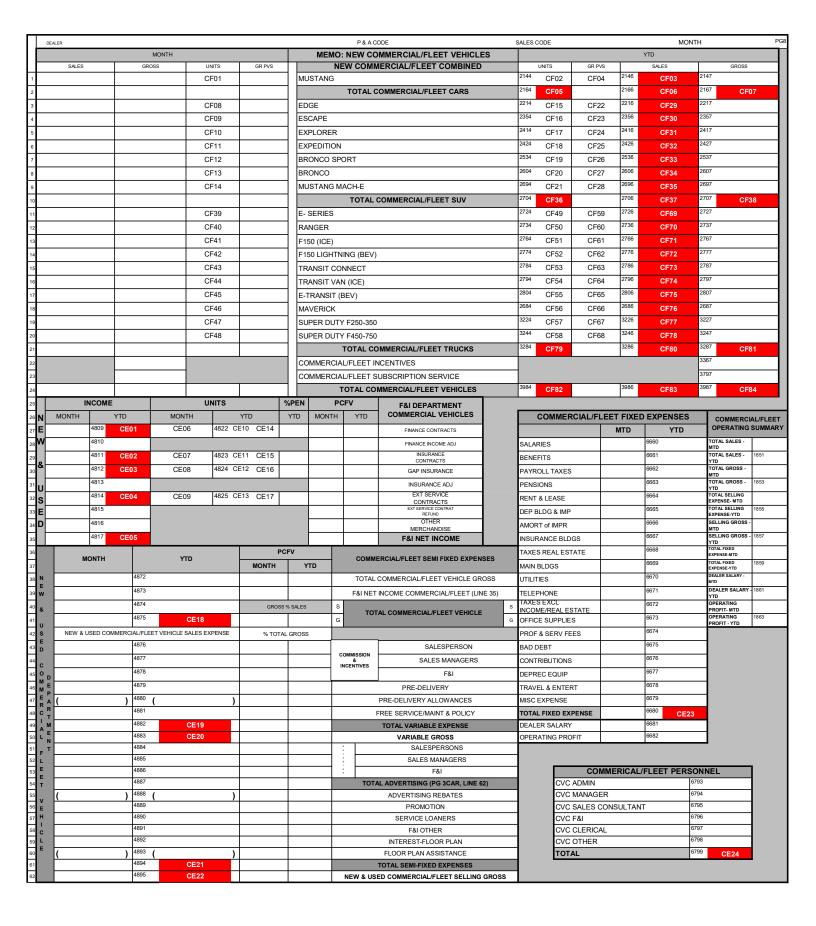
7a = 1st singular Quick Lane 7b = 2nd singular Quick Lane 7c = 3rd singular Quick Lane ETC.....

K60	W	7QL	Quick Lane Parts Sales out of balance. 7a, 7b, 7c, etc, buckets 7094 must equal bucket 7094 main total Page 7 Quick Lane						
K61	W	7QL	Quick Lane Parts Gross out of balance. 7a, 7b, 7c, etc, buckets 7095 must equal bucket 7095 main total Page 7 Quick Lane						
K62	W	7QL	Quick Lane Service Sales out of balance. 7a, 7b, 7c, etc, buckets 7394 must equal bucket 7394 main total Page 7 Quick Lane						
K63	W	7QL	Quick Lane Service Gross out of balance. 7a, 7b, 7c, etc, buckets 7395 must equal bucket 7395 main total Page 7 Quick Lane						
K64	W	7QL	Quick Lane Service Expense out of balance. 7a, 7b, 7c, etc, buckets 7409 must equal bucket 7409 main total Page 7 Quick Lane						
K65	W	7QL	Quick Lane Service Selling Gross out of balance. 7a, 7b, 7c, etc, buckets 7410 must equal bucket 7410 main total Page 7 Quick Lane						
K66	W	7QL	Quick Lane personnel out of balance. 7a, 7b, 7c, etc, buckets 7505 must equal bucket 7505 main total Page 7 Quick Lane						
K67	W	7QL	Quick Lane Parts Allocation Fixed Expense out of balance. 7a, 7b, 7c, etc, buckets 7975 must equal bucket 7975 main total Page 7 Quick Lane						
K68	W	7QL	Quick Lane Service Allocation Fixed Expense out of balance. 7a, 7b, 7c, etc, buckets 7881 must equal bucket 7881 main total Page 7 Quick Lane						
K69	W	7QL	Quick Lane Repair Shop RO's out of balance. 7a, 7b, 7c, etc, buckets 7684 must equal bucket 7684 main total Page 7 Quick Lane						
K70	W	7QL	Quick Lane ESP/ESC/QFC RO's out of balance. 7a, 7b, 7c, etc, buckets 7686 must equal bucket 7686 main total Page 7 Quick Lane						
K71	W	7QL	Quick Lane Internal RO's out of balance. 7a, 7b, 7c, etc, buckets 7688must equal bucket 7688 main total Page 7 Quick Lane						
K72	W	7QL	Quick Lane Other Merchandise RO's out of balance. 7a, 7b, 7c, etc, buckets 7690 must equal bucket 7690 main total Page 7 Quick Lane						
K73	W	7QL	Quick Lane Warrenty Sales RO's out of balance. 7a, 7b, 7c, etc, buckets 7692 must equal bucket 7692 main total Page 7 Quick Lane						
K74	W	7QL	Quick Lane Parts Expense out of balance. 7a, 7b, 7c, etc, buckets 7110 must equal bucket 7110 main total Page 7 Quick Lane						

K75 W 7QL Quick Lane Parts Selling Gross out of balance. 7a, 7b, 7c, etc, buckets 7111 must equal bucket 7111 main total Page 7 Quick Lane

## Page 8 Commercial/Fleet

**NO CHANGES** 



	Page 8 Commercial Fleet Audit Rules									
CF01	W	8	Commercial/Fleet Mustang YTD units less than last month's YTD units. Verify unit counts Bucket 2144.							
CF02	W	8	Commercial/Fleet Mustang unit count questionable.  Bucket 2144 has an unreasonable figure, units are greater than 2,000.  Verify unit count.							
CF03	SS	8	Commercial/Fleet Mustang sales Bucket 2146 without units Bucket 2144 or vice versa. Sales dollars and/or units are missing. Cannot show sales money without units or vice versa. MUST ENTER unit counts and sales dollars.							
CF04	W	8	Commercial/Fleet Mustang gross questionable.  Bucket 2147 divided by bucket 2144 per unit is less than (\$1500) or greater than \$10,000.  Verify unit count and gross dollars.							
CF05	SS	8	TOTAL COMMERCIAL/FLEET CARS UNITS OUT OF BALANCE +2144							
			COMPARED TO BUCKET 2164							
CF06	SS	8	TOTAL COMMERCIAL/FLEET CARS VEHICLE SALES OUT OF BALANCE (WITHIN +/-\$10) +2146							
			COMPARED TO BUCKET 2166							
CF07	SS	8	TOTAL COMMERCIAL/FLEET CARS VEHICLE GROSS OUT OF BALANCE (WITHIN +/-\$10) +2147							
			COMPARED TO BUCKET 2167							
CF08	W	8	Commercial/Fleet Edge YTD units less than last month's YTD units. Verify unit counts Bucket 2214.							
CF09	W	8	Commercial/Fleet ESCAPE YTD units less than last month's YTD units. Verify unit counts Bucket 2354.							
CF10	W	8	Commercial/Fleet Explorer YTD units less than last month's YTD units. Verify unit counts Bucket 2414.							
CF11	W	8	Commercial/Fleet Expedition YTD units less than last month's YTD units. Verify unit counts Bucket 2424.							
CF12	W	8	Commercial/Fleet Bronco Sport YTD units less than last month's YTD units. Verify unit counts Bucket 2534.							
CF13	W	8	Commercial/Fleet Bronco YTD units less than last month's YTD units. Verify unit counts Bucket 2604.							
CF14	W	8	Commercial/Fleet Mustang Mach-E units less than last month's YTD units. Verify unit counts Bucket 2694.							
CF15	W	8	Commercial/Fleet Edge units count questionable.  Bucket 2214 has an unreasonable figure, units are greater than 3000  Verify unit count.							
CF16	W	8	Commercial/Fleet ESCAPE unit count questionable.  Bucket 2354 has an unreasonable figure, units are greater than 3000  Verify unit count.							

Commercial/Fleet Explorer unit count questionable.

Commercial/Fleet Expedition unit count questionable.

Verify unit count.

Verify unit count.

Bucket 2414 has an unreasonable figure, units are greater than 3000

Bucket 2424 has an unreasonable figure, units are greater than 3000

CF17

CF18

W

W

			Page 8 Commercial Fleet Audit Rules
CF19	W	8	Commercial/Fleet Bronco Sport unit count questionable.  Bucket 2534 has an unreasonable figure, units are greater than 3000  Verify unit count.
CF20	W	8	Commercial/Fleet Bronco unit count questionable.  Bucket 2604 has an unreasonable figure, units are greater than 3000  Verify unit count.
CF21	W	8	Commercial/Fleet Mustang Mach-E unit count questionable.  Bucket 2694 has an unreasonable figure, units are greater than 3,000.  Verify unit count.
CF22	W	8	Commercial/Fleet Edge gross questionable.  Bucket 2217 divided by bucket 2214 per unit is less than (\$1500) or greater than \$15,000  Verify unit counts and gross dollars.
CF23	W	8	Commercial/Fleet Escape gross questionable.  Bucket 2357 divided by bucket 2354 per unit is less than (\$1500) or greater than \$15,000  Verify unit counts and gross dollars.
CF24	W	8	Commercial/Fleet Explorer gross questionable.  Bucket 2417 divided by bucket 2414 per unit is less than (\$1500) or greater than \$15,000  Verify unit counts and gross dollars.
CF25	W	8	Commercial/Fleet Expedition gross questionable.  Bucket 2427 divided by bucket 2424 per unit is less than (\$1500) or greater than \$15,000  Verify unit counts and gross dollars.
CF26	W	8	Commercial/Fleet Bronco Sport gross questionable.  Bucket 2537 divided by bucket 2534 per unit is less than (\$1500) or greater than \$15,000  Verify unit counts and gross dollars.
CF27	W	8	Commercial/Fleet Bronco gross questionable.  Bucket 2607 divided by bucket 2604 per unit is less than (\$1500) or greater than \$15,000  Verify unit counts and gross dollars.
CF28	W	8	Commercial/Fleet Mustang Mach-E gross questionable.  Bucket 2697 divided by bucket 2694 per unit is less than (\$1500) or greater than \$15,000.  Verify unit count and gross dollars.
CF29	SS	8	Commercial/Fleet Edge sales Bucket 2216 without units Bucket 2214 or vice versa. Sales dollars and/or units are missing. Cannot show sales money without units or vice versa. MUST ENTER unit counts and sales dollars
CF30	SS	8	Commercial/Fleet ESCAPE sales Bucket 2356 without units Bucket 2354 or vice versa. Sales dollars and/or units are missing. Cannot show sales money without units or vice versa. MUST ENTER unit counts and sales dollars.
CF31	SS	8	Commercial/Fleet Explorer sales Bucket 2416 without units Bucket 2414 or vice versa. Sales dollars and/or units are missing. Cannot show sales money without units or vice versa. MUST ENTER unit counts and sales dollars.
CF32	SS	8	Commercial/Fleet Expedition sales Bucket 2426 without units Bucket 2424 or vice versa. Sales dollars and/or units are missing. Cannot show sales money without units or vice versa. MUST ENTER unit counts and sales dollars.
CF33	SS	8	Commercial/Fleet Bronco Sport sales Bucket 2536 without units Bucket 2534 or vice versa. Sales dollars and/or units are missing

Cannot show sales money without units or vice versa. MUST ENTER unit counts and sales dollars.

CF34	SS	8	Commercial/Fleet Bronco sales Bucket 2606 without units Bucket 2604 or vice versa. Sales dollars and/or units are missing. Cannot show sales money without units or vice versa. MUST ENTER unit counts and sales dollars.							
CF35	SS	8	Commercial/Fleet Mustang Mach-E sales Bucket 2696 without units Bucket 2694 or vice versa. Sales dollars and/or units are missing. Cannot show sales money without units or vice versa. MUST ENTER unit counts and sales dollars							
CF36	SS	8	TOTAL COMMERCIAL/FLEET SUV UNITS OUT OF BALANCE							
			+2214 +2424 +2694							
			+2354 +2534							
			+2414 +2604 COMPARED TO BUCKET 2704							
CF37	SS	8	TOTAL COMMERCIAL/FLEET SUV VEHICLE SALES OUT OF BALANCE (WITHIN +/-\$10)							
0. 0.			+2216 +2426 +2696							
			+2356 +2536							
			+2416 +2606 COMPARED TO BUCKET 2706							
CF38	SS	8	TOTAL COMMERCIAL/FLEET SUV GROSS OUT OF BALANCE (WITHIN +/-\$10)							
01 00	00	Ü	+2217 +2427 +2697							
			+2357 +2537							
			+2417 +2607 COMPARED TO BUCKET 2707							
CF39	W	8	Commercial/Fleet E-Series units less than last month's YTD units. Verify unit counts Bucket 2724.							
CF40	W	8	Commercial/Fleet Ranger units less than last month's YTD units. Verify unit counts Bucket 2734.							
CF41	W	8	Commercial/Fleet F150 (ICE) units less than last month's YTD units. Verify unit counts Bucket 2764.							
CF42	W	8	Commercial/Fleet F150 Lightning (BEV) units less than last month's YTD units. Verify unit counts Bucket 2774.							
CF43	W	8	Commercial/Fleet Transit Connect units less than last month's YTD units. Verify unit counts Bucket 2784.							
CF44	W	8	Commercial/Fleet Transit Van (ICE) units less than last month's YTD units. Verify unit counts Bucket 2794.							
CF45	W	8	Commercial/Fleet E-Transit units less than last month's YTD units. Verify unit counts Bucket 2804.							
CF46	W	8	Commercial/Fleet Maverick units less than last month's YTD units. Verify unit counts Bucket 2684.							
CF47	W	8	Commercial/Fleet Super Duty F250-350 units less than last month's YTD units. Verify unit counts Bucket 3224.							
CF48	W	8	Commercial/Fleet Super Duty F450-750 units less than last month's YTD units. Verify unit counts Bucket 3244.							
CF49	W	8	Commercial/Fleet E-Series unit count questionable.  Bucket 2724 has an unreasonable figure, units are greater than 3000  Verify unit count.							
CF50	W	8	Commercial/Fleet Ranger unit count questionable.  Bucket 2734 has an unreasonable figure, units are greater than 3000  Verify unit count.							
CF51	W	8	Commercial/Fleet F150 (ICE) unit count questionable.  Bucket 2764 has an unreasonable figure, units are greater than 3000  Vorify unit count.							

W= WARNING CHECK TO MAKE SURE CORRECT, WILL NOT KEEP DEALER FROM SUBMITTING SS= SHOW STOPPER CANNOT SUBMIT WITHOUT CORRECTION

Verify unit count.

CF52	W	8	Commercial/Fleet F150 Lightning (BEV) unit count questionable.  Bucket 2774 has an unreasonable figure, units are greater than 3000  Verify unit count.			
CF53	W	8	Commercial/Fleet Transit Connect unit count questionable.  Bucket 2784 has an unreasonable figure, units are greater than 3000  Verify unit count.			
CF54	W	8	Commercial/Fleet Transit Van (ICE) unit count questionable.  Bucket 2794 has an unreasonable figure, units are greater than 3000  Verify unit count.			
CF55	W	8	Commercial/Fleet E-Transit (BEV) unit count questionable. Bucket 2804 has an unreasonable figure, units are greater than 3,000. Verify unit count.			
CF56	W	8	Commercial/Fleet Maverick unit count questionable.  Bucket 2684 has an unreasonable figure, units are greater than 3,000.  Verify unit count.			
CF57	W	8	Commercial/Fleet Super Duty F250-350 unit count questionable.  Bucket 3224 has an unreasonable figure, units are greater than 3000  Verify unit count.			
CF58	W	8	Commercial/Fleet Super Duty F450-750 unit count questionable.  Bucket 3244 has an unreasonable figure, units are greater than 3000  Verify unit count.			
CF59	W	8	Commercial/Fleet E-Series gross questionable.  Bucket 2727 divided by bucket 2724 per unit is less than (\$1500) or greater than \$15,000 Verify unit counts and gross dollars.			
CF60	W	8	Commercial/Fleet Ranger gross questionable.  Bucket 2737 divided by bucket 2734 per unit is less than (\$1500) or greater than \$15,000 Verify unit counts and gross dollars.			
CF61	W	8	Commercial/Fleet F150 (ICE) gross questionable.  Bucket 2767 divided by bucket 2764 per unit is less than (\$1500) or greater than \$15,000 Verify unit counts and gross dollars.			
CF62	W	8	Commercial/Fleet F150 Lighting (BEV) gross questionable.  Bucket 2777 divided by bucket 2774 per unit is less than (\$1500) or greater than \$15,000.  Verify unit count and gross dollars.			
CF63	W	8	Commercial/Fleet Transit Connect gross questionable.  Bucket 2787 divided by bucket 2784 per unit is less than (\$1500) or greater than \$15,000 Verify unit counts and gross dollars.			
CF64	W	8	Commercial/Fleet Transit Van (ICE) gross questionable.  Bucket 2797 divided by bucket 2794 per unit is less than (\$1500) or greater than \$15,000 Verify unit counts and gross dollars.			
CF65	W	8	Commercial/Fleet E-Transit gross questionable.  Bucket 2807 divided by bucket 2804 per unit is less than (\$1500) or greater than \$15,000.			

Verify unit count and gross dollars.

CF66	W	8	Commercial/Fleet Maverick gross questionable.  Bucket 2687 divided by bucket 2684 per unit is less than (\$1500) or greater than \$15,000.  Verify unit count and gross dollars.							
CF67	W	8	Commercial/Fleet Super Duty F250-350 gross questionable.  Bucket 3227 divided by bucket 3224 per unit is less than (\$1500) or greater than \$15,000.  Verify unit count and gross dollars.							
CF68	W	8	Commercial/Fleet Super Duty F450-750 gross questionable.  Bucket 3247 divided by bucket 3244 per unit is less than (\$1500) or greater than \$15,000.  Verify unit count and gross dollars.							
CF69	SS	8	Commercial/Fleet E-Series Wagon sales Bucket 2726 without units Bucket 2724 or vice versa. Sales dollars and/or units are missing. Cannot show sales money without units or vice versa. MUST ENTER unit counts and sales dollars.							
CF70	SS	8	Commercial/Fleet Ranger sales Bucket 2736 without units Bucket 2734 or vice versa. Sales dollars and/or units are missing. Cannot show sales money without units or vice versa. MUST ENTER unit counts and sales dollars.							
CF71	SS	8	Commercial/Fleet F150 (ICE) sales Bucket 2766 without units Bucket 2764 or vice versa. Sales dollars and/or units are missing. Cannot show sales money without units or vice versa. MUST ENTER unit counts and sales							
CF72	SS	8	Commercial/Fleet F150 Lightning (BEV) sales Bucket 2776 without units Bucket 2774 or vice versa. Sales dollars and/or units are missing. Cannot show sales money without units or vice versa. MUST ENTER unit counts and sales dollars							
CF73	SS	8	Commercial/Fleet Transit Connect sales Bucket 2786 without units Bucket 2784 or vice versa. Sales dollars and/or units are missing. Cannot show sales money without units or vice versa. MUST ENTER unit counts and sales dollars							
CF74	SS	8	Commercial/Fleet Transit Van (ICE) sales Bucket 2796 without units Bucket 2794 or vice versa. Sales dollars and/or units are missing. Cannot show sales money without units or vice versa. MUST ENTER unit counts and sales dollars							
CF75	SS	8	Commercial/Fleet E-Transit (BEV) sales Bucket 2806 without units Bucket 2804 or vice versa. Sales dollars and/or units are missing. Cannot show sales money without units or vice versa. MUST ENTER unit counts and sales dollars							
CF76	SS	8	Commercial/Fleet Maverick sales Bucket 2686 without units Bucket 2684 or vice versa. Sales dollars and/or units are missing. Cannot show sales money without units or vice versa. MUST ENTER unit counts and sales dollars.							
CF77	SS	8	Commercial/Fleet Super Duty F250-350 sales Bucket 3226 without units Bucket 3224 or vice versa. Sales dollars and/or units are missing. Cannot show sales money without units or vice versa. MUST ENTER unit counts and sales dollars.							
CF78	SS	8	Commercial/Fleet Super Duty F450-750 sales Bucket 3246 without units Bucket 3244 or vice versa. Sales dollars and/or units are missing. Cannot show sales money without units or vice versa. MUST ENTER unit counts and sales dollars.							
CF79	SS	8	TOTAL COMMERCIAL/FLEET TRUCK UNITS OUT OF BALANCE  +2724 +2774 +2804 +3244  +2734 +2784 +2684  +2764 +2794 +3224 COMPARED TO BUCKET 3284							
CF80	SS	8	TOTAL COMMERCIAL/FLEET TRUCK VEHICLE SALES OUT OF BALANCE (WITHIN +/-\$10) +2726 +2776 +2806 +3246 +2736 +2786 +2686							
			+2766 +2796 +3226 COMPARED TO BUCKET 3286							
CF81	SS	8	TOTAL COMMERCIAL/FLEET TRUCK GROSS OUT OF BALANCE (WITHIN +/-\$10)							

+3247

+2807

+2727

+2777

			+2121 +2111 +2001 +3241
			+2737 +2787 +2687
			+2767 +2797 +3227 COMPARED TO BUCKET 3287
CF82	SS	8	TOTAL COMMERCIAL/FLEET VEHICLE UNITS OUT OF BALANCE
			+2164 +3284
			+2704 COMPARED TO BUCKET 3984
CF83	SS	8	TOTAL COMMERCIAL/FLEET VEHICLE VEHICLE SALES OUT OF BALANCE (WITHIN +/-\$10)
			+2166 +3286
			+2706 COMPARED TO BUCKET 3986
CF84	SS	8	TOTAL COMMERCIAL/FLEET VEHICLE GROSS OUT OF BALANCE (WITHIN +/-\$10)
			+2167 +3287 +2707 +3367 +3797 COMPARED TO BUCKET 3987
0504	00	0	Owner id Flord New Allerd Fire and the Arrange Burland 4000 and a second state of the Arrange Burland 4000
CE01	SS	8	Commercial/Fleet New & Used Finance contract income Bucket 4809 and zero contract count Bucket 4822.  MUST Enter contract count.
CE02	SS	8	Commercial/Fleet New & Used Insurance contract income Bucket 4811 and zero contract count Bucket 4823.
			MUST Enter contract count.
CE03	SS	8	Commercial/Fleet New & Used Gap Insurance contract income Bucket 4812 and zero contract count Bucket 4824.
			MUST Enter contract count.
CE04	SS	8	Commercial/Fleet New & Used Extended Service contract income Bucket 4814 and zero contract count Bucket 4825. MUST Enter contract count.
CE05	SS	8	Commercial/Fleet New & Used F & I INCOME OUT OF BALANCE (WITHIN +/- \$10) + 4809 + 4812 + 4815
			+ 4810 + 4813 + 4816
			+ 4811
CE06	W	8	COMPARED TO BUCKET 4617  Commercial/Fleet NEW & USED F&I UNITS FINANCE CONTRACTS FOR THE MONTH BUCKET 4818
0200	••	ŭ	LESS THAN 0 OR GREATER THAN 1200.
CE07	W	8	Commercial/Fleet NEW & USED F&I UNITS INSURANCE CONTRACTS FOR THE MONTH BUCKET 4819
			LESS THAN 0 OR GREATER THAN 1200.
CE08	W	8	Commercial/Fleet NEW & USED F&I UNITS GAP INSURANCE CONTRACTS FOR THE MONTH BUCKET 4820 LESS THAN 0 OR GREATER THAN 1200.
CE09	W	8	Commercial/Fleet NEW & USED F&I UNITS EXT. SERVICE CONTRACTS FOR THE MONTH BUCKET 4821
			LESS THAN 0 OR GREATER THAN 1200.
CE10	W	8	Commercial/Fleet NEW & USED F&I UNITS FINANCE CONTRACTS BUCKET 4822 YTD IS LESS THAN 0 OR GREATER THAN 5,000.
CE11	W	8	Commercial/Fleet NEW & USED F&I UNITS INSURANCE CONTRACTS BUCKET 4823 YTD IS LESS THAN 0 OR GREATER THAN 5,000.
			51 51 51 51 51 51 51 51 51 51 51 51 51 5
CE12	W	8	Commercial/Fleet NEW & USED F&I UNITS GAP INSURANCE CONTRACTS BUCKET 4824 YTD IS LESS THAN 0

			Page 8 Commercial Fleet Audit Rules					
CE13	W	8	Commercial/Fleet NEW & USED F&I UNITS EXT SERVICE CONTRACT BUCKET 4825 YTD IS LESS THAN 0 OR GREATER THAN 5,000.					
CE14	W	8	Commercial/Fleet FINANCE CONTRACTS NEW & USED VEHICLE SALES BUCKET 4809 DIVIDED BY UNITS BUCKET 4822 IS LESS THAN (\$150) OR GREATER THAN \$3500 PER CONTRACT. Verify contract units are correct					
CE15	W	8	Commercial/Fleet INSURANCE CONTRACTS NEW & USED VEHICLE SALES BUCKET 4811 DIVIDED BY UNITS BUCKET 482 IS LESS THAN (\$150) OR GREATER THAN \$3500 PER CONTRACT. Verify contract units are correct.					
CE16	W	8	Commercial/Fleet GAP INSURANCE CONTRACTS NEW & USED VEHICLE SALES BUCKET 4812 DIVIDED BY UNITS BUCKET 4824 IS LESS THAN (\$150) OR GREATER THAN \$3500 PER CONTRACT. Verify contract units are correct.					
CE17	W	8	Commercial/Fleet EXT.SERVICE CONTRACTS NEW & USED VEHICLE SALES BUCKET 4814 DIVIDED BY UNITS BUCKET 4825 IS LESS THAN (\$150) OR GREATER THAN \$3500 PER CONTRACT. Verify contract units are correct.					
CE18	SS	8	TOTAL NEW & USED COMMERCIAL/FLEET VEHICLE GROSS OUT OF BALANCE (WITHIN +/- \$10) +4872 +4873					
			COMPARED TO BUCKET 4875					
CE19	SS	8	TOTAL NEW & USED VARIABLE EXPENSE OUT OF BALANCE (WITHIN +/- \$10) +4876 +4878 -4880 +4877 +4879 +4881					
			COMPARED TO BUCKET 4882					
CE20	SS	8	VARIABLE GROSS NEW & USED OUT OF BALANCE (WITHIN +/- \$10) +4875 -4882					

CE20	SS	8	VARIABLE GROSS NEV +4875	/ & USED OL -4882	JT OF BALAI	NCE (WITHII	N +/- \$10)
							COMPARED TO BUCKET 4883
CE21	SS	8	TOTAL NEW & USED SI +4884	EMI-FIXED E: -4888	XPENSE OU +4892	IT OF BALAN	NCE (WITHIN +/- \$10)
			+4885 +4886	+4889 +4890	-4893		
			+4887	+4891			
							COMPARED TO BUCKET 4894
CE22	SS	8	SELLING GROSS NEW		OF BALAN	CE (WITHIN	+/- \$10)
			+4883	-4894			COMPARED TO BUCKET 4895
CE23	SS	8	COMMERCIAL/FLEET F	IXED EXPEN	SES OUT O	F BALANCE	WITHIN +/- \$100
			+6660	+6665	+6670	+6675	
			+6661	+6666	+6671	+6676	
			+6662	+6667	+6672	+6677	
			+6663	+6668	+6673	+6678	
			+6664	+6669	+6674	+6679	
							COMPARED TO BUCKET 6680
CE24	SS	8	COMMERCIAL/FLEET P	ERSONNEL	OUT OF BAI	_ANCE	
			+6793	+6795	+6797		
			+6794	+6796	+6798		

COMPARED TO BUCKET 6799

## Page 9 Commercial/Fleet PSB

**NO CHANGES** 

1										LABOR RATES								
2							REPAIR	REPAIR BODY W&P INTERNAL			FRANCHISE		Г	TRAFFIC	SALES	PER R O		
MEMO: FORD COMMERCIAL PSB							9304 CP16	9305	CP17 9306 CP	18 <sup>9307</sup>	CP19	RO ANALYS	IS		RO COUNT	PARTS	LABOR	
4													REPAIR SHOP	м		CP01	CF	06
5				1										Υ	930	<sup>9</sup> CP11		
6	PARTS	9145	RTMENT	GRS?	/ <b>C</b> I <b>C</b>		П						BODY SHOP	M	931	CP02	CF	07
7		9146		GRO	**************************************	PARTS WHOLESALE	S							м	$\vdash$	CP12	0.5	100
8		9147				PARTS	G						W&P CLAIM SERVICE		931	CP03 3 CP13	CF	08
10		9148				COUNTER RETAIL	6	SERVICE D	EPAF	RTMENT	1		W&P CLAIM	м	H	CP21	CF	22
11	CP06 -	9149	CP01, CP11				s	CP06 _	9232	CP01, CP11	GRS	%SLS	BODY	Υ	931			
12		9150				REPAIR SHOP	G		9233				ESP REPAIR	м		CP04	CF	09
13	CP09 -	9151	CP04, CP14			ESP REPAIR	s	CP09-	9234	CP04, CP14		•	ESP REPAIR	Υ	931	7 CP14		
14		9152				SHOP	G		9235				INTERNAL	М		CP05	CF	10
15		9153				JOB INCENTIVE	G		Locan		,			Υ	931	9 CP15		
16	CP08 -	9154 9155	CP03, CP13			WARRANTY & POLICY CLAIM	s	CP08	9237	CP03, CP13			_					
17		9156				(SERVICE)	G		9239									
18	CP10-	9157	CP08, CP15			INTERNAL (SERVICE)	s	CP10-	9240	CP08, CP15		т -		_		V OUGD DEDA	DTMENT	
19		-				UNAPPLIED TIME	G		9241					- 1	928	OY SHOP DEPA	KIMENI	
20		9158				ONAFFEIED TIME	G		9242						928		GPSS	%SLS
21		9159				SUBLET SALES	S		9243			Т			928	9	O. C.	,,,,,,,,,,,,,,,,,,,,,,,,,,,,,,,,,,,,,,,
22		9160				OTHER	G		9244						-			
24		9161				MERCHANDISE	6		9245			Π						
25		9162	CP23			TOTAL PARTS	s											
26		9163	CP26			SALES - SERVICE	G		- 1	PERSONNEL								
27	CP07 -	9164	CP02, CP12			BODY SHOP	s	CVC MANAGERS		9	344		CF	07	929	OP02, CP12		
28		9165			(METAL)	G	CVC SERVICE WRITERS 9			345				929				
29	CP07	9166	CP02, CP12	BODY SHOP		s	CVC REPAIR TECHS 9346			CF	CP07		CP02, CP12					
30		9167		(PAINT) G			G	CVC INTERNAL TECHS			347				929			
31	CP22 -	9168 9169	CP20, CP21			WARRANTY & POLICY CLAIM	S	TOTAL PERSONNE	L		349		CF	22	929	Of Et, Of ET		
32		9170				(BODY SHOP)	G	STALL COUNT			CF	39			929	6		
33	CP10	9171	CP08, CP15			INTERNAL (BODY SHOP)	S						CF	10	929	01 00, 01 10		
34		9172				, , ,	G		9248		1		_		929			
35		9173				MATERIALS	s		9249			Τ			929			
36		9174	CP24			TOTAL PARTS	S											
38		9175	CP27			SALES - BODY	G											
39		9176				DISC EARNED	G											
40		9177				INVENT ADJ	G											
41		9178	CP25			TOTAL DEPARTMENT	s		9250	CP31					930	CP35		
42		9179	CP28			TOTAL DEL ARTIMENT	G		9251	CP32				_	930	CP36		
43																		
44																		
45																		
46																		
47	PARTS I	DEPA	RTMENT	%PART	'S GRS			SERV SALE	S EXF	PENSE	%SE	RV GRS	BODY SHO	OP.	SAL	ES EXPENSE	%BOD	Y GRS
48		9390		74-1-11		SALARIES-MGRS			9464			1			952			
50		9391			1	SALARIES-TECH			9465						952	1		
51		9392				COMM&INC-MGRS			9466						952	2		
52		9393				COMM&INC-TECH			9467						952			
53		9394				ADVERT/PROMO			9468						952			
54		9395				TRAINING			9469						952			
55		9396				POLICY ADJ			9470			1			952			
56		9397 9398				TOOLS & SUPP	_		9471 9472			1			952 952			
57		9399				FREIGHT/HANDLING  EQ. & VEH MAINT	_		9473		-				952			
58		9400				EQ. & VEH MAINT  INV CNTRL & DP	L		9474		-				953			
59		9401				VAC/TO PAY-TECH	-		9475			+			953			
60		9402	CP29			TOTAL SALES EXP	$\vdash$		9476	CP33		+			953			
61		9403	CP30			SELLING GROSS	-		9477	CP34		+			953	CP3/		
CIZ.							_		i			1			1	01 30		

#### Page 9 Audit Rules

CP01	SS	9	Comm/Flt Repair Shop parts sales Bucket 9149 or labor sales Bucket 9232 and zero repair shop traffic count Bucket 9309. Repair shop sales are shown without showing repair shop repair order counts. MUST Enter repair shop RO counts.
CP02	SS	9	Comm/Fit Body Shop parts sales Buckets 9164 OR 9166 or labor sales Buckets 9290 OR 9292 and zero body shop traffic count Bucket 9311. Body shop sales are shown without showing body shop repair order counts. MUST Enter body shop RO counts.
CP03	SS	9	Comm/Flt W&P (service) parts sales Bucket 9154 or labor sales Bucket 9237 and zero W&P traffic count Bucket 9313. W&P sales are shown without showing W&P repair order counts. MUST Enter W&P RO counts.
CP04	SS	9	Comm/Flt ESP sales Bucket 9151 or labor ESP sales Bucket 9234 and zero ESP traffic count Bucket 9317. ESP sales are shown without showing ESP repair order counts. MUST Enter ESP RO counts.
CP05	SS	9	Comm/Flt Internal parts sales Buckets 9156 OR 9170 or labor sales Buckets 9239 OR 9296 and zero internal traffic count Bucket 9319. Internal sales are shown without showing internal repair order counts. MUST Enter internal RO counts.
CP06	W	9	Comm/Flt Combined parts and service sales per Repair Shop RO. Buckets 9149 plus 9232 divided by 9309 less than \$15 or greater than \$1,500. Verify RO count and sales dollar entries.
CP07	W	9	Comm/Flt Combined parts and service sales per Body Shop RO. Buckets 9164 plus 9166 plus 9290 plus 9292 divided by 9311 less than \$25 or greater than \$5,000. Verify repair order count and sales dollar entries.
CP08	W	9	Comm/Flt Combined parts, and service sales per W&P claim (service) RO. Buckets 9154 plus 9237 divided 9313 less than \$25 or greater than \$2,000. Verify repair order count and sales dollar entries.
CP09	W	9	Comm/Flt Combined ESP parts and service sales per ESP RO. Buckets 9151 plus 9234 divided by 9317 less than \$25 or greater than \$1,500. Verify repair order count and sales dollar entries.
CP10	W	9	Comm/Flt Combined parts, service and body shop sales per Internal RO. Buckets 9156 plus 9170 plus 9239 plus 9296 divided by 9319 less than \$10 or greater than \$1,500. Verify repair order count and sales dollar entries.
CP11	SS	9	Comm/Flt Repair shop traffic count Bucket 9309 and no parts and no labor sales Buckets 9149 OR 9232. Sales dollars are not shown to account for repair orders shown. MUST Verify sales dollar and repair order count entries.
CP12	SS	9	Comm/Flt Body Shop traffic count Bucket 9311 and no parts and no labor sales Buckets 9164 OR 9166 OR 9290 OR 9292. Sales dollars are not shown to account for repair orders shown.  MUST Verify sales dollar and repair order count entries.
CP13	SS	9	Comm/Flt W&P (Service) traffic count Bucket 9313 and no parts and no labor sales Buckets 9154 OR 9237. Sales dollars are not shown to account for repair orders shown. MUST Verify sales dollar and repair order count entries.
CP14	SS	9	Comm/Flt ESP traffic count Bucket 9317 and no parts and no labor sales Buckets 9151 OR 9234. Sales dollars are not shown to account for repair orders shown. MUST Verify sales dollar and repair order count entries.
CP15	SS	9	Comm/Flt Internal traffic count Bucket 9319 and no parts and no labor sales Buckets 9156 OR 9170 OR 9239 OR 9296. Sales dollars are not shown to account for repair orders shown.  MUST Verify sales dollar and repair order count entries.
CP16	SS	9	Comm/Flt Repair shop Ford labor rate questionable Bucket 9304. Labor rate shown is more than \$500.00. Verify labor rate entered (both dollars and cents must be entered).
CP17	SS	9	Comm/Flt Body Shop Ford labor rate questionable Bucket 9305. Labor rate shown is more than \$500.00. Verify labor rate entered (both dollars and cents must be entered).
CP18	SS	9	Comm/Flt W&P claims Ford labor rate questionable Bucket 9306. Labor rate shown is more than \$500.00.

#### Page 9 Audit Rules

Verify labor rate entered (both dollars and cents must be entered).

CP19	SS	9	Comm/Flt Internal Ford labor rate questionable Bucket 9307. Labor rate shown is Greater than \$500.00. Verfiy labor rate entered (both dollars and cents must be entered).								
CP20	SS	9	Comm/Flt W&P (Body) traffic count Bucket 9315 and no parts and no labor sales Buckets 9168 and 9294. Sales dollars are not shown to account for repair orders shown. MUST SHOW DOLLARS/R.O. COUNT OR IF NO MONEY REMOVE R.O. COUNT								
CP21	SS	9	Comm/Flt W&P (body) parts sales Bucket 9168 or labor sales Bucket 9294 and zero W&P traffic count Bucket 9315. W&P sales are shown without showing W&P repair order counts. Enter W&P repair order counts.								
CP22	W	9	Comm/Flt Combined parts and body shop sales per W&P claim RO Buckets 9168 plus 9294 divided by 9315 less than \$10 or greater than \$2,000. Verify RO count and sales dollar entries.								
CP23	SS	9	TOTAL COMM/FLT PARTS SALES TO SERVICE OUT OF BALANCE (WITHIN +/- \$10)								
			+ 9145 + 9151 + 9158								
			+ 9147 + 9154 + 9160								
			+ 9149 + 9156								
			COMPARED TO BUCKET 9162								
CP24	SS	9	TOTAL COMM/FLT PARTS SALES TO BODY SHOP OUT OF BALANCE (WITHIN +/- \$10)								
			+ 9164 + 9168 + 9172								
			+ 9166 + 9170								
			COMPARED TO BUCKET 9174								
CP25	SS	9	TOTAL COMM/FLT PARTS SALES OUT OF BALANCE (WITHIN +/- \$10)								
			+ 9162 + 9174								
			COMPARED TO BUCKET 9178								
CP26	SS	9	COMM/FLT PARTS GROSS ON SALES TO SERVICE OUT OF BALANCE (WITHIN +/- \$10)								
			+ 9146 + 9152 + 9157								
			+ 9148 + 9153 + 9159								
			+ 9150 + 9155 + 9161								
			COMPARED TO BUCKET 9163								
CP27	SS	9	COMM/FLT PARTS GROSS ON SALES TO BODY SHOP OUT OF BALANCE (WITHIN +/- \$10)								
			+ 9165 + 9169 + 9173								
			+ 9167 + 9171								
			COMPARED TO BUCKET 9175								
CP28	SS	9	TOTAL COMM/FLT PARTS GROSS OUT OF BALANCE (WITHIN +/- \$10)								
			+ 9163 + 9176								
			+ 9175 + 9177								
			COMPARED TO BUCKET 9179								
CP29	SS	9	TOTAL COMM/FLT PARTS SALES EXPENSE OUT OF BALANCE (WITHIN +/- \$10)								
			+ 9390 + 9394 + 9398 + 9391 + 9395 + 9399								
			+ 9391								
			+ 9393 + 9397 + 9401								
			COMPARED TO BUCKET 9402								
CD20	CC	0	COMMENT DADTS SELLING CROSS OUT OF BALANCE (AVITURE) ( 640)								
CP30	SS	9	COMM/FLT PARTS SELLING GROSS OUT OF BALANCE (WITHIN +/- \$10)								

W= WARNING CHECK TO MAKE SURE CORRECT, WILL NOT KEEP DEALER FROM SUBMITTING SS= SHOW STOPPER CANNOT SUBMIT WITHOUT CORRECTION

#### Page 9 Audit Rules

+ 9179 - 9402

COMPARED TO 9403

CP31 SS 9 TOTAL COMM/FLT SERVICE SALES OUT OF BALANCE (WITHIN +/- \$10)
+ 9232 + 9237 + 9242
+ 9234 + 9239 + 9244 + 9248

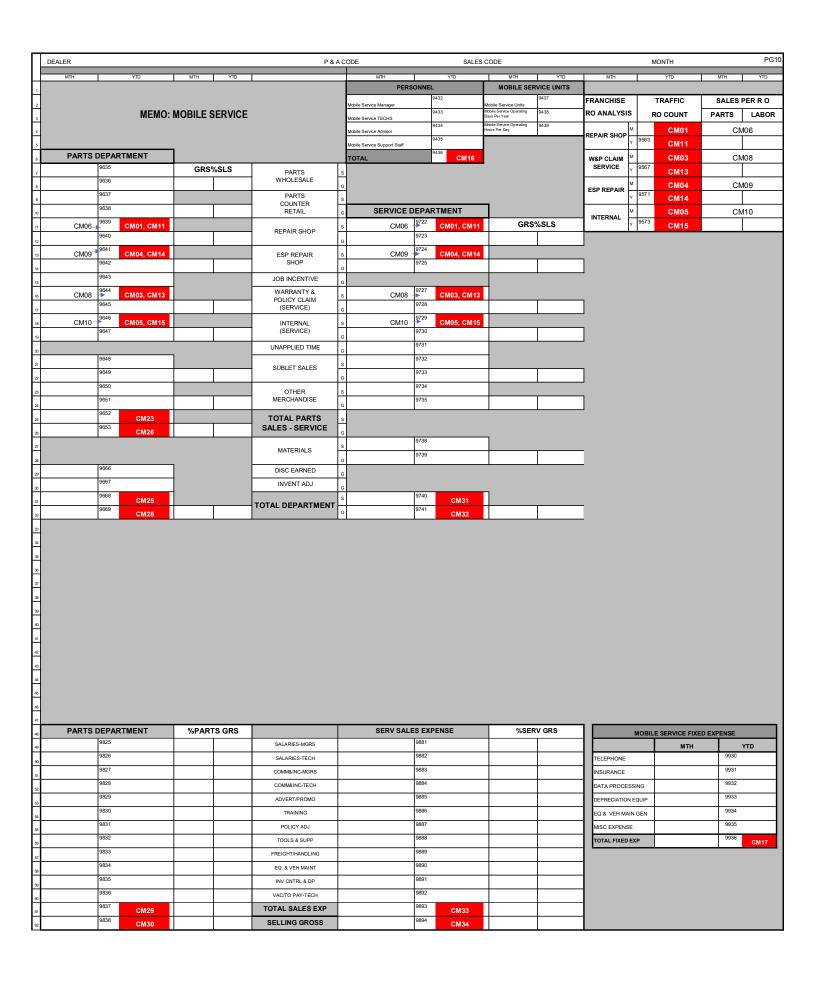
**COMPARED TO BUCKET 9250** 

CP32 SS 9 TOTAL COMM/FLT SERVICE GROSS OUT OF BALANCE (WITHIN +/- \$10)

+ 9233 + 9240 + 9243

## Page 10 Moblie Service

#### **NO CHANGES**



## Page 10 Audit Rules

CM01	SS	10	Moblie Service Repair Shop parts sales Bucket 9639 or labor sales Bucket 9722 and zero repair shop traffic count Bucket 9563. Repair shop sales are shown without showing repair shop repair order counts. MUST Enter repair shop RO counts.
CM03	SS	10	Moblie Service W&P (service) parts sales Bucket 9644 or labor sales Bucket 9727 and zero W&P traffic count Bucket 9567. W&P sales are shown without showing W&P repair order counts. MUST Enter W&P RO counts.
CM04	SS	10	Moblie Service Repair shop ESP sales Bucket 9641 or labor ESP sales Bucket 9724 and zero ESP traffic count Bucket 9571. ESP sales are shown without showing ESP repair order counts. MUST Enter ESP RO counts.
CM05	SS	10	Moblie Service Internal parts sales Buckets 9646 or labor sales Buckets 9729 and zero internal traffic count Bucket 9573. Internal sales are shown without showing internal repair order counts. MUST Enter internal RO counts.
CM06	W	10	Moblie Service Combined parts and service sales per Repair Shop RO. Buckets 9639 plus 9722 divided by 9563 less than \$15 or greater than \$1,500. Verify RO count and sales dollar entries.
CM08	W	10	Moblie Service Combined parts, and service sales per W&P claim (service) RO. Buckets 9644 plus 9727 divided 9567 less than \$25 or greater than \$2,000. Verify repair order count and sales dollar entries.
CM09	W	10	Moblie Service Combined ESP parts and service sales per ESP RO. Buckets 9641 plus 9724 divided by 9571 less than \$25 or greater than \$1,500. Verify repair order count and sales dollar entries.
CM10	W	10	Moblie Service Combined parts, service and body shop sales per Internal RO. Buckets 9646 plus 9729 divided by 9573 less than \$10 or greater than \$1,500. Verify repair order count and sales dollar entries.
CM11	SS	10	Moblie Service Repair shop traffic count Bucket 9563 and no parts and no labor sales Buckets 9639 OR 9722. Sales dollars are not shown to account for repair orders shown. MUST Verify sales dollar and repair order count entries.
CM13	SS	10	Moblie Service W&P (Service) traffic count Bucket 9567 and no parts and no labor sales Buckets 9644 OR 9727. Sales dollars are not shown to account for repair orders shown. MUST Verify sales dollar and repair order count entries.
CM14	SS	10	Moblie Service ESP traffic count Bucket 9571 and no parts and no labor sales Buckets 9641 OR 9724. Sales dollars are not shown to account for repair orders shown. MUST Verify sales dollar and repair order count entries.
CM15	SS	10	Moblie Service Internal traffic count Bucket 9573 and no parts and no labor sales Buckets 9646 OR 9729. Sales dollars are not shown to account for repair orders shown.  MUST Verify sales dollar and repair order count entries.
CM16	SS	10	Moblie Service Personnel Out of Balance +9432 +9434 +9433 +9435  Compared to Bucket 9436
CM23	SS	10	TOTAL MOBILE SERVICE PARTS SALES TO SERVICE OUT OF BALANCE + 9639 + 9646 + 9641 + 9648 + 9644 + 9650  COMPARED TO BUCKET 9652
CM25	SS	10	TOTAL MOBILE SERVICE PARTS SALES OUT OF BALANCE Bucket 9652 equals Bucket 9668 (WITHIN +/- \$10)

## Page 10 Audit Rules

						JC 10 Audi		
CM26	SS	10	MOBILE SERVI	CE PARTS (	GROSS ON	SALES TO S	SERVICE O	UT OF BALANCE (WITHIN +/- \$10)
				+ 9640	+ 9645	+ 9651		
				+ 9642	+ 9647			
				+ 9643	+ 9649			
								COMPARED TO BUCKET 9653
								COMITATED TO DOCKET COCC
CM28	SS	10	TOTAL MOBILE	SERVICE	PARTS GRO	OSS OUT OF	BALANCE	E (WITHIN +/- \$10)
OWIZO	00	10	1017 E MODILE	+ 9653	+ 9666	+ 9667	D/ 1.1102	Ψ ( ( ( ( ( ( ( ( ( ( ( ( ( ( ( ( ( ( (
				0000	0000			COMPARED TO BUCKET 9669
								COMINANCE TO BUCKET 9009
CM29	SS	10	TOTAL MORILE	SEDVICE I	DADTS SALE	ES ENDENIS		BALANCE (WITHIN +/- \$10)
CIVIZS	33	10	TOTAL MODILE				E OUT OF	BALANCE (WITTHN +/- \$10)
				+ 9825	+ 9829	+ 9834		
				+ 9826	+ 9830	+ 9836		
				+ 9827	+ 9831			
				+ 9828	+ 9832			
								COMPARED TO BUCKET 9837
								,
CM30	SS	10	MOBILE SERVIO			ROSS OUT C	)F BALANC	CE (WITHIN +/- \$10)
				+ 9669	- 9837			
								COMPARED TO 9838
01404	00	40	TOTAL MODULE	055) (105.4	250,405.04	. =0 0.1= 0		= (MITHEL / \$40)
CM31	SS	10	TOTAL MOBILE				F BALANC	E (WITHIN +/- \$10)
				+ 9722	+ 9727	+ 9732		
				+ 9724	+ 9729	+ 9734	+ 9738	
								COMPARED TO BUCKET 9740
01400	00	40	TOTAL MODULE	055) #05	055) #05 0		05.541.44	105 (14)(7)(14)
CM32	SS	10	TOTAL MOBILE				OF BALAN	ICE (WITHIN +/- \$10)
				+ 9723	+ 9730	+ 9733		
				+ 9725	+ 9731	+ 9735	+ 9739	
				+ 9728				
								COMPARED TO BUCKET 9741
CM33	SS	10	TOTAL MOBILE	SERVICE -	SERVICE S	ALES EXPE	NSE OUT	OF BALANCE (WITHIN +/- \$10)
				+ 9881	+ 9885	+ 9890		
				+ 9882	+ 9886	+ 9892		
				+ 9883	+ 9887			
				+ 9884	+ 9888			COMPARED TO BUCKET 9893
CM34	SS	10	SERVICE SELLI	ING GROSS	OUT OF B	ALANCE (WI	ITHIN +/- \$	10)
				+ 9741	- 9893	`		,
								COMPARED TO BUCKET 9894
CM17	SS	10	Moblie Service F	ixed Expens	ses Out of Ba	alance		
			+9930	+9932	+9934			
			+9931	+9933	+9935			
			T883 I	<b>⊤</b> ⊌⊌33	±9935			
							Compared	to Bucket 9936